

Security Target

Evaluation Assurance Level (EAL): EAL2+ Document Version: 1.3

Prepared for:



Pivot3, Inc. 221 W. Sixth Street Suite 750 Austin, TX 78701 United States of America

Phone: +1 855 236 6187 www.pivot3.com Prepared by:



Corsec Security, Inc. 13921 Park Center Road Suite 460 Herndon, VA 20171 United States of America

Phone: +1 703 267 6050 www.corsec.com

Table of Contents

1.1 Purpose .5 1.2 Security Target and TOE References .6 1.3 Product Overview .6 1.4 TOE Everview .8 1.4.1 Brief Description of the Components of the TOE .9 1.4.2 TOE Environment .10 1.4.3 Product Physical/Logical Features and Functionality not included in the TOE .10 1.5.1 Physical Scope .10 1.5.2 Logical Scope .10 1.5.3 Security Problem .14 3.1 Threats to Security .14 3.2 Organizational Security Policies .14 3.3 Assumptions .15 4.4 Security Objectives for the TOE .16 4.1 Security Objectives for the TOE .16 4.2 Security Objectives for the Operational Environment .16 4.2.1 IT Security Objectives .16 4.2 Security Objectives .17 5. Extended TOE Security Functional Components .18 5.1 Extended TOE Security Assurance Components .18 <t< th=""><th>1.</th><th>Introduction</th><th>5</th></t<>	1.	Introduction	5
1.2 Security Target and TOE References 6 1.3 Product Overview 6 1.4 TOE Overview 6 1.4.1 Brief Description of the Components of the TOE 9 1.4.2 TOE Environment 10 1.4.3 Product Physical/Logical Features and Functionality not included in the TOE 10 1.5 TOE Description 10		1.1 Purpose	5
1.4 TOE Overview		1.2 Security Target and TOE References	6
1.4.1 Brief Description of the Components of the TOE		1.3 Product Overview	6
1.4.2 TOE Environment. 10 1.4.3 Product Physical/Logical Features and Functionality not included in the TOE 10 1.5 TOE Description. 10 1.5.1 Physical Scope 11 2. Conformance Claims 13 3. Security Problem. 14 3.1 Threats to Security 14 3.2 Organizational Security Policies. 14 3.3 Assumptions. 15 4. Security Objectives for the TOE 16 4.1 Security Objectives for the TOE 16 4.2 Security Objectives for the TOE 16 4.2 Security Objectives for the TOE 16 4.2.1 IT Security Objectives. 17 5. Extended TOE Security Functional Components. 18 5.1.1 Class EXT_FHA: Extended High Availability. 18 5.2 Extended TOE Security Assurance Components. 19 6.3 Security Requirements. 20 6.1 Conventions 20 6.2 Class FMT: Security Management 23 6.2.3 Class FMT: Security Management 23 6.2.4 Class FMT: Security Management 24 6.2.5 Class FMT: Security Management 26 6.2.6 Class FMT: Resource Ullization		1.4 TOE Overview	8
1.4.2 TOE Environment. 10 1.4.3 Product Physical/Logical Features and Functionality not included in the TOE 10 1.5 TOE Description. 10 1.5.1 Physical Scope 11 2. Conformance Claims 13 3. Security Problem. 14 3.1 Threats to Security 14 3.2 Organizational Security Policies. 14 3.3 Assumptions. 15 4. Security Objectives for the TOE 16 4.1 Security Objectives for the TOE 16 4.2 Security Objectives for the TOE 16 4.2 Security Objectives for the TOE 16 4.2.1 IT Security Objectives. 17 5. Extended TOE Security Functional Components. 18 5.1.1 Class EXT_FHA: Extended High Availability. 18 5.2 Extended TOE Security Assurance Components. 19 6.3 Security Requirements. 20 6.1 Conventions 20 6.2 Class FMT: Security Management 23 6.2.3 Class FMT: Security Management 23 6.2.4 Class FMT: Security Management 24 6.2.5 Class FMT: Security Management 26 6.2.6 Class FMT: Resource Ullization		1.4.1 Brief Description of the Components of the TOE	9
1.5 TOE Description 10 1.5.1 Physical Scope 10 1.5.2 Logical Scope 11 2. Conformance Claims 13 3. Security Problem 14 3.1 Threats to Security 14 3.2 Organizational Security Policies 14 3.3 Assumptions 15 4.3 Security Objectives for the TOE 16 4.1 Security Objectives for the Operational Environment 16 4.2.1 IT Security Objectives 17 5. Extended Components 18 5.1.1 Class EXT_FHA: Extended High Availability 18 5.2 Extended TOE Security Assurance Components 19 6. Security Functional Requirements 20 6.1 Conventions 20 6.2 Security Assurance Components 21 6.2 Security Functional Requirements 20 6.2 Class FAU: Security Addit 21 6.2.2 Class FDU: Security Assurance Requirements 22 6.2.3 Class FNU: Security Management <td></td> <td></td> <td></td>			
1.5.1 Physical Scope 10 1.5.2 Logical Scope 11 2. Conformance Claims 13 3. Security Problem 14 3.1 Threats to Security 14 3.2 Organizational Security Policies 14 3.3 Assumptions 15 4. Security Objectives for the TOE 16 4.1 Security Objectives for the Operational Environment 16 4.2 Non-IT Security Objectives 16 4.2.2 Non-IT Security Objectives 17 5. Extended Components 18 5.1 Extended TOE Security Punctional Components 18 5.1 Extended TOE Security Assurance Components 19 6. Security Requirements 20 6.1 Conventions 20 6.1 Conventional Requirements 20 6.2. Class FAU: Security Audit 21 6.2.2 Class FAU: Security Audit 21 6.2.3 Class FMI: Resource Utilization <		1.4.3 Product Physical/Logical Features and Functionality not included in the TOE	10
1.5.2 Logical Scope		1.5 TOE Description	10
2. Conformance Claims 13 3. Security Problem 14 3.1 Threats to Security 14 3.2 Organizational Security Policies 14 3.3 Assumptions 15 4. Security Objectives for the TOE 16 4.1 Security Objectives for the TOE 16 4.2. Security Objectives for the Operational Environment 16 4.2.1 IT Security Objectives 16 4.2.2 Non-IT Security Objectives 16 4.2.2 Non-IT Security Objectives 17 5. Extended TOE Security Functional Components 18 5.1 Extended TOE Security Functional Components 18 5.1.1 Class EXT_FHA: Extended High Availability 18 5.2 Extended TOE Security Assurance Components 20 6.1 Conventions 20 6.1 Conventional Requirements 20 6.2.2 Class FAU: Security Audit 21 6.2.3 Class FMT: Security Audit 21 6.2.4 Class FMT: Security Anagement 23 <		1.5.1 Physical Scope	10
3. Security Problem		1.5.2 Logical Scope	11
3.1 Threats to Security 14 3.2 Organizational Security Policies 14 3.3 Assumptions 15 4. Security Objectives for the TOE 16 4.1 Security Objectives for the Operational Environment 16 4.2 Security Objectives for the Operational Environment 16 4.2.1 IT Security Objectives 16 4.2.2 Non-IT Security Objectives 16 4.2.2 Non-IT Security Objectives 16 5.1 Extended TOE Security Functional Components 18 5.1.1 Class EXT_FHA: Extended High Availability 18 5.2 Extended TOE Security Assurance Components 19 6. Security Requirements 20 6.1 Conventions 20 6.2 Security Functional Requirements 20 6.2.1 Class FAU: Security Audit 21 6.2.2 Class FIA: Identification and Authentication 23 6.2.4 Class FIA: Identification and Authentication 23 6.2.5 Class FRU: Security Management 23 6.2.6 Class FRU:	2.	Conformance Claims	13
3.2 Organizational Security Policies 14 3.3 Assumptions 15 4. Security Objectives for the TOE 16 4.1 Security Objectives for the Operational Environment 16 4.2 Security Objectives for the Operational Environment 16 4.2.1 IT Security Objectives 16 4.2.2 Non-IT Security Objectives 16 4.2.2 Non-IT Security Objectives 17 5. Extended Components 18 5.1 Extended TOE Security Functional Components 18 5.1.1 Class EXT_FHA: Extended High Availability 18 5.2 Extended TOE Security Assurance Components 19 6. Security Requirements 20 6.1 Conventions 20 6.2.1 Class FAU: Security Audit 21 6.2.2 Class FDP: User Data Protection 21 6.2.3 Class FMI: Security Management 23 6.2.4 Class FMI: Security Management 23 6.2.5 Class FRU: Resource Utilization 24 6.2.4 Class FRU: Resource Utilization	3.	Security Problem	14
3.3 Assumptions 15 4. Security Objectives for the TOE 16 4.1 Security Objectives for the Operational Environment 16 4.2 Security Objectives for the Operational Environment 16 4.2.1 IT Security Objectives 16 4.2.2 Non-IT Security Objectives 16 4.2.2 Non-IT Security Objectives 17 5. Extended Components 18 5.1 Extended TOE Security Functional Components 18 5.1.1 Class EXT_FHA: Extended High Availability 18 5.2 Extended TOE Security Assurance Components 19 6. Security Requirements 20 6.1 Conventions 20 6.2 Security Functional Requirements 20 6.2.1 Class FAU: Security Audit 21 6.2.2 Class FAU: Security Audit 21 6.2.3 Class FNI: Identification and Authentication 23 6.2.4 Class FNI: Resource Utilization 24 6.2.5 Class FRU: Resource Utilization 24 6.2.4 Class FRU: Resource Utilizat		3.1 Threats to Security	14
4. Security Objectives 16 4.1 Security Objectives for the Operational Environment. 16 4.2 Security Objectives for the Operational Environment. 16 4.2.1 IT Security Objectives. 16 4.2.2 Non-IT Security Objectives. 16 4.2.2 Non-IT Security Objectives. 17 5. Extended TOE Security Functional Components 18 5.1.1 Class EXT_FHA: Extended High Availability. 18 5.2 Extended TOE Security Assurance Components. 19 6. Security Requirements. 20 6.1 Conventional Requirements. 20 6.2.1 Class FAU: Security Audit 21 6.2.2 Class FAU: Security Audit 21 6.2.3 Class FAU: Security Management 23 6.2.4 Class FMU: Resource Utilization and Authentication. 23 6.2.5 Class FIV: Resource Utilization 24 6.2.6 Class FIV: Resource Utilization 24 6.2.6 Class FIV: Resource Utilization 25 6.3 Security Functionality 25 6.3 <td></td> <td>3.2 Organizational Security Policies</td> <td> 14</td>		3.2 Organizational Security Policies	14
4.1 Security Objectives for the TOE 16 4.2 Security Objectives for the Operational Environment. 16 4.2.1 IT Security Objectives. 16 4.2.2 Non-IT Security Objectives. 17 5. Extended Components 18 5.1 Extended TOE Security Functional Components 18 5.1.1 Class EXT_FHA: Extended High Availability. 18 5.2 Extended TOE Security Assurance Components. 19 6. Security Requirements. 20 6.1 Conventions 20 6.2 Security Functional Requirements. 20 6.2.1 Class FAU: Security Audit 21 6.2.2 Class FAU: Security Audit 21 6.2.3 Class FAU: Security Management 23 6.2.4 Class FNI: Security Management 23 6.2.5 Class FNI: Resource Utilization 24 6.2.6 Class FXT_FHA: Extended High Availability Functionality 25 6.3 Security Assurance Requirements 25 7.1 TOE Security Functionality 26 7.1.1 Security Au		3.3 Assumptions	15
4.2 Security Objectives for the Operational Environment 16 4.2.1 IT Security Objectives 16 4.2.2 Non-IT Security Objectives 17 5. Extended Components 18 5.1 Extended TOE Security Functional Components 18 5.1.1 Class EXT_FHA: Extended High Availability 18 5.2 Extended TOE Security Assurance Components 19 6. Security Requirements 20 6.1 Conventions 20 6.2 Security Functional Requirements 20 6.2.1 Class FAD: Security Audit 21 6.2.2 Class FDP: User Data Protection 21 6.2.3 Class FMT: Security Management 23 6.2.4 Class FNT: Protection of the TSF 24 6.2.6 Class FRU: Resource Utilization 24 6.2.7 Class EXT_FHA: Extended High Availability Functionality 25 6.3 Security Assurance Requirements 25 7.1 TOE Summary Specification 26 7.1 TOE Summary Specification 27 7.1.1 Security Audit <td>4.</td> <td>Security Objectives</td> <td> 16</td>	4.	Security Objectives	16
4.2.1 IT Security Objectives. 16 4.2.2 Non-IT Security Objectives. 17 5. Extended Components 18 5.1 Extended TOE Security Functional Components 18 5.1 Extended TOE Security Functional Components 18 5.1.1 Class EXT_FHA: Extended High Availability 18 5.2 Extended TOE Security Assurance Components 19 6. Security Requirements 20 6.1 Conventions 20 6.2.1 Class FAU: Security Audit 21 6.2.2 Class FAU: Security Audit 21 6.2.3 Class FIA: Identification and Authentication 23 6.2.4 Class FMT: Security Management 23 6.2.5 Class FNU: Resource Utilization 24 6.2.6 Class FRU: Resource Utilization 24 6.2.7 Class EXT_FHA: Extended High Availability Functionality 25 6.3 Security Assurance Requirements 25 7.1 TOE Summary Specification 26 7.1.1 Security Functionality 26 7.1.1 Security Audit <td></td> <td>4.1 Security Objectives for the TOE</td> <td> 16</td>		4.1 Security Objectives for the TOE	16
4.2.2 Non-IT Security Objectives. 17 5. Extended Components 18 5.1 Extended TOE Security Functional Components 18 5.1 Extended TOE Security Functional Components 18 5.1 Extended TOE Security Functional Components 18 5.2 Extended TOE Security Assurance Components 19 6. Security Requirements 20 6.1 Conventions 20 6.2 Security Functional Requirements 20 6.2 Security Functional Requirements 20 6.2.1 Class FAU: Security Audit 21 6.2.2 Class FDP: User Data Protection 21 6.2.3 Class FMT: Security Management 23 6.2.4 Class FMT: Security Management 23 6.2.5 Class FRU: Resource Utilization 24 6.2.7 Class ST_FHA: Extended High Availability Functionality 25 6.3 Security Assurance Requirements 25 7.1 TOE Summary Specification 26 7.1.1 Security Functionality 26 7.1.1 Security Functionali		4.2 Security Objectives for the Operational Environment	16
5. Extended Components 18 5.1 Extended TOE Security Functional Components 18 5.1.1 Class EXT_FHA: Extended High Availability 18 5.2 Extended TOE Security Assurance Components 19 6. Security Requirements 20 6.1 Conventions 20 6.2 Security Functional Requirements 20 6.2.1 Class FAU: Security Audit 21 6.2.2 Class FAU: Security Audit 21 6.2.3 Class FDP: User Data Protection 21 6.2.4 Class FIA: Identification and Authentication 23 6.2.5 Class FNT: Security Management 23 6.2.6 Class FNT: Security Management 23 6.2.7 Class FNI: Resource Utilization 24 6.2.6 Class FNI: Resource Utilization 24 6.3 Security Assurance Requirements 25 7. TOE Summary Specification 26 7.1.1 Security Audit 27 7.1.2 User Data Protection 27 7.1.3 Identification and Authentication 28		4.2.1 IT Security Objectives	16
5.1Extended TOE Security Functional Components185.1.1Class EXT_FHA: Extended High Availability185.2Extended TOE Security Assurance Components196.Security Requirements206.1Conventions206.2Security Functional Requirements206.2.1Class FAU: Security Audit216.2.2Class FDP: User Data Protection216.2.3Class FIA: Identification and Authentication236.2.4Class FMT: Security Management236.2.5Class FRT: Protection of the TSF246.2.6Class FRU: Resource Utilization246.2.7Class EXT_FHA: Extended High Availability Functionality256.3Security Assurance Requirements257TOE Summary Specification267.1.1Security Audit277.1.2User Data Protection277.1.3Identification and Authentication287.1.4Security Management28		4.2.2 Non-IT Security Objectives	17
5.1.1Class EXT_FHA: Extended High Availability.185.2Extended TOE Security Assurance Components.196.Security Requirements.206.1Conventions206.2Security Functional Requirements.206.2.1Class FAU: Security Audit.216.2.2Class FDP: User Data Protection216.2.3Class FIA: Identification and Authentication.236.2.4Class FMT: Security Management236.2.5Class FPT: Protection of the TSF246.2.6Class FRU: Resource Utilization246.2.7Class EXT_FHA: Extended High Availability Functionality.256.3Security Assurance Requirements257.TOE Summary Specification267.11Security Functionality.267.12User Data Protection277.13Identification and Authentication.287.14Security Management.28	5.	Extended Components	18
5.2Extended TOE Security Assurance Components196.Security Requirements206.1Conventions206.2Security Functional Requirements206.2.1Class FAU: Security Audit216.2.2Class FDP: User Data Protection216.2.3Class FIA: Identification and Authentication236.2.4Class FMT: Security Management236.2.5Class FPT: Protection of the TSF246.2.6Class FRU: Resource Utilization246.2.7Class EXT_FHA: Extended High Availability Functionality256.3Security Assurance Requirements257.TOE Summary Specification267.1.1Security Audit277.1.2User Data Protection277.1.3Identification and Authentication287.1.4Security Management28		5.1 Extended TOE Security Functional Components	18
6.Security Requirements.206.1Conventions206.2Security Functional Requirements.206.2.1Class FAU: Security Audit.216.2.2Class FDP: User Data Protection216.2.3Class FIA: Identification and Authentication.236.2.4Class FMT: Security Management236.2.5Class FPT: Protection of the TSF246.2.6Class FRU: Resource Utilization246.2.7Class EXT_FHA: Extended High Availability Functionality.256.3Security Assurance Requirements257.TOE Summary Specification267.1TOE Security Functionality.267.1.1Security Audit.277.1.2User Data Protection277.1.3Identification and Authentication.287.1.4Security Management.28		5.1.1 Class EXT_FHA: Extended High Availability	18
6.1Conventions206.2Security Functional Requirements206.2.1Class FAU: Security Audit216.2.2Class FDP: User Data Protection216.2.3Class FIA: Identification and Authentication236.2.4Class FMT: Security Management236.2.5Class FPT: Protection of the TSF246.2.6Class FRU: Resource Utilization246.2.7Class EXT_FHA: Extended High Availability Functionality256.3Security Assurance Requirements257.TOE Summary Specification267.1.1Security Audit277.1.2User Data Protection277.1.3Identification and Authentication287.1.4Security Management28		5.2 Extended TOE Security Assurance Components	19
6.2Security Functional Requirements206.2.1Class FAU: Security Audit216.2.2Class FDP: User Data Protection216.2.3Class FIA: Identification and Authentication236.2.4Class FMT: Security Management236.2.5Class FPT: Protection of the TSF246.2.6Class FRU: Resource Utilization246.2.7Class EXT_FHA: Extended High Availability Functionality256.3Security Assurance Requirements257.TOE Summary Specification267.1Security Functionality267.1.1Security Audit277.1.2User Data Protection277.1.3Identification and Authentication287.1.4Security Management28	6.	Security Requirements	20
6.2.1Class FAU: Security Audit216.2.2Class FDP: User Data Protection216.2.3Class FIA: Identification and Authentication236.2.4Class FMT: Security Management236.2.5Class FPT: Protection of the TSF246.2.6Class FRU: Resource Utilization246.2.7Class EXT_FHA: Extended High Availability Functionality256.3Security Assurance Requirements257.TOE Summary Specification267.1Security Functionality267.1.1Security Audit277.1.2User Data Protection277.1.3Identification and Authentication287.1.4Security Management28		6.1 Conventions	20
6.2.2Class FDP: User Data Protection216.2.3Class FIA: Identification and Authentication236.2.4Class FMT: Security Management236.2.5Class FPT: Protection of the TSF246.2.6Class FRU: Resource Utilization246.2.7Class EXT_FHA: Extended High Availability Functionality256.3Security Assurance Requirements257.TOE Summary Specification267.1TOE Security Functionality267.1.1Security Audit277.1.2User Data Protection277.1.3Identification and Authentication287.1.4Security Management28		6.2 Security Functional Requirements	20
6.2.3Class FIA: Identification and Authentication.236.2.4Class FMT: Security Management236.2.5Class FPT: Protection of the TSF246.2.6Class FRU: Resource Utilization246.2.7Class EXT_FHA: Extended High Availability Functionality.256.3Security Assurance Requirements257.TOE Summary Specification267.1TOE Security Functionality267.1.1Security Audit.277.1.2User Data Protection277.1.3Identification and Authentication287.1.4Security Management.28		6.2.1 Class FAU: Security Audit	21
6.2.4Class FMT: Security Management236.2.5Class FPT: Protection of the TSF246.2.6Class FRU: Resource Utilization246.2.7Class EXT_FHA: Extended High Availability Functionality256.3Security Assurance Requirements257.TOE Summary Specification267.1TOE Security Functionality267.1.1Security Audit277.1.2User Data Protection277.1.3Identification and Authentication287.1.4Security Management28		6.2.2 Class FDP: User Data Protection	21
6.2.5Class FPT: Protection of the TSF246.2.6Class FRU: Resource Utilization246.2.7Class EXT_FHA: Extended High Availability Functionality256.3Security Assurance Requirements257.TOE Summary Specification267.1TOE Security Functionality267.1.1Security Audit277.1.2User Data Protection277.1.3Identification and Authentication287.1.4Security Management28		6.2.3 Class FIA: Identification and Authentication	23
6.2.6Class FRU: Resource Utilization246.2.7Class EXT_FHA: Extended High Availability Functionality256.3Security Assurance Requirements257.TOE Summary Specification267.1TOE Security Functionality267.1.1Security Audit277.1.2User Data Protection277.1.3Identification and Authentication287.1.4Security Management28		6.2.4 Class FMT: Security Management	23
6.2.7 Class EXT_FHA: Extended High Availability Functionality.256.3 Security Assurance Requirements257. TOE Summary Specification267.1 TOE Security Functionality267.1 Security Audit.277.1.2 User Data Protection277.1.3 Identification and Authentication287.1.4 Security Management.28		6.2.5 Class FPT: Protection of the TSF	24
6.3Security Assurance Requirements257.TOE Summary Specification267.1TOE Security Functionality267.1.1Security Audit277.1.2User Data Protection277.1.3Identification and Authentication287.1.4Security Management28		6.2.6 Class FRU: Resource Utilization	24
7. TOE Summary Specification267.1 TOE Security Functionality267.1.1 Security Audit277.1.2 User Data Protection277.1.3 Identification and Authentication287.1.4 Security Management28		6.2.7 Class EXT_FHA: Extended High Availability Functionality	25
7.1TOE Security Functionality267.1.1Security Audit.277.1.2User Data Protection277.1.3Identification and Authentication287.1.4Security Management28		6.3 Security Assurance Requirements	25
7.1.1Security Audit	7.	TOE Summary Specification	
7.1.1Security Audit		7.1 TOE Security Functionality	26
7.1.2User Data Protection277.1.3Identification and Authentication287.1.4Security Management28			
7.1.3 Identification and Authentication			
7.1.4 Security Management			
, .			
7.1.5 Protection of the TSF		7.1.5 Protection of the TSF	

Pivot3 vSTAC OS v7.5

©2017 Pivot3, Inc.

		7.1.6	Resource Utilization	29
		7.1.7	Extended High Availability Functionality	29
8.	Rat		~ , , , , , , , , , , , , , , , , , , ,	
	8.1	Conf	ormance Claims Rationale	30
	8.2	Secu	rity Objectives Rationale	30
		8.2.1	Security Objectives Rationale Relating to Threats	30
		8.2.2	Security Objectives Rationale Relating to Policies	32
		8.2.3	Security Objectives Rationale Relating to Assumptions	32
	8.3	Ratio	onale for Extended Security Functional Requirements	33
	8.4	Ratio	onale for Extended TOE Security Assurance Requirements	34
	8.5	Secu	rity Requirements Rationale	
		8.5.1	Rationale for Security Functional Requirements of the TOE Objectives	34
		8.5.2	Security Assurance Requirements Rationale	36
		8.5.3	Dependency Rationale	36
9.	Acr	ronyms		38

List of Figures

Figure 1 – Pivot3 Hyperconvergence Architecture	7
Figure 2 – Deployment Configuration of the TOE	9
Figure 3 – EXT_FHA family decomposition	18

List of Tables

Table 1 – ST and TOE References	6
Table 2 – CC and PP Conformance	
Table 3 – Threats	
Table 4 – Organizational Security Policies	
Table 4 – Assumptions	15
Table 5 – Security Objectives for the TOE	
Table 6 – IT Security Objectives	
Table 7 – Non-IT Security Objectives	
Table 8 – Extended TOE Security Functional Requirements	
Table 9 – TOE Security Functional Requirements	
Table 10 – Assurance Requirements	
Table 11 – Mapping of TOE Security Functionality to Security Functional Requirements	
Table 12 – Quick Diagnostic Log Contents	
Table 13 – Threats: Objectives Mapping	
Table 14 – Policies: Objectives Mapping	
Pivot3 vSTAC OS v7.5	

©2017 Pivot3, Inc.

	2
Table 15 – Objectives: SFRs Mapping	ļ
Table 16 – Functional Requirements Dependencies	5
Table 17 – Acronyms	3

1. Introduction

This section identifies the Security Target (ST), Target of Evaluation (TOE), and the ST organization. The Target of Evaluation (TOE) is the Pivot3 vSTAC OS v7.5 and will hereafter be referred to as the TOE. The TOE is designed to combine virtualization capabilities with a global storage pool to create a complete virtual infrastructure. Customers can use the virtual infrastructure to host and store a variety of Virtual Machines (VMs) that can offer applications and services to suit customer needs.

The TOE runs on a heavily customized, Linux-based virtual machine that maintains direct access to storage in order to provide these capabilities. Managed through a vCenter Plugin, vSTAC leverages vCenter Single Sign-On (SSO) for user management and authentication. Available storage in the environment is pooled globally, and the global storage pool is only accessible to other virtual machines running on Pivot3 nodes. To provide fault tolerance exceeding the reliability metrics provided by traditional RAID¹ designs, vSTAC uses a fault tolerance technique called Scalar Erasure Coding (SEC). This allows vSTAC to simultaneously lose up to three disks or one entire node plus one disk across the global storage pool with no loss of data.

1.1 Purpose

This ST is divided into nine sections, as follows:

- Introduction (Section 1) Provides a brief summary of the ST contents and describes the organization of other sections within this document. It also provides an overview of the TOE security functionality and describes the physical and logical scope for the TOE, as well as the ST and TOE references.
- Conformance Claims (Section 2) Provides the identification of any Common Criteria (CC), Protection
 Profile, and Evaluation Assurance Level (EAL) package claims. It also identifies whether the ST contains
 extended security requirements.
- Security Problem (Section 3) Describes the threats, organizational security policies, and assumptions that pertain to the TOE and its environment.
- Security Objectives (Section 4) Identifies the security objectives that are satisfied by the TOE and its environment.
- Extended Components (Section 5) Identifies new components (extended Security Functional Requirements (SFRs) and extended Security Assurance Requirements (SARs)) that are not included in CC Part 2 or CC Part 3.
- Security Requirements (Section 6) Presents the SFRs and SARs met by the TOE.
- TOE Security Specification (Section 7) Describes the security functions provided by the TOE that satisfy the security functional requirements and objectives.
- Rationale (Section 8) Presents the rationale for the security objectives, requirements, and SFR dependencies as to their consistency, completeness, and suitability.
- Acronyms and Terms (Section 9) Defines the acronyms and terminology used within this ST.

©2017 Pivot3, Inc.

¹ RAID – Redundant Array of Independent Disks Pivot3 vSTAC OS v7.5

1.2 Security Target and TOE References

Table 1 below shows the ST and TOE references.

ST Title	Pivot3, Inc. vSTAC OS v7.5 Security Target
ST Version	Version 1.3
ST Author	Corsec Security, Inc.
ST Publication Date	April 19, 2017
TOE Reference	Pivot3 vSTAC OS pvt00.7.5.0.073E Pivot3 vCenter Plugin 7.5.0.1727 Pivot3 USB Key identified by unique serial number

Table 1 – ST and TOE References

1.3 Product Overview

Pivot3 is a provider of Dynamic Hyperconverged Infrastructure (DHCI) solutions which combine VMware vSphere virtualization technology with a linear-scaling all-flash or hybrid-flash and traditional spinning disk storage array. The system is composed of COTS² enterprise hardware. The hardware is operated from a virtual machine running a heavily customized, Linux-based controller called vSTAC OS³. vSTAC maintains direct access to the underlying storage, bypassing the virtualization layer, and provides a storage cluster available to virtual machines running on any Pivot3 system (node) within a cluster. Each node contains a VMware ESXi hypervisor on which the VMs execute. vSTAC to present storage to the hypervisor as an iSCSI⁴ target, simplifying the administration of connecting storage to VMs and eliminating the need to use complicated LUN⁵ masking to access storage.

In a Pivot3 system, resources can be modularized by placing them into logical units called Virtual Performance Groups (vPGs). vPGs allow specific combinations of resources to be logically grouped to provide different tiers of service. This allows vSTAC to meet the needs of each virtualized application while maintaining overall business goals of performance and availability.

Hyperconvergence is an emerging technology that refers to complete systems that provide both compute resources for running a VM infrastructure and shared storage for use by VMs. Hyperconverged solutions run entirely on x86 servers with commodity internal solid-state and hard-disk drives for storage. Customers deploy the system as appliances that scale in a linear fashion; each node added to a vPG contributes a fixed amount of computational power and storage capacity. Hyperconvergence relies on software defined storage as an underlying technology, which allows the storage within individual servers to be shared across every node in a vPG. Figure 1 below shows Pivot3's hyperconvergence architecture.

⁴ iSCSI – Internet Small Computer Systems Interface

©2017 Pivot3, Inc.

² COTS – Commercial Off-The-Shelf's

³ OS – Operating System

⁵ LUN – Logical Unit

Pivot3 vSTAC OS v7.5

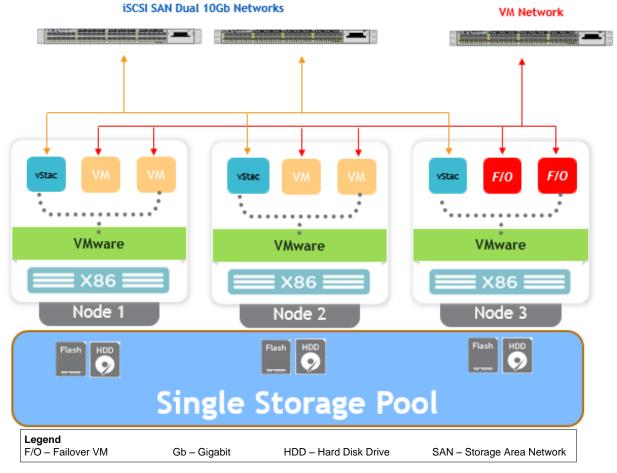


Figure 1 – Pivot3 Hyperconvergence Architecture

Pivot3 differentiates vSTAC from competitor's products by pooling together all compute, RAM⁶, cache, performance, and storage resources into one shared infrastructure. The shared storage is distributed across the entire vPG and each VM is able to utilize the performance and capacity of the entire infrastructure. VMs never have to move data just because a VM was moved on the hypervisor. By leveraging the resources of the entire vPG, performance improves for the entire infrastructure, rather than just where the fastest disks or processors reside. This increases the value of vSTAC's scalability by allowing customers to add just the resources they need and maximize the resulting performance improvements.

vSTAC leverages SEC, which uses advanced mathematical formulas to distribute data across all drives and nodes within the storage system, to protect the vPG from data loss. SEC allows the vPG to recover from catastrophic hardware failures exceeding the limitations of traditional RAID techniques. Depending on the configured level of data resiliency, up to three disks or one node plus one disk can fail simultaneously without the vPG experiencing any loss of data.

⁶ RAM – Random Access Memory

The system uses a dual 10 Gb iSCSI SAN as the backbone for node and VM communications in the vPG. Network equipment is redundant, providing multiple I/O paths, and scales with the size of the vPG. Since redundant equipment operates in "Active/Active" mode⁷, maximum bandwidth is provided for each VM's communications. Network communications are handled peer-to-peer across nodes, which means there is no "master node" to bottleneck traffic.

vSTAC is managed through the vCenter Plugin. Administrators can perform tasks such as creating and managing vPGs, provisioning and managing storage, setting permissions, defining QoS⁸ metrics, updating the vSTAC OS, and configuring network settings from within vSphere Web Client. Additionally, the vCenter Plugin provides a dashboard that allows administrators to monitor performance, health, capacity, events, and tasks. vSTAC leverages vCenter to provide authentication, auditing, and some user management capabilities.

1.4 TOE Overview

The TOE Overview summarizes the usage and major security features of the TOE. The TOE Overview provides a context for the TOE evaluation by identifying the TOE type and describing the TOE.

The TOE includes vSTAC OS, which is a software and hardware TOE based on a heavily-modified version of Linux. vSTAC OS runs within a VM on the ESXi hypervisor in the TOE environment. The TOE boundary also includes the vCenter Plugin, which runs on the vCenter Server, as well as a specialized USB key which provides the virtual data store for vSTAC OS. The TOE includes the storage, performance, and VM management capabilities mentioned above. The TOE also controls access to storage through iSCSI attributes and permissions. The data resiliency provided by SEC and other high availability features are contained within the TOE boundary. The TOE is able to perform user authentication on results passed to it from vCenter, although vCenter's Single Sign-on (SSO) capabilities are not included within the TOE boundary. The TOE also synchronizes with the system time of the ESXi host to provide reliable time stamps for audit records that it generates.

In the evaluated configuration, the TOE includes four instances of vSTAC OS. Figure 2 shows the details of the deployment configuration of the TOE:

⁸ QoS – Quality of Service Pivot3 vSTAC OS v7.5

⁷ Active/Active is a high availability mode where all nodes act as backup nodes and actively process I/O requests during normal operation.

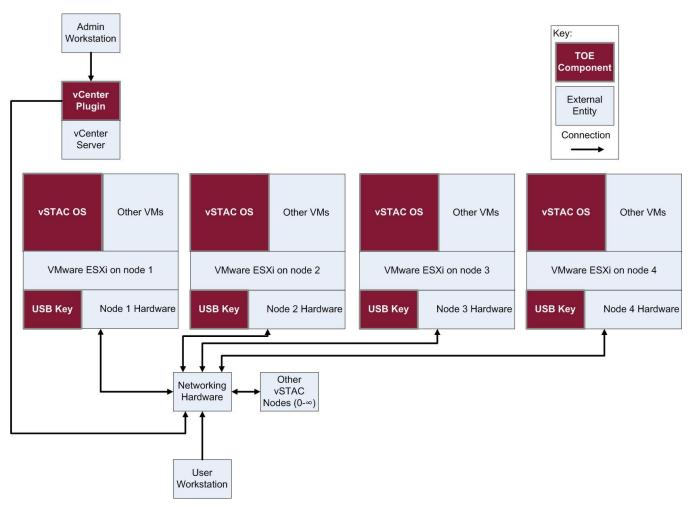


Figure 2 – Deployment Configuration of the TOE

A description of the hardware shown in the above diagram can be found in Section 1.4.2 below.

1.4.1 Brief Description of the Components of the TOE

The TOE consists primarily of three components:

- **vSTAC OS** This is the core component of the TOE, providing all major storage management functionality for the system. This also includes the underlying operating system, which provides basic functionality such as system time, networking, and basic storage.
- vCenter Plugin This is a Java based service and graphical user interface plugin for the vSphere Web Client that provides the management interface for the TOE.
- **Pivot3 USB Key** This is a hardware USB key that provides the ESXi datastore for the vSTAC OS VM files. This allows the VM to be stored outside of the vPG storage, maximizing the space available to users.

1.4.2 TOE Environment

The TOE makes use of the VMware ESXi v6.0.0 hypervisor to provide virtualization functionality to run VMs. The ESXi hypervisor is installed on Dell PowerEdge FX2 hardware. The TOE also uses VMware vCenter v6.0.0 to provide several management functions, including creating and deleting users, reviewing the audit log, and evaluating credentials passed to the system during authentication. It uses the vSphere API (provided through the vSphere Web Services SDK) to allow management interactions with the vCenter server. TOE administrator accounts are local to the vCenter server. The vCenter Plugin user interface also leverages Adobe Flex SDK 4.6.

All the compute, RAM, storage, and networking hardware resources are outside the boundary of the TOE and therefore a part of the TOE environment. The TOE manages these entities via software mechanisms such as access control metadata on iSCSI volumes.

The TOE is capable of scaling linearly with other instances of the TOE (other vSTAC nodes), but additional nodes are a part of the TOE environment. Three additional nodes are included in the evaluated configuration.

The networking hardware required to run the TOE includes two redundant Enterprise-class 10Gb Ethernet switch configured with isolated networks as follows:

- 1. General purpose VM network
- 2. Storage network accessible to vSTAC and vCenter
- 3. Management network accessible to vSTAC, vCenter, and ESXi

In the evaluated configuration, guest OS consuming the TOE storage also utilize the hardware of the Pivot3 nodes and thus are installed on the VMware datastore provided by the TOE.

1.4.3 Product Physical/Logical Features and Functionality not included in the TOE

No features are excluded from the evaluated configuration of the TOE.

1.5 TOE Description

This section primarily addresses the physical and logical components of the TOE that are included in the evaluation.

1.5.1 Physical Scope

The software and hardware TOE is a VM which runs on the Dell PowerEdge FX2 server platform in a four-node configuration, as well as a management plugin for vCenter and a proprietary USB key. The TOE components are the same as those specified in Section 1.4.1, and consist of the vCenter Plugin, and the vSTAC OS (including a Linux-based kernel) running inside a VM. The TOE boundary specifically does not contain any of the third-party software that the TOE relies upon in its environment as described in Section 1.4.2.

1.5.1.1 TOE Software/Hardware

The TOE is a software and hardware TOE, which includes:

- vSTAC OS v7.5
- vCenter Plugin v7.5
- Pivot3 USB Key

1.5.1.2 Guidance Documentation

The following guides are required reading and part of the TOE:

• Pivot3 vCenter Plugin: A vSTAC OS Administration Tool, Document Version 1.0 November 1, 2016

1.5.2 Logical Scope

The logical boundary of the TOE will be broken down into the following security functions which are further described in section 7 of this ST.

- Security Audit
- User Data Protection
- Identification and Authentication
- Security Management
- Protection of the TSF
- Resource Utilization
- Extended High Availability Functionality

1.5.2.1 Security Audit

The TOE provides the capability to generate audit records for startup and shutdown of the TOE, as well as configuration changes. Since the TOE operates in a distributed configuration, startup and shutdown of each individual node is recorded in the audit records for each node. The TOE also generates audit records to detect hardware failures of nodes and disks.

1.5.2.2 User Data Protection

The TOE provides access controls that limit the ability to access VM storage to authorized ESXi hosts. If a simultaneous failure of up to three drives or one node plus one drive occurs the TOE detects the failure and rebuilds the data. This is done by leveraging SEC techniques. Once a storage pool is deallocated from the list of provisioned storage, all contents of the storage pool are overwritten with zeroes.

1.5.2.3 Identification and Authentication

The TOE verifies that administrators have been identified before granting them access to any TOE management functionality.

1.5.2.4 Security Management

Administrators manage the TOE via the vCenter Plugin. This is the only management interface provided to administrators. Through this interface, administrators can configure the various access controls and configuration settings provided. There is also a dashboard that can be used to get at-a-glance information about the current status of the TOE.

1.5.2.5 Protection of the TSF

The TOE implements SEC to ensure the continued secure operation of its storage array if a simultaneous failure of up to three disks or one node plus one disk occurs. Data consistency is guaranteed when the data is replicated between parts of the TOE.

The TOE provides reliable time stamps for its own use.

1.5.2.6 Resource Utilization

The TOE ensures that simultaneous failure of up to three disks or one node plus one disk does not result in loss of user data. Storage will continue to operate with no interruption of service in the event of such failures.

1.5.2.7 Extended High Availability Functionality

The TOE performs self-tests to determine when disk or node failures occur and also checks to ensure data remains in an unmodified state. SEC techniques allow the TOE to monitor data and rebuild data when data loss occurs.

2. Conformance Claims

This section and Table 2 provide the identification for any CC, PP, and EAL package conformance claims. Rationale is provided for any extensions or augmentations to the conformance claims. Rationale for CC and PP conformance claims can be found in Section 8.1.

Table 2 – CC and PP Conformance

Common Criteria (CC) Identification and Conformance	Common Criteria for Information Technology Security Evaluation, Version 3.1, Release 4, September 2012; CC Part 2 extended; CC Part 3 conformant; PP claim (none); Parts 2 and 3 Interpretations of the CEM as of April 19, 2017 were reviewed, and no interpretations apply to the claims made in this ST.
PP Identification	None
Evaluation Assurance Level	EAL2+ augmented with Flaw Reporting Procedures (ALC_FLR.2)

3. Security Problem

This section describes the security aspects of the environment in which the TOE will be used and the manner in which the TOE is expected to be employed. It provides the statement of the TOE security environment, which identifies and explains all:

- Known and presumed threats countered by either the TOE or by the security environment
- Organizational security policies with which the TOE must comply
- Assumptions about the secure usage of the TOE, including physical, personnel, and connectivity aspects

3.1 Threats to Security

This section identifies the threats to the IT assets against which protection is required by the TOE or by the security environment. The threat agents are divided into two categories:

- Attackers who are not TOE users: They have public knowledge of how the TOE operates and are assumed to possess a low skill level, limited resources to alter TOE configuration settings or parameters and no physical access to the TOE.
- TOE users: They have extensive knowledge of how the TOE operates and are assumed to possess a high skill level, moderate resources to alter TOE configuration settings or parameters and physical access to the TOE. (TOE users are, however, assumed not to be willfully hostile to the TOE.)

Both are assumed to have a low level of motivation. The IT assets requiring protection are the TSF⁹ and user data stored on the TOE and transmitted to hosts on the protected network. Both the confidentiality and integrity of the data must be protected. Removal, diminution and mitigation of the threats are through the objectives identified in Section 4 below. Table 3 below lists the applicable threats.

Table 3 – Threats	
-------------------	--

Name	Description
T.DATA_CORRUPTION	Data could become corrupted or TOE security compromised due to hardware failure.
T.UNAUTH	An unprivileged user may gain access to TSF data on the TOE, even though the user is not authorized in accordance with the TOE security policy.
T.UNINTENDED_ACCESS	An attacker and/or user of the TOE functionality could access VM storage they are not authorized to access.

3.2 Organizational Security Policies

An Organizational Security Policy (OSP) is a set of security rules, procedures, or guidelines imposed by an organization on the operational environment of the TOE. Table 4 below lists the OSPs imposed upon the TOE or its operational environment.

```
<sup>9</sup> TSF – TOE Security Functionality
Pivot3 vSTAC OS v7.5
```

Table 4 – Organizational Security Policies

Name	Description
	Organizations deploying the TOE must ensure that a defense-in-depth strategy is used to further control user access to TOE resources by applying the appropriate management and user access control policies for the TOE environment.

3.3 Assumptions

This section describes the security aspects of the intended environment for the evaluated TOE. The operational environment must be managed in accordance with assurance requirement documentation for delivery, operation, and user guidance. Table 5 lists the specific conditions that are required to ensure the security of the TOE and are assumed to exist in an environment where this TOE is employed.

Name	Description
A.ADMIN_AUTH	The TOE environment provides a secure repository of users that are authorized to manage the TOE.
A.ADMIN_PROTECT	The TOE environment provides the workstation used to manage the TOE that is free of malicious software.
A.LOCATE	The physical environment must be suitable for supporting a computing device in a secure setting.
A.MANAGE	There are one or more competent individuals assigned to manage the TOE and the security of the information it contains.
A.NETWORK	The TOE environment provides the network infrastructure required for its operation that is appropriately secured and protected from interference or tampering.
A.NOEVIL	The administrators who manage the TOE are non-hostile, appropriately trained, and follow all guidance.
A.PLATFORM	The TOE environment provides the hardware and hypervisor necessary for the operation of the TOE.
A.PROTECT	The TOE software will be protected from unauthorized modification.

Table 5 – Assumptions

4. Security Objectives

Security objectives are concise, abstract statements of the intended solution to the problem defined by the security problem definition (see Section 3). The set of security objectives for a TOE form a high-level solution to the security problem. This high-level solution is divided into two part-wise solutions: the security objectives for the TOE, and the security objectives for the TOE's operational environment. This section identifies the security objectives for the TOE and its supporting environment.

4.1 Security Objectives for the TOE

The specific security objectives for the TOE are listed in Table 6 below.

Name	Description
O.ACCESS	The TOE must implement rules to govern access to stored user data.
O.ADMIN	The TOE must include a set of functions that allow efficient management of its functions, security attributes, and TSF data, ensuring that only authorized TOE administrators (in defined roles) may exercise such control.
O.AUDIT	The TOE must record security relevant events and (if applicable) associate each event with the identity of the administrator that caused the event.
O.IDENTIFICATION	The TOE must be able to identify administrators using the authentication mechanisms in the TOE environment prior to allowing any access to TOE administrative functions and TSF data. An administrator's username must be associated with every management action.
O.TSF_PROTECT	The TOE must protect its functions and TSF data to ensure its security policies are enforced and capabilities are intact when drive or node failures occur. It also must provide for the ability to check that its nodes are operating correctly.
O.USER_DATA_PROTECT	The TOE must ensure the integrity of stored user data by monitoring for errors and automatically correcting them, as well as ensuring that users are not capable of accessing data that previously resided within a particular storage volume once the volume is removed from a storage array.

Table 6 – Security Objectives for the TOE

4.2 Security Objectives for the Operational Environment

This section describes the environmental objectives.

4.2.1 IT Security Objectives

Table 7 below lists the IT security objectives that are to be satisfied by the environment.

Table 7 – IT Security Objectives

Name	Description		
OE.ACCESS	The TOE environment must implement access control mechanisms to protect the confidentiality of TOE user data accessed by users.		
OE.ADMIN_PROTECT	The administrator workstation must be protected from any external interference or tampering.		
OE.AUTH	The TOE environment must provide a secure repository of user accounts used to manage the TOE.		
OE.NETWORK	The TOE environment must be implemented such that the TOE is appropriately secured and protected from interference or tampering.		
OE.PROTECT	The TOE environment must protect itself and the TOE from external interference or tampering.		
OE.PLATFORM	The TOE hardware and hypervisor must support all required TOE functions.		

4.2.2 Non-IT Security Objectives

Table 8 below lists the non-IT environment security objectives that are to be satisfied without imposing technical requirements on the TOE. That is, they will not require the implementation of functions in the TOE hardware and/or software. Thus, they will be satisfied largely through application of procedural or administrative measures.

Name	Description
OE.MANAGE	Sites deploying the TOE will provide competent, non-hostile TOE administrators who are appropriately trained and follow all administrator guidance. TOE administrators will ensure the system is used securely.
OE.PHYSICAL	The TOE and the environment upon which it relies is located within a controlled access facility.

Table 8 – Non-IT Security Objectives

5. Extended Components

This section defines the extended SFRs and extended SARs met by the TOE. These requirements are presented following the conventions identified in Section 6.1.

5.1 Extended TOE Security Functional Components

This section specifies the extended SFRs for the TOE. The extended SFRs are organized by class. Table 9 identifies all extended SFRs implemented by the TOE.

Table 9 – Extended TOE Security Functional Requirements

Name	Description
EXT_FHA_TST.1	Node Testing

5.1.1 Class EXT_FHA: Extended High Availability

Extended High Availability ensures that the TOE provides high availability capabilities to minimize the downtime experienced in the event of an error. The EXT_FHA: Extended High Availability function class was modeled after the CC FPT: Protection of the TSF class. The extended family FHA_TST: Node Testing was modeled after the CC family FPT_TST: TSF self-test.

5.1.1.1 Node Testing (EXT_FHA_TST)

Family Behavior

This family defines the requirements for high availability tests that should be available to assist in determining if there's been an error that hampers the proper functioning of the TOE.

Component Leveling

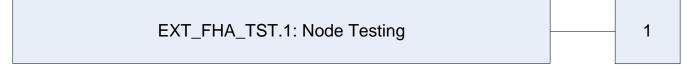


Figure 3 – EXT_FHA family decomposition

EXT_FHA_TST: Node Testing provides the capability for the TOE to perform tests to ensure its proper function.

Management: EXT_FHA_TST.1

The following actions could be considered for the management functions in FMT:

• Management of the high availability settings for the TOE.

©2017 Pivot3, Inc.

Audit: EXT_FHA_TST.1

The following actions should be auditable if FAU_GEN Security audit data generation is included in the PP/ST:

• Basic: Execution of the tests and the results of the tests.

EXT_FHA_TST.1	Node Testing
Hierarchical to:	No other components
EXT_FHA_TST.1.1	

The TSF shall run a suite of self tests [selection: during initial start-up, periodically during normal operation,
at the request of the authorized user, at the conditions [assignment: conditions under which self test
should occur]] to demonstrate the correct operation of [assignment: functionality covered by self tests].Dependencies:No dependencies

5.2 Extended TOE Security Assurance Components

There are no extended TOE security assurance components defined for this evaluation.

6. Security Requirements

This section defines the SFRs and SARs met by the TOE. These requirements are presented following the conventions identified in Section 6.1.

6.1 Conventions

There are several font variations used within this ST. Selected presentation choices are discussed here to aid the Security Target reader.

The CC allows for assignment, refinement, selection and iteration operations to be performed on security functional requirements. All of these operations are used within this ST. These operations are performed as described in Part 2 of the CC, and are shown as follows:

- Completed assignment statements are identified using [italicized text within brackets].
- Completed selection statements are identified using [underlined text within brackets].
- Refinements are identified using **bold text**. Any text removed is stricken (Example: TSF Data) and should be considered as a refinement.
- Extended Functional and Assurance Requirements are identified using "EXT_" at the beginning of the short name.
- Iterations are identified by appending a letter in parentheses following the component title. For example, FAU_GEN.1(a) Audit Data Generation would be the first iteration and FAU_GEN.1(b) Audit Data Generation would be the second iteration.

6.2 Security Functional Requirements

This section specifies the SFRs for the TOE. This section organizes the SFRs by CC class. Table 10 identifies all SFRs implemented by the TOE and indicates the ST operations performed on each requirement.

Name	Description	S	Α	R	I
FAU_GEN.1	Audit data generation	~	~		
FDP_ACC.1	Subset access control		~		
FDP_ACF.1	Security attribute based access control		~		
FDP_RIP.1	Subset residual information protection	×	~		
FDP_SDI.2	Stored data integrity monitoring and action		~		
FIA_UID.2	User identification before any action				
FMT_MSA.1	Management of security attributes	~	~		
FMT_MSA.3	Static attribute initialization	~	~		

Table 10 – TOE Security Functional Requirements

Pivot3 vSTAC OS v7.5

FMT_MTD.1	Management of TSF data	~	~	
FMT_SMF.1	Specification of management functions		~	
FMT_SMR.1	Security roles		~	
FPT_FLS.1	Failure with preservation of secure state		~	
FPT_STM.1	Reliable time stamps			
FRU_FLT.1	Degraded fault tolerance		~	
EXT_FHA_TST.1	Node Testing	~	~	

Note: S=Selection; A=Assignment; R=Refinement; I=Iteration

6.2.1 Class FAU: Security Audit

FAU_GEN.1 Audit data generation

Hierarchical to: No other components.

Dependencies: FPT_STM.1 Reliable time stamps

FAU_GEN.1.1

The TSF shall be able to generate an audit record of the following auditable events:

- a. Start-up and shutdown of the audit functions;
- b. All auditable events, for the [not specified] level of audit; and
- c. [
 - i. operations performed through the vCenter Plugin, including modifying vPGs, creating/expanding volumes, setting QoS parameters, setting access control lists, setting CHAP secrets, and applying vSTAC OS updates
 - ii. diagnostic logs, including drive failures, volume failures, node failures, node reboot, node shutdown, node failure to answer heartbeat, and iSCSI initiator login/logout

].

FAU_GEN.1.2

The TSF shall record within each audit record at least the following information:

- a. Date and time of the event, type of event, subject identity (if applicable), and the outcome (success or failure) of the event; and
- b. For each audit event type, based on the auditable event definitions of the functional components included in the PP/ST, [no other audit relevant information].

6.2.2 Class FDP: User Data Protection

FDP_ACC.1 Subset access control

Hierarchical to: No other components.

Dependencies: FDP_ACF.1 Security attribute based access control

FDP_ACC.1.1

The TSF shall enforce the [Virtual Storage Access Control SFP] on [

Subjects:

• ESXi host where the vSTAC OS VM is running

Objects:

Storage volumes

Operations:

Pivot3 vSTAC OS v7.5

©2017 Pivot3, Inc.

- Read
- Write
-].

FDP_ACF.1 Security attribute based access control

Hierarchical to: No other components.

Dependencies: FDP_ACC.1 Subset access control

FMT_MSA.3 Static attribute initialization

FDP_ACF.1.1

The TSF shall enforce the [*Virtual Storage Access Control SFP*] to objects based on the following: [*Subject Attributes:*

- iSCSI host alias
- Client CHAP secret

Object Attributes:

- Logical volume identifier
- Server CHAP secret

].

FDP_ACF.1.2

The TSF shall enforce the following rules to determine if an operation among controlled subjects and controlled objects is allowed: [

- If the iSCSI host alias associated with an initiator is set to "None", access is denied.
- If the iSCSI host alias associated with an initiator is set to "Read", then the initiator is granted read-only access.
- If the iSCSI host alias associated with an initiator is set to "Read/Write", then the initiator is granted read/write access.
- the initiator and target must validate each other's CHAP secrets for the connection to be established and access to be granted to storage. If either of these checks fails, access is denied

]. FDP_ACF.1.3

The TSF shall explicitly authorize access of subjects to objects based on the following additional rules: [*no additional rules*].

FDP_ACF.1.4

The TSF shall explicitly deny access of subjects to objects based on the [no additional rules].

Application note: In iSCSI terminology, the initiator is the host or client that is accessing the storage target. Within the context of the TOE, this could mean any host that is granted access to the data, whether it is a Pivot3 node or generic iSCSI client residing on the Pivot3 node hardware. It is the responsibility of the TOE administrator to configure access control to iSCSI initiators in accordance with their organizational security policy.

FDP_RIP.1 Subset residual information protection

Hierarchical to: No other components.

Dependencies: No dependencies

FDP_RIP.1.1

The TSF shall ensure that any previous information content of a resource is made unavailable upon the [*allocation of the resource to*] the following objects: [*iSCSI volumes*].

FDP_SDI.2 Stored data integrity monitoring and action

Hierarchical to: FDP_SDI.1 Stored data integrity monitoring

Dependencies: No dependencies

FDP_SDI.2.1

The TSF shall monitor user data stored in containers controlled by the TSF for [*simultaneous node and disk failures not exceeding three disk failures or one node failures plus one disk failure*] on all objects, based on the following attributes: [*wide striping SEC parity data*].

FDP_SDI.2.2

Upon detection of a data integrity error, the TSF shall [rebuild the data].

6.2.3 Class FIA: Identification and Authentication

FIA_UID.2 User identification before any action

Hierarchical to: FIA_UID.1 Timing of identification

Dependencies: No dependencies

FIA_UID.2.1

The TSF shall require each user to be successfully identified before allowing any other TSF-mediated actions on behalf of that user.

6.2.4 Class FMT: Security Management

FMT_MSA.1 Management of security attributes

Hierarchical to: No other components.

Dependencies: FDP_ACC.1 Subset access control

FMT_SMF.1 Specification of management functions FMT_SMR.1 Security roles

FMT_MSA.1.1

The TSF shall enforce the [*Virtual Storage Access Control SFP*] to restrict the ability to [*query, modify*] the security attributes [*access control lists and CHAP secrets*] to [*SuperUser Administrators or Users who have been assigned permissions to modify the ACL for a vPG*].

FMT_MSA.3 Static attribute initialization

Hierarchical to: No other components.

Dependencies: FMT_MSA.1 Management of security attributes FMT_SMR.1 Security roles

FMT MSA.3.1

The TSF shall enforce the [*Virtual Storage Access Control SFP*] to provide [*restrictive*] default values for security attributes that are used to enforce the SFP.

FMT_MSA.3.2

The TSF shall allow the [*SuperUser Administrator*] to specify alternative initial values to override the default values when an object or information is created.

FMT_MTD.1 Management of TSF data

Hierarchical to: No other components.

Dependencies: FMT_SMF.1 Specification of management functions FMT_SMR.1 Security roles

Pivot3 vSTAC OS v7.5

©2017 Pivot3, Inc.

FMT_MTD.1.1

The TSF shall restrict the ability to [*query, modify, delete, [create]*] the [*vPGs, volumes, QoS parameters, ACLs, and CHAP secrets*] to [*SuperUser Administrators. Read Only users may query TSF data but no other actions are allowed. Users may only query/modify vPG settings for the vPG to which they are assigned*].

FMT_SMF.1 Specification of Management Functions

Hierarchical to: No other components.

Dependencies: No dependencies

FMT_SMF.1.1

The TSF shall be capable of performing the following management functions: [

- i. Modify vPGs
- ii. Create/expand volumes
- iii. Set QoS parameters
- iv. Set access control lists
- v. Setting CHAP secrets
- vi. vSTAC OS updates

].

FMT_SMR.1 Security roles

Hierarchical to: No other components.

Dependencies: FIA_UID.1 Timing of identification

FMT_SMR.1.1

The TSF shall maintain the roles [User, SuperUser Administrator, Read Only].

FMT_SMR.1.2

The TSF shall be able to associate users with roles.

6.2.5 Class FPT: Protection of the TSF

FPT_FLS.1 Failure with preservation of secure state

Hierarchical to: No other components.

Dependencies: No dependencies.

FPT_FLS.1.1

The TSF shall preserve a secure state when the following types of failures occur: [simultaneous failure of up to three disks or one complete node plus one disk].

FPT_STM.1 Reliable time stamps

Hierarchical to: No other components.

Dependencies: No dependencies

FPT_STM.1.1

The TSF shall be able to provide reliable time stamps.

6.2.6 Class FRU: Resource Utilization

FRU_FLT.1 Degraded fault tolerance

Hierarchical to: No other components.

Dependencies: FPT_FLS.1 Failure with preservation of secure state

FRU_FLT.1.1

The TSF shall ensure the operation of [*the storage arrays*] when the following failures occur: [*simultaneous failure of up to three disks or one node plus one disk*].

6.2.7 Class EXT_FHA: Extended High Availability Functionality

EXT_FHA_TST.1	Node Testing
Hierarchical to:	No other components
Dependencies:	No dependencies
Εντ εμλ τςτ 1 1	

EXT_FHA_TST.1.1

The TSF shall run a suite of self tests [during initial start-up, periodically during normal operation] to demonstrate the correct operation of [node connectivity].

6.3 Security Assurance Requirements

This section defines the assurance requirements for the TOE. Assurance requirements are taken from the CC Part 3 and are EAL2+ augmented with ALC_FLR.2. Table 11 summarizes these requirements.

Assurance Requirements			
Class ASE: Security Target evaluation	ASE_CCL.1 Conformance claims		
	ASE_ECD.1 Extended components definition		
	ASE_INT.1 ST introduction		
	ASE_OBJ.2 Security objectives		
	ASE_REQ.2 Derived security requirements		
	ASE_SPD.1 Security problem definition		
	ASE_TSS.1 TOE summary specification		
Class ALC: Life Cycle Support	ALC_CMC.2 Use of a CM system		
	ALC_CMS.2 Parts of the TOE CM Coverage		
	ALC_DEL.1 Delivery procedures		
	ALC_FLR.2 Flaw reporting procedures		
Class ADV: Development	ADV_ARC.1 Security architecture description		
	ADV_FSP.2 Security-enforcing functional specification		
	ADV_TDS.1 Basic design		
Class AGD: Guidance documents	AGD_OPE.1 Operational user guidance		
	AGD_PRE.1 Preparative procedures		
Class ATE: Tests	ATE_COV.1 Evidence of coverage		
	ATE_FUN.1 Functional testing		
	ATE_IND.2 Independent testing – sample		
Class AVA: Vulnerability assessment	AVA_VAN.2 Vulnerability analysis		

Table 11 – Assurance Requirements

Pivot3 vSTAC OS v7.5

7. TOE Summary Specification

This section presents information to detail how the TOE meets the functional requirements described in previous sections of this ST.

7.1 **TOE Security Functionality**

Each of the security requirements and the associated descriptions correspond to a security functionality. Hence, each security functionality is described by how it specifically satisfies each of its related requirements. This serves to both describe the security functionality and rationalize that the security functionality satisfies the necessary requirements. Table 12 lists the security functionality and their associated SFRs.

TOE Security Functionality	SFR ID	Description
Security Audit	FAU_GEN.1	Audit Data Generation
User Data Protection	FDP_ACC.1	Subset access control
	FDP_ACF.1	Security attribute based access control
	FDP_RIP.1	Subset residual information protection
	FDP_SDI.2	Stored data integrity monitoring and action
Identification and Authentication	FIA_UID.2	User identification before any action
Security Management	FMT_MSA.1	Management of security attributes
	FMT_MSA.3	Static attribute initialization
	FMT_MTD.1	Management of TSF data
	FMT_SMF.1	Specification of management functions
	FMT_SMR.1	Security roles
Protection of TOE Security Functionality	FPT_FLS.1	Failure with preservation of secure state
	FPT_STM.1	Reliable time stamps
Resource Utilization	FRU_FLT.1	Degraded fault tolerance
Extended High Availability Functionality	EXT_FHA_TST.1	Node Testing

Table 12 – Mapping of TOE Security Functionality to Security Functional Requirements

7.1.1 Security Audit

The TOE generates audit records for startup and shutdown events for the TOE as well as drive failures, volume failures, node failures, node reboots, node shutdown events, and failure of nodes to answer heartbeat messages. These audit records are sent to the Quick Diagnostic Log, which is viewable through the vCenter Plugin.

The TOE audit records contain the following information:

Field	Content	
Timestamp	Contains the date and time the event occurred.	
Scope	Identifies the areas of the TOE affected by the event.	
Subsystem	Identifies the TOE subsystem that detected or originated the event.	
User	Contains the ID of the user who originated the event (if applicable).	
Summary	Contains detailed information about the event as well as the outcome of the event.	

Table 13 – Quick Diagnostic	Log Contents
-----------------------------	--------------

In addition, the TOE provides a Task List, which records all management operations performed via the vCenter Plugin. A separate log records the identity of the user who initiated the operations. The details recorded in the Task List include Start Time, Finish Time, Object Name, User Name, Description, Status, and Result.

TOE Security Functional Requirements Satisfied: FAU_GEN.1.

7.1.2 User Data Protection

The TOE provides iSCSI-based access controls that permit operations between the ESXi host and logical volumes. Access control is based on an ACL comprising initiator and target identifiers, and mutual CHAP authentication secrets. ACLs are stored in the TOE's configuration and require the client (ESXi) iSCSI host alias to have a valid access entry for the storage volume for access to be permitted. The access may be set to "None", "Read", and "Read/Write". Additionally, the client must pass a valid CHAP secret that can be validated by the server, and the server must also pass a valid CHAP secret that can be validated by the client. If either secret fails validation, no access is permitted.

The TOE uses SEC techniques to provide data resiliency for the vPG. This includes monitoring for hardware failures and data loss. Part of the SEC technique includes striping data across the entire vPG, providing high availability services for user data. This provides the TOE with the capability to rebuild lost data if the simultaneous data loss does not exceed three failed disks or one failed node plus one failed disk.

After volumes are removed from a vPG, all data associated with the volume is overwritten with zeroes to ensure that no residual data is available when the disk is reallocated. Storage is managed in 1M byte blocks called segments. When segments are deallocated, they go back to the dirty pool which will be overwritten by zeros during idle cycle. If there are no zeroed segments available, zeroing will happen on demand prior to being allocated for use.

TOE Security Functional Requirements Satisfied: FDP_ACC.1, FDP_ACF.1, FDP_RIP.1, FDP_SDI.2.

7.1.3 Identification and Authentication

The users of the TOE are authenticated by the underlying vCenter Server before access to the TOE is allowed. After the vCenter Plugin is invoked, it uses the user's vCenter user account ID (vCenter username) and role for identification and access control purposes. The TOE only permits access to functionality if a user has been successfully identified and they carry the required role permission.

TOE Security Functional Requirements Satisfied: FIA_UID.2.

7.1.4 Security Management

The TOE is managed through the vSphere Web Client via the vCenter Plugin. This plugin provides the only administrative interface for the TOE. Management activities that can be performed on this interface include:

- Creating vPGs
- Creating and expanding volumes and datastores
- Setting QoS parameters
- Setting access control lists
- Configuring CHAP secrets
- Performing vSTAC OS updates

The vCenter Plugin also provides a series of screens and interfaces that allow administrators to check the health, status, and utilization of the vPG. Three roles are available for managing the TOE: User, SuperUser Administrator, and Read Only. The SuperUser Administrator role has unrestricted access to all management activities for the entire vPG. The User role can access functionality only for vPGs and functionality that has been explicitly granted to the user by a SuperUser Administrator. The Read Only role provides the ability to query the TOE configuration but cannot perform any modifications. SuperUser and Read Only roles are fixed roles. The User role is based on an association with specific vPGs set by an administrator.

By default, all hosts have no access to provisioned storage in the global storage array until configured otherwise by an authorized user.

TOE Security Functional Requirements Satisfied: FMT_MSA.1, FMT_MSA.3, FMT_MTD.1, FMT_SMF.1, FMT_SMR.1.

7.1.5 Protection of the TSF

The TOE is capable of continuing to operate without any affect to its security configuration when a simultaneous failure of up to three disks or one node plus one disk occurs. The system uses SEC to detect hardware (disk and node) failures, and can rebuild lost data without any interruption to the availability of the global storage array.

The TOE relies on the ESXi host to synchronize time during the boot process and once per hour. Once received, the time is propagated to all nodes in the vPG. In order to simplify deployments with multiple ESXi hosts, one of the ESXi instances is designated the "timekeeper" and used by all nodes to synchronize time across the vPG.

TOE Security Functional Requirements Satisfied: FPT_FLS.1, FPT_STM.1.

7.1.6 Resource Utilization

When a simultaneous failure of up to three disks or one node plus one disk occurs, the TOE is capable of rebuilding the lost data using SEC. During the data rebuilding process, VMs are still able to access their data, and once the data is rebuilt, the TOE is able to repeat the process once the failed hardware is repaired or replaced.

TOE Security Functional Requirements Satisfied: FRU_FLT.1.

7.1.7 Extended High Availability Functionality

The TOE uses a heartbeat protocol to determine if a node failure has occurred. If a node fails to respond to the heartbeat protocol within a certain time interval, the node is considered to have failed and the data contained on the node is rebuilt across the remaining nodes in the vPG. The TOE also performs metadata consistency checks on a periodic basis in order to detect data corruption or disk failures. The TOE performs read scrubbing¹⁰ to determine if data can be read. If the read fails then the TOE attempts to restore the lost data from SEC parity data.

TOE Security Functional Requirements Satisfied: EXT_FHA_TST.1.

¹⁰ Read scrubbing consists of reading from each location in storage, correcting bit errors (if any), and writing the corrected data back to the same location.

8. Rationale

8.1 **Conformance Claims Rationale**

This Security Target extends Part 2 and conforms to Part 3 of the *Common Criteria for Information Technology Security Evaluation*, Version 3.1 Release 4.

8.2 Security Objectives Rationale

This section provides a rationale for the existence of each threat, policy statement, and assumption that compose the Security Target. Sections 8.2.1, 8.2.2, and 8.2.3 demonstrate the mappings between the threats, policies, and assumptions to the security objectives are complete. The following discussion provides detailed evidence of coverage for each threat, policy, and assumption.

8.2.1 Security Objectives Rationale Relating to Threats

Table 14 below provides a mapping of the objectives to the threats they counter.

Threats	Objectives	Rationale
T.DATA_CORRUPTION Data could become corrupted or TOE security compromised due to hardware failure.	O.TSF_PROTECT The TOE must protect its functions and TSF data to ensure its SFRs are enforced and capabilities are intact when drive or node failures occur. It also must provide for the ability to check that its nodes are operating correctly.	the TSF data from unauthorized
		O.USER_DATA_PROTECT mitigates this threat by monitoring user data for errors and preventing the reuse of residual data.
	OE.PROTECT The TOE environment must protect itself and the TOE from external interference or tampering.	OE.PROTECT mitigates this threat by ensuring that the TOE is protected from external interference or tampering.

Table 14 – Threats: Objectives Mapping

T.UNAUTH An unprivileged user may gain access to TSF data on the TOE, even though the user is not authorized in accordance with the TOE security policy.	functions that allow efficient	O.ADMIN mitigates this threat by ensuring that access to TOE security data is limited to those users with access to the management functions of the TOE.
	O.IDENTIFICATION The TOE must be able to identify administrators using the authentication mechanisms in the TOE environment prior to allowing any access to TOE administrative functions and TSF data. An administrator's username must be associated with every management action.	O.IDENTIFY mitigates this threat by ensuring that users are identified prior to gaining any access to TOE security data.
	O.TSF_PROTECT The TOE must protect its functions and TSF data to ensure its security policies are enforced and capabilities are intact when drive or node failures occur. It also must provide for the ability to check that its nodes are operating correctly.	O.TSF_PROTECT mitigates this threat by ensuring continued operation of the TOE in a secure state in the event of hardware failures.
	OE.AUTH The TOE environment must provide a secure repository of user accounts used to manage the TOE.	OE.ADMIN_AUTH mitigates this threat by ensuring that the TOE environment provides a secure repository of users authorized to manage the TOE.
T.UNINTENDED_ACCESS An attacker and/or user of the TOE functionality could access VM storage they are not authorized to access.	-	O.ACCESS mitigates this threat by ensuring only authorized hosts may obtain access to TOE storage.
	O.ADMIN The TOE must include a set of functions that allow efficient management of its functions, security attributes, and TSF data, ensuring that only authorized TOE administrators (in defined roles) may exercise such control.	
	O.AUDIT The TOE must record security relevant events and (if applicable) associate each event with the identity of the administrator that caused the event.	O.AUDIT mitigates this threat by ensuring that security relevant events that may indicate attempts to tamper with the TOE are recorded.
	O.TSF_PROTECT The TOE must protect its functions and TSF data to ensure its security policies are enforced and capabilities are intact when drive or node failures occur. It also must provide for the ability to check that its nodes are operating correctly.	O.TSF_PROTECT mitigates this threat by ensuring continued operation of TOE in a secure state in the event of hardware failures.

Pivot3 vSTAC OS v7.5

©2017 Pivot3, Inc.

	OE.ACCESS	OE.ACCESS mitigates this threat by placing additional access control measures on the hypervisor and virtual machines that provide end-users with access to TOE user data.
--	-----------	---

Every threat is mapped to one or more objectives in the table above. This complete mapping demonstrates that the defined security objectives counter all defined threats.

8.2.2 Security Objectives Rationale Relating to Policies

Table 15 below gives a mapping of policies and the environmental objectives that uphold them.

Policies	Objectives	Rationale
P.ACCESS Organizations deploying the TOE must ensure that a defense-in-depth strategy is used to further control user access to TOE resources by applying the appropriate management and user access control policies for the TOE environment.	access control mechanisms to protect the confidentiality of TOE data	taken the appropriate measures to
P.ACCESS Organizations deploying the TOE must ensure that a defense-in-depth strategy is used to further control user access to TOE resources by applying the appropriate management and user access control policies for the TOE environment.		O.ACCESS upholds this policy by ensuring that the TOE enforces access control and CHAP authentication to protect the confidentiality of TOE user data.

Table 15 – Policies: Objectives Mapping

8.2.3 Security Objectives Rationale Relating to Assumptions

Table 16 below gives a mapping of assumptions and the environmental objectives that uphold them.

Table 16 – Assumptions: Objectives Mapping

Assumptions	Objectives	Rationale
A.ADMIN_AUTH The TOE environment provides a secure repository of users that are authorized to manage the TOE.		5
A.ADMIN_PROTECT The TOE environment provides the workstation used to manage the TOE that is free of malicious software.		, , ,

Pivot3 vSTAC OS v7.5

A.LOCATE The physical environment must be suitable for supporting a computing device in a secure setting.	OE.PHYSICAL The TOE and the environment upon which it relies is located within a controlled access facility.	OE.PHYSICAL upholds this assumption by ensuring that physical security is provided within the TOE environment that provides appropriate protection to the system and network resources.
A.MANAGE There are one or more competent individuals assigned to manage the TOE and the security of the information it contains.		OE.MANAGE upholds this assumption by ensuring that competent individuals are assigned to manage the TOE and the TSF.
A.NETWORK The TOE environment provides the network infrastructure required for its operation that is appropriately secured and protected from interference or tampering.	OE.NETWORK The TOE environment must be implemented such that the TOE is appropriately secured and protected from interference or tampering.	OE.NETWORK upholds this assumption by ensuring that the TOE environment will provide the appropriate connectivity to allow the TOE to perform its function in a secure manner.
A.NOEVIL The administrators who manage the TOE are non-hostile, appropriately trained, and follow all guidance.	OE.MANAGE Sites deploying the TOE will provide competent, non-hostile TOE administrators who are appropriately trained and follow all administrator guidance. TOE administrators will ensure the system is used securely.	OE.MANAGE upholds this assumption by ensuring that the users who manage the TOE are non-hostile, appropriately trained, and follow all guidance.
A.PLATFORM The TOE environment provides the hardware and hypervisor necessary for the operation of the TOE.	OE.PLATFORM The TOE hardware and hypervisor must support all required TOE functions.	OE.PLATFORM upholds this assumption by ensuring that the TOE hardware provides the necessary CPU, memory, storage, hypervisor, and other resources necessary to support the TOE's operation.
A.PROTECT The TOE software will be protected from unauthorized modification.	OE.PROTECT The TOE environment must protect itself and the TOE from external interference or tampering.	OE.PROTECT upholds this assumption by ensuring that the TOE environment provides protection from external interference and tampering.

Every assumption is mapped to one or more objectives in the table above. This complete mapping demonstrates that the defined security objectives uphold all defined assumptions.

8.3 Rationale for Extended Security Functional Requirements

A family of EXT_FHA requirements was created to specifically address the high availability self-tests performed by the TOE. The purpose of this family of requirements is to call out high availability functionality provided by the TOE. These requirements have no dependencies since the stated requirements embody all the necessary security functions. These requirements exhibit functionality that can be easily documented in the ADV assurance evidence and thus do not require any additional Assurance Documentation.

8.4 Rationale for Extended TOE Security Assurance Requirements

There are no extended SARs defined for this ST.

8.5 Security Requirements Rationale

The following discussion provides detailed evidence of coverage for each security objective.

8.5.1 Rationale for Security Functional Requirements of the TOE Objectives

Table 17 below shows a mapping of the objectives and the SFRs that support them.

Objective	Requirements Addressing the Objective	Rationale
O.ACCESS The TOE must implement rules to govern access to stored user data.	FDP_ACC.1 Subset access control	This requirement satisfies O.ACCESS by ensuring that the Virtual Storage Access Control SFP is applied to all storage connection attempts by iSCSI clients.
	FDP_ACF.1 Security attribute based access control	This requirement satisfies O.ACCESS by ensuring that the TOE enforces the Virtual Storage Access Control SFP on all storage connection attempts iSCSI clients.
	FMT_MSA.1 Management of security attributes	This requirement satisfies O.ACCESS by ensuring that the TOE identifies users prior to allowing access to administrative functions to ensure that only those trusted users may manage the security behavior of the TOE.
	FMT_MSA.3 Static attribute initialization	This requirement meets the objective by ensuring that the TOE identifies users prior to allowing access to administrative functions to ensure that only those trusted users may manage the security behavior of the TOE.
O.ADMIN The TOE must include a set of functions that allow efficient management of its functions, security attributes, and TSF data, ensuring that	FMT_MSA.1 Management of security attributes	This requirement satisfies O.ADMIN by ensuring that the TOE restricts management of security attributes to only those users with the appropriate privileges.

Table 17 – Objectives: SFRs Mapping

only authorized TOE administrators (in defined roles) may exercise such control.	FMT_MSA.3 Static attribute initialization	This requirement satisfies O.ADMIN by ensuring that the TOE restricts administrative functions to only those users with the appropriate privileges.
	FMT_MTD.1 Management of TSF data	This requirement satisfies O.ADMIN by ensuring that the TOE restricts access to TSF data based on the user's role.
	FMT_SMF.1 Specification of Management Functions	This requirement satisfies O.ADMIN by ensuring that the TOE includes administrative functions to facilitate the management of the TSF.
	FMT_SMR.1 Security roles	This requirement satisfies O.ADMIN by ensuring that the TOE associates users with roles to provide access to TSF management functions, security attributes, and TSF data.
O.AUDIT The TOE must record security relevant events and (if applicable) associate each event with the identity of the administrator that caused the event.	FAU_GEN.1 Audit data generation	This requirement satisfies O.AUDIT by ensuring that the TOE maintains a record of defined security related events, including relevant details about the event.
	FPT_STM.1 Reliable time stamps	This requirement satisfies O.AUDIT by providing reliable time stamps for audit records, preserving the order of events.
O.IDENTIFICATION The TOE must be able to identify administrators using the authentication mechanisms in the TOE environment prior to allowing any access to TOE administrative functions and TSF data. An administrator's username must be associated with every management action.	FIA_UID.2 User identification before any action	This requirement satisfies O.AUTHENTICATE by ensuring that each user is identified before being allowed access to any TSF functionality.
O.TSF_PROTECT The TOE must protect its functions and TSF data to ensure its security policies are enforced and capabilities are intact when drive or node failures occur. It also must provide for the ability to check that its nodes are operating correctly.	FPT_FLS.1 Failure with preservation of secure state	This requirement satisfies O.TSF_PROTECT by ensuring the TOE preserves a secure state upon defined drive or node hardware failures.
	FRU_FLT.1 Degraded fault tolerance	This requirement satisfies O.TSF_PROTECT by ensuring the continued operation of the TOE in a degraded state.
	EXT_FHA_TST.1 Node Testing	This requirement satisfies O.TSF_PROTECT by ensuring the TOE performs self-tests of the node hardware to detect failures.
O.USER_DATA_PROTECT The TOE must ensure the integrity of stored user data by monitoring for errors and automatically correcting	FDP_RIP.1 Subset residual information protection	This requirement satisfies O.USER_DATA_PROTECT by ensuring that residual information cannot be reused.

them, as well as ensuring that users are not capable of accessing data that previously resided within a particular storage volume once the volume is removed from a storage array.	FDP_SDI.2 Stored data integrity monitoring and action	This requirement satisfies O.USER_DATA_PROTECT by ensuring user data is monitored for integrity errors.
--	---	--

8.5.2 Security Assurance Requirements Rationale

EAL2 was chosen to provide a low to moderate level of assurance that is consistent with good commercial practices. As such, minimal additional tasks are placed upon the vendor assuming the vendor follows reasonable software engineering practices and can provide support to the evaluation effort for design and testing. The chosen assurance level is appropriate with the threats defined for the environment. At EAL2, the TOE will have incurred a search for obvious flaws to support its introduction into the non-hostile environment.

The augmentation of ALC_FLR.2 was chosen to give greater assurance of the developer's on-going flaw remediation processes.

8.5.3 Dependency Rationale

The SFRs in this ST satisfy all of the required dependencies listed in the Common Criteria, applicable PPs, and SFRs explicitly stated in this ST. Table 18 lists each requirement to which the TOE claims conformance and indicates whether the dependent requirements are included. As the table indicates, all dependencies have been met.

SFR ID	Dependencies	Dependency Met	Rationale
FAU_GEN.1	FPT_STM.1	\checkmark	
FDP_ACC.1	FDP_ACF.1	\checkmark	
FDP_ACF.1	FDP_ACC.1	\checkmark	
	FMT_MSA.3	\checkmark	
FDP_RIP.1	No dependencies		
FDP_SDI.2	No dependencies		
FIA_UID.2	No dependencies		
FMT_MSA.1	FDP_ACC.1	✓	
	FMT_SMF.1	✓	
	FMT_SMR.1	✓	
FMT_MSA.3	FMT_MSA.1	✓	
	FMT_SMR.1	✓	
FMT_MTD.1	FMT_SMF.1	✓	
	FMT_SMR.1	✓	
FMT_SMF.1	No dependencies		
FMT_SMR.1	FIA_UID.1		Although FIA_UID.1 is not included, FIA_UID.2, which is hierarchical to

			FIA_UID.1 is included. This satisfies this dependency.
FPT_FLS.1	No dependencies		
FPT_STM.1	No dependencies		
FRU_FLT.1	FPT_FLS.1	1	
EXT_FHA_TST.1	No dependencies	✓	

9. Acronyms

Table 19 defines the acronyms used throughout this document.

Table 19 – Acronyms		
Acronym	Definition	
ACL	Access Control List	
ΑΡΙ	Application Programming Interface	
сс	Common Criteria	
CEM	Common Evaluation Methodology	
СНАР	Challenge-Handshake Authentication Protocol	
СМ	Configuration Management	
сотѕ	Commercial Off-The-Shelf	
CPU	Central Processing Unit	
DHCI	Dynamic Hyperconvergence Infrastructure	
EAL	Evaluation Assurance Level	
Gb	Gigabit	
HCI	Hyperconvergence Infrastructure	
ID	Identifier	
iSCSI	Internet Small Computer Systems Interface	
IP	Internet Protocol	
π	Information Technology	
LUN	Logical Unit Number	
NIC	Network Interface Card	
OS	Operating System	
OSP	Organizational Security Policy	
РР	Protection Profile	
QoS	Quality of Service	
RAID	Redundant Array of Independent Disks	
RAM	Random Access Memory	
SAN	Storage Area Network	
SAR	Security Assurance Requirement	
SEC	Scalar Erasure Coding	
SFP	Security Functionality Policy	
SFR	Security Functionality Requirement	

Table 19 – Acronyms

Pivot3 vSTAC OS v7.5

Acronym	Definition
SSO	Single Sign-On
ST	Security Target
TOE	Target of Evaluation
TSF	TOE Security Functionality
TSP	TOE Security Policy
VM	Virtual Machine
vPG	Virtual Performance Group

Prepared by: Corsec Security, Inc.



13921 Park Center Road, Suite 460 Herndon, VA 20171 United States of America

> Phone: +1 703 267 6050 Email: <u>info@corsec.com</u> <u>http://www.corsec.com</u>