SECURITY TARGET

Trident,

the distributed remote Qualified Signature Creation Device

Contents

1.	ST IN	RODUCTION	5
	1.1 ST	REFERENCE	5
	1.2 TO	E REFERENCE	5
	1.3 TO	E OVERVIEW	5
	1.3.1	TOE type	5
	1.3.2	TOE usage	6
	1.3.3	Major security features of the TOE	8
	1.3.4	Required non-TOE hardware/software/firmware	
	1.4 TO	E DESCRIPTION	
	1.4.1	The physical scope of the TOE	
	1.4.2	The logical scope of the TOE	
	1.4.3	Features and Functions not included in the TOE Evaluation	
2	CONF	ORMANCE CLAIMS	31
	2.1 CC	CONFORMANCE CLAIM	
	2.2 PP	CLAIM	
	2.3 PAG	CKAGE CLAIM	
	2.4 Co	NFORMANCE RATIONALE	
3	SECU	RITY PROBLEM DEFINITION	39
	3.1 Ge	NERAL	
	3.1.1	Assets of the Cryptographic Module (CM)	
	3.1.2	Assets of the Signature Activation Module (SAM)	
	3.1.3	Additional assets	
	3.1.4	Subjects of the Cryptographic Module (CM)	
	3.1.5	Subjects of the Signature Activation Module (SAM)	
	3.1.6	Threat agents of the TOE	
		REATS	
	3.2.1	Threats for the Cryptographic Module (CM)	
	3.2.2	Threats for the Signature Activation Module (SAM)	
	3.2.3	Additional threats	
		GANIZATIONAL SECURITY POLICIES	
	3.3.1	Organizational Security Policies for the Cryptographic Module (CM)	
	3.3.2	Organizational Security Policies for the Signature Activation Module (SAM)	
		SUMPTIONS	
	3.4.1	Assumptions for the Cryptographic Module (CM)	
	3.4.2	Assumptions for the Signature Activation Module (SAM)	
4	SECUI		
	4.1 SEC	URITY OBJECTIVES FOR THE TOE	53
	4.1.1	Security Objectives for the Cryptographic Module (CM)	
	4.1.2	Security Objectives for the Signature Activation Module (SAM)	
	4.1.3	Additional Security Objectives for the TOE	
		CURITY OBJECTIVES FOR THE OPERATIONAL ENVIRONMENT	
	4.2.1	Sos for the Operational Environment of the TOE (CM+SAM)	
	4.2.2	Sos for the Operational Environment of the Cryptographic Module (CM)	
	4.2.3	Sos for the Operational Environment of the Signature Activation Module (SAM)	
		CURITY OBJECTIVES RATIONALE	
	4.3.1	Security objectives coverage (backtracking)	
	4.3.2	Security Objectives Sufficiency	

5	E	XTEND	ED COMPONENTS DEFINITION	72
	5.1	Gene	RATION OF RANDOM NUMBERS (FCS_RNG)	72
	5.2	BASIC	TSF SELF TESTING (FPT_TST_EXT)	73
	5.3	TRUS	red Update (FPT_TUD_EXT.1)	73
6	SI	ECURI	IY REQUIREMENTS	75
	6.1	Secu	RITY FUNCTIONAL REQUIREMENTS	75
	6.	1.1	Use of requirement specifications	75
	6.	1.2	SFRs of the Cryptographic Module (CM)	80
	6.	1.3	SFRs of the Signature Activation Module (SAM)	
	6.	1.4	Additional SFRs	
	6.2	Secui	RITY ASSURANCE REQUIREMENTS	152
	6.3	Secui	RITY REQUIREMENTS RATIONALE	
	6.	3.1	Security requirements coverage	
	6.	3.2	Satisfaction of SFR dependencies	
	6.	3.3	Satisfaction of SAR dependencies	
	6.	3.4	Rationale for chosen security assurance requirements	
7	т	OE SU	MMARY SPECIFICATION	169
7	T(7.1		MMARY SPECIFICATION	
7	7.1			
7	7.1 <i>7</i> .	SECUI	RITY FUNCTIONALITY	
7	7.1 7. 7.	SECUI	RITY FUNCTIONALITY Roles, Authentication and Authorisation (SF_IA_CM and SF_IA_SAM)	
7	7.1 7. 7. 7.	SECUI 1.1 1.2	RITY FUNCTIONALITY Roles, Authentication and Authorisation (SF_IA_CM and SF_IA_SAM) Security management (SF_Management_CM and SF_Management_SAM)	
7	7.1 7. 7. 7. 7.	SECUI 1.1 1.2 1.3	RITY FUNCTIONALITY Roles, Authentication and Authorisation (SF_IA_CM and SF_IA_SAM) Security management (SF_Management_CM and SF_Management_SAM) Key Security (SF_Crypto_CM, SF_Crypto_SAM)	
7	7.1 7. 7. 7. 7. 7.	SECUI 1.1 1.2 1.3 1.4	RITY FUNCTIONALITY Roles, Authentication and Authorisation (SF_IA_CM and SF_IA_SAM) Security management (SF_Management_CM and SF_Management_SAM) Key Security (SF_Crypto_CM, SF_Crypto_SAM) Access and information flow control (SF_Control_CM and SF_Control_SAM)	170 170 171 172 173 174
7	7.1 7. 7. 7. 7. 7. 7.	SECUI 1.1 1.2 1.3 1.4 1.5	RITY FUNCTIONALITY Roles, Authentication and Authorisation (SF_IA_CM and SF_IA_SAM) Security management (SF_Management_CM and SF_Management_SAM) Key Security (SF_Crypto_CM, SF_Crypto_SAM) Access and information flow control (SF_Control_CM and SF_Control_SAM) TSF data protection (SF_FPT_CM and SF_FPT_SAM)	170 170 171 171 172 173 174 175
7	7.1 7. 7. 7. 7. 7. 7. 7.	SECUI 1.1 1.2 1.3 1.4 1.5 1.6	RITY FUNCTIONALITY Roles, Authentication and Authorisation (SF_IA_CM and SF_IA_SAM) Security management (SF_Management_CM and SF_Management_SAM) Key Security (SF_Crypto_CM, SF_Crypto_SAM) Access and information flow control (SF_Control_CM and SF_Control_SAM) TSF data protection (SF_FPT_CM and SF_FPT_SAM) Audit (SF_Audit_CM and SF_Audit_SAM)	170 170 170 171 172 173 174 174 175 176
7	7.1 7. 7. 7. 7. 7. 7. 7. 7.	SECUI 1.1 1.2 1.3 1.4 1.5 1.6 1.7	RITY FUNCTIONALITY Roles, Authentication and Authorisation (SF_IA_CM and SF_IA_SAM) Security management (SF_Management_CM and SF_Management_SAM) Key Security (SF_Crypto_CM, SF_Crypto_SAM) Access and information flow control (SF_Control_CM and SF_Control_SAM) TSF data protection (SF_FPT_CM and SF_FPT_SAM) Audit (SF_Audit_CM and SF_Audit_SAM) Communication protection (SF_Comm_CM and SF_Comm_SAM)	170 170 171 172 173 174 175 176 176
7	7.1 7. 7. 7. 7. 7. 7. 7. 7. 7.	SECU 1.1 1.2 1.3 1.4 1.5 1.6 1.7 1.8	RITY FUNCTIONALITY Roles, Authentication and Authorisation (SF_IA_CM and SF_IA_SAM) Security management (SF_Management_CM and SF_Management_SAM) Key Security (SF_Crypto_CM, SF_Crypto_SAM) Access and information flow control (SF_Control_CM and SF_Control_SAM) TSF data protection (SF_FPT_CM and SF_FPT_SAM) Audit (SF_Audit_CM and SF_Audit_SAM) Communication protection (SF_Comm_CM and SF_Comm_SAM) Distributed structure (SF_Distributed_TOE)	170 170 171 172 173 174 175 176 176 177
7	7.1 7. 7. 7. 7. 7. 7. 7. 7. 7.	SECUI 1.1 1.2 1.3 1.4 1.5 1.6 1.7 1.8 1.9 1.10	RITY FUNCTIONALITY Roles, Authentication and Authorisation (SF_IA_CM and SF_IA_SAM) Security management (SF_Management_CM and SF_Management_SAM) Key Security (SF_Crypto_CM, SF_Crypto_SAM) Access and information flow control (SF_Control_CM and SF_Control_SAM) TSF data protection (SF_FPT_CM and SF_FPT_SAM) Audit (SF_Audit_CM and SF_Audit_SAM) Communication protection (SF_Comm_CM and SF_Comm_SAM) Distributed structure (SF_Distributed_TOE) High Availability structure (SF_HA_TOE)	170 170 171 172 173 173 174 175 176 176 176 177 177
8	7.1 7. 7. 7. 7. 7. 7. 7. 7. 7.2	SECUI 1.1 1.2 1.3 1.4 1.5 1.6 1.7 1.8 1.9 1.10 TOE S	RITY FUNCTIONALITY Roles, Authentication and Authorisation (SF_IA_CM and SF_IA_SAM) Security management (SF_Management_CM and SF_Management_SAM) Key Security (SF_Crypto_CM, SF_Crypto_SAM) Access and information flow control (SF_Control_CM and SF_Control_SAM) TSF data protection (SF_FPT_CM and SF_FPT_SAM) Audit (SF_Audit_CM and SF_Audit_SAM) Communication protection (SF_Comm_CM and SF_Comm_SAM) Distributed structure (SF_Distributed_TOE) High Availability structure (SF_HA_TOE) Trusted Update (SF_Trusted Update)	170 170 171 172 173 173 174 175 176 176 177 177 177
	7.1 7. 7. 7. 7. 7. 7. 7. 7. 7.2	SECUI 1.1 1.2 1.3 1.4 1.5 1.6 1.7 1.8 1.9 1.10 TOE S EFERE	RITY FUNCTIONALITY Roles, Authentication and Authorisation (SF_IA_CM and SF_IA_SAM) Security management (SF_Management_CM and SF_Management_SAM) Key Security (SF_Crypto_CM, SF_Crypto_SAM) Access and information flow control (SF_Control_CM and SF_Control_SAM) TSF data protection (SF_FPT_CM and SF_FPT_SAM) Audit (SF_Audit_CM and SF_Audit_SAM) Communication protection (SF_Comm_CM and SF_Comm_SAM) Distributed structure (SF_Distributed_TOE) High Availability structure (SF_HA_TOE) Trusted Update (SF_Trusted Update)	170 170 170 171 172 173 174 175 176 176 176 177 177 177 177 177

List of Figures

FIGURE 1.1 THE TOE IN THE "LOCAL" USE CASE	6
FIGURE 1.2 THE TOE IN THE "REMOTE" USE CASE	7
Figure 1.3 TOE IN DISTRIBUTED CONFIGURATION (THE NUMBER OF TOE PARTS COULD BE 2, 3 or 4)	. 10
Figure 1.4 TOE in HA configuration (the number of TOE parts could be N x $(1, 2, 3 \text{ or } 4)$. 10
FIGURE 1.5 MPCA ARCHITECTURE	. 12
FIGURE 1.6 PHYSICAL APPEARANCE OF AN MPCA (MODELS: A11, A21, A31, A33)	. 15
FIGURE 1.7 PHYSICAL APPEARANCE OF AN MPCA (MODELS: B11, B31, B33) ¹	. 15
FIGURE 1.8 PHYSICAL APPEARANCE OF AN MPCA (MODEL:C16) ¹	. 15
FIGURE 1.9 DIAGRAM OF THE DIFFERENT STATES AND STATE TRANSITIONS OF AN MPCA	. 30

TABLE 1.1 THE DIFFERENCES BETWEEN TOE MODELS	
TABLE 1.2 Key Attributes	
TABLE 1.3 SUPPORTED CRYPTOGRAPHIC OPERATIONS AND ALGORITHMS	23
TABLE 1.4 SUPPORTED ELLIPTIC CURVES	
TABLE 2.1 THREATS	
TABLE 2.2 ORGANIZATIONAL SECURITY POLICIES	34
TABLE 2.3. ASSUMPTIONS	35
TABLE 2.4 SECURITY OBJECTIVES FOR THE TOE	
TABLE 2.5 SECURITY OBJECTIVES FOR THE OPERATIONAL ENVIRONMENT	
TABLE 4.1 MAPPING OF SECURITY PROBLEM DEFINITION TO SECURITY OBJECTIVES FOR CM	66
TABLE 4.2 MAPPING OF SECURITY PROBLEM DEFINITION TO SECURITY OBJECTIVES FOR SAM	67
TABLE 4.3 MAPPING OF SECURITY PROBLEM DEFINITION TO SECURITY OBJECTIVES FOR THE DISTRIBUTED S	TRUCTURE67
TABLE 6.1 FUNCTIONAL SECURITY REQUIREMENTS FOR THE DISTRIBUTED STRUCTURE OF THE TRIDENT	80
TABLE 6.2 TSF DATA RELATED TO THE UNBLOCKING	106
TABLE 6.3 Key Attributes Initialisation Table	
TABLE 6.4 KEY ATTRIBUTES MODIFICATION TABLE	
TABLE 6.5 SUBJECTS OF THE SAM	114
TABLE 6.6 OBJECTS OF THE SAM	114
TABLE 6.7 OPERATIONS SUPPORTED BY THE SAM	115
TABLE 6.8 ASSURANCE REQUIREMENTS: EAL4 AUGMENTED BY AVA_VAN.5 AND ALC_FLR.3	153
TABLE 6.9 CM SECURITY OBJECTIVES MAPPING TO SFRS	155
TABLE 6.10 SAM SECURITY OBJECTIVES MAPPING TO SFRs	160
TABLE 6.11 ADDITIONAL SECURITY OBJECTIVES MAPPING TO SFRS	162
TABLE 6.12 SATISFACTION OF DEPENDENCIES FOR CM	164
TABLE 6.13 SATISFACTION OF DEPENDENCIES FOR SAM.	168
TABLE 6.14 SATISFACTION OF DEPENDENCIES FOR ADDITIONAL SFRs	
TABLE 6.15 SATISFACTION OF DEPENDENCIES FOR ASSURANCE REQUIREMENTS	169
TABLE 7.1 MAPPING OF SFRs AND SFs	

List of Tables

1. ST Introduction

1.1 ST reference

ST reference: Trident-ST

ST version: 3.5

ST date: January 16, 2024

CC version 3.1, revision 5

Assurance level: EAL4 augmented by AVA_VAN.5 and ALC_FLR_3

ST author: I4P-informatikai Kft. (I4P Informatics Ltd.)

1.2 TOE reference

The TOE reference is Trident version 3.1.3.

There are eight models of Trident: A11, A21, A31, A33, B11, B31, B33, C16.

- In case of all models, except C16: the TOE reference is displayed on the LCD screen of the Multi-Party Cryptographic Appliance (MPCA) as "TRIDENT v[version number]" with the serial number and the model number. The serial number is also printed on a sticker on the device enclosure.
- In case of model C16: the text "Trident RSS on Trustway Proteccio" is printed on the front of the MPCA. The serial number is also printed on a sticker on the device enclosure.

After starting the appliance, the serial number, the Trident version and the model number is displayed in the welcome message as:

Welcome to MPCM, the world's first true multi-party PKI solution

Machine serial number: [serial number]

Trident version: [version number]

Model number: [model number]

1.3 TOE overview

1.3.1 TOE type

The Trident is a multi-user, multi-key device. The Trident is composed of two main components which can work together to fulfill different sets of requirements:

- The Cryptographic Module (CM) component of the Trident is a general-purpose cryptographic module suitable for cryptographic support needed by its legitimate users (eg. service providers supporting local or remote electronic signature and electronic sealing operations, certificate issuance and revocation, time stamp operations and authentication services).
- The Signature Activation Module (SAM) component of the Trident is a local application deployed within the tamper protected boundary of the Trident and implements the Signature Activation Protocol (SAP). It uses the Signature Activation Data (SAD) from a remote signer to activate the corresponding signing key for use in a cryptographic module.

1.3.2 TOE usage

The Trident is a QSCD and is suitable for both ("Local" and "Remote") use cases of [EN 419221-5] Protection Profile.

1.3.2.1 The "Local" use case

This use case (see *Figure 1.1* and 4.4.2.2 Use Case 1: Local signing in [EN 419221-5]) is aimed at local key owners applying their own electronic signatures or seals. In this use case only the CM functionality of the TOE is used, which performs local cryptographic operations, and associated key management. These operations can be used by a client application to create qualified and non-qualified electronic signatures and electronic seals for the local key owner natural or legal person. Examples include TSPs issuing certificates and time-stamps, as well as supporting application services such as e-invoicing and registered e-mail where the service provider applies its own seal or signature.

In this use case the local key owner is responsible for the security of the environment in which the Trident is used and managed. In this use case the Trident generates, stores and uses only keys that belong to and represent the local end entity, apart from its infrastructural support keys (used in internal protection mechanisms).

The Trident provides its own development API (called CMAPI enabling the easy integration with a wide range of applications) and other well-known APIs (eg. the PKCS#11 and OpenSSL API).

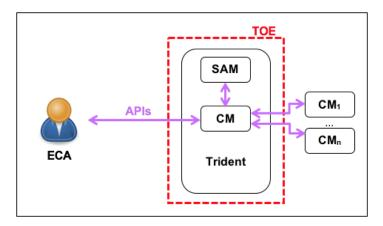


Figure 1.1 The TOE in the "Local" use case

1.3.2.2 The "Remote" use case

This use case (see *Figure 1.2* and 4.4.2.3 Use case 2: Support for Remote Server Signing in [EN 419221-5]) is aimed at TSPs supporting requirements for remote signing, or sealing, as specified in [eIDAS]. In this case the inbuilt CM and the SAM functionality of the Trident together meets the requirements for QSCDs in the context of remote signing set out in Annex II of [eIDAS].

The SAM functionality of the Trident meets the requirements for Sole Control Assurance Level 2 as defined in [EN 419241-1].

In this use case the CM functionality of the Trident performs cryptographic operations, and associated key management, which can be used by an application using server signing, as defined in [EN 419241-1], to create qualified electronic signatures and qualified electronic seals on behalf of a legal or natural person which is distinct from and remote from the TSP which manages the Trident.

The CM functionality of the Trident generates, stores and uses signing, sealing keys in a way that maintains the remote control of an identified signatory or seal creator who operates through the use of a client application. The CM functionality of the Trident deals with ensuring the security of keys and their use for signature or seal creation.

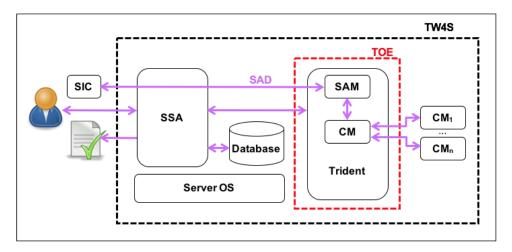


Figure 1.2 The TOE in the "Remote" use case

The Signer's Interaction Component (SIC) is a piece of software and/or hardware, operated on the signer's environment under its sole control.

The Server Signing Application (SSA) uses the Trident in order to generate, maintain and use the signing keys.

The Signature Activation Protocol (SAP) allows secure use of the signing key for the creation of a digital signature to be performed by a Cryptographic Module (CM part of the Trident) on behalf of a signer. The use of the Signature Activation Data (SAD), which is the essential part of the SAP, ensures control over the signer's key.

The Signature Activation Module (SAM) is a software part of the Trident, which uses the SAD in order to guarantee with a high level of confidence that the signing keys are used under sole control of the signer.

The Cryptographic Modules (CM part of the Trident) implement the main security functions, including cryptographic algorithms and key generation.

Signature activation for the Trident is the following:

- Signing key confidentiality and integrity are ensured by the CM part of the Trident (located in a tamper protected environment).
- The Trident (SAM + CM) are under control of the SSA.
- The SAM part of the Trident participates in SAP and ensures that the signature operation is under the legitimate signer's control.
- The SSA interfaces via a secure channel the SAM which verifies the SAD in order to activate the corresponding signing key.
- The signer authentication can remain for a given period and/or for a given number of signatures.
- SAD computation shall be done for each signature operation, but the SAD may be linked to

a set of DTBS/R, this allows the SSA to be used for bulk/batch signature purposes.

- Signer authentication is done using the SIC creating a link between the signer and the signature as part of the SAD.
- The SAD is transferred securely from the SIC to the SAM for verification.

1.3.3 Major security features of the TOE

The Trident can provide both SAM and CM functionality. In the distributed configuration different parts of the Trident implement secure multi-party computation (MPC) protocols.

1.3.3.1 CM functionality

Based on its CM component the Trident is a cryptographic module. CM functionality includes but is not limited to:

- generating, storing, using, backing up, restoring and destructing symmetric (AES, 3DES, ARIA, SEED), asymmetric (RSA, ECC) and post-quantum (SPHINCS+) keys,
- ensuring the security (confidentiality and integrity) of symmetric (AES, 3DES, ARIA, SEED) keys, asymmetric (RSA, ECC) and post-quantum (SPHINCS+) private keys, and pre-generated primes for RSA key pairs,
- performing post-quantum key-encapsulation mechanisms (NTRU, Kyber),
- creating qualified electronic signatures and electronic seals,
- performing additional supporting cryptographic operations, such as creation of non-qualified electronic signatures and seals, verification of electronic signatures and seals, cryptographic hash function, keyed-hash message authentication, encryption and decryption, key derivation, key-encapsulation, TOTP verification, JWT token verification,
- supporting of authentication of client applications or authorised users of secret keys, and support of authentication for electronic identification, as identified by [eIDAS],
- allowing the key owners to use TOTP one-time-passwords or JWT tokens when activating their keys,
- allowing the key owners to have a common secret key (MOSK, multi owner single key), activation of which all of the owners' successive authorization is needed.

The cryptographic services/functions above are available for ECAs and LCAs through an API.

The CM functionality of the Trident allows to use external Cryptographic Modules (based on a configuration parameter).

In this case some keys are generated, stored and used by an external CM configured to be used. The CM does not perform cryptographic operations but invokes the external CM with appropriate parameters whenever a cryptographic operation is required. This invocation is performed through a Local Client Applications (CMbr on *Figure 1.5*) using Standard PKCS#11 API. Using external CM functionality is not part of the TOE evaluated/certified configuration.

1.3.3.2 SAM functionality

Based on its SAM functionality Trident ensures that the remote signer has sole control of his signature keys, according to [EN 419241-1] SCAL2 for qualified signatures.

SAM functionality includes but is not limited to:

- authenticating the remote signer based on two authentication factors (a password and a onetime-password calculated from a shared secret or using delegated authentication),
- authorising the signature operation,
- activating the signing key within the internal CM.

SAM and the signer (via the SIC) communicate in order to generate the SAD. The SAD binds together signer authentication with the signing key and the data to be signed (DTBS/R).

Using the SAM functionality is optional: the SAM functionality of the Trident can also be performed by an External Client Application, using CM APIs (see *Figure 1.1*).

1.3.3.3 Additional functionality

The security features expected by [EN 419221-5] and [EN 419241-2] are complemented by with the following functionalities:

1.3.3.3.1 Distributed functionality

In case of distributed configuration, the Trident consists of n (n=2, 3 or 4) identical TOE parts (Multi-Party Cryptographic Appliances or MPCAs) to operate as a logical whole in order to fulfill the requirements of this Security Target (see *Figure 1.3 TOE in distributed configuration (the number of TOE parts could be 2, 3 or 4)*).

The user sends to one (any) of the TOE parts the full input (request), and later receives back the output (reply), exactly as in the standalone configuration. It is an active-active configuration.

In case of distributed configuration, the Trident supports three types of key generation:

1. Non-distributed (symmetric and asymmetric) key generation with mirroring

The key is generated in one of the MPCAs, then is mirrored into the others.

Advantage: providing High Availability (redundancy and fault tolerance).

2. Distributed (symmetric and asymmetric) key generation with a trusted dealer

The key is generated in one of the MPCAs, then the shares of the key are distributed to the other MPCAs.

Advantage: providing secret sharing (a single MPCA never stores the whole key) much faster than without a trusted dealer

3. Distributed asymmetric key generation without a trusted dealer

The MPCAs jointly generate key pairs so that at the end of the generation (1) public key is publicly known, (2) each MPCA holds only a share of the private key and (3) crypto operation will be impossible in the circumstance where less than all MPCAs are present.

Advantage: providing advanced secret sharing (a single MPCA never knew and never knows, neither processes, nor stores the whole key).

Trident ensures the consistency among the MPCAs (eg. their databases, internal states).

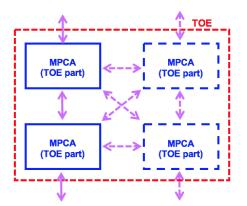


Figure 1.3 TOE in distributed configuration (the number of TOE parts could be 2, 3 or 4)

If some of the n (n=2, 3 or 4) MPCAs become dysfunctional, the remaining intact MPCAs (if there are any) can ensure a limited functionality.

In case of standalone configuration, the Trident consists of only one MPCA, and that alone fulfills the requirements of this Security Target (but of course cannot offer the additional services described in 6.1.4 and 7.1.8).

1.3.3.3.2 High availability functionality

The Trident also supports a high-availability mode. This is an active-passive (or online-standby) configuration and provides one or more fully redundant instance of each active (online) MPCA node, one of which is only brought online when its associated active node fails.

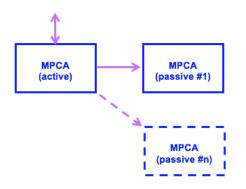


Figure 1.4 TOE in HA configuration (the number of TOE parts could be N x (1, 2, 3 or 4)

1.3.3.3.3 Trusted Update

Trident ensures the authenticity and integrity of software and firmware updates.

1.3.3.3.4 Quantum-resistant public-key cryptographic algorithms

Finally Trident supports one of the "NIST Post-Quantum Cryptography Standardization process third-round candidates": the Kyber key-encapsulation mechanism [Kyber].

1.3.4 Required non-TOE hardware/software/firmware

The following hardware, firmware and software supplied by the IT environment are excluded from

the TOE boundary (see *Figure 1.1*):

- Signer's Interaction Component (SIC) used locally by the signer to communicate with the remote systems.
- Server Signing Application (SSA) that handles communications between SAM in the Trident and SIC in the signer device.
- Signature Creation Application (SCA) that manages the document to be signed and transfers that to the SSA through the SIC.
- External Client Applications (ECAs) which can use the cryptographic services of the Trident, including:
 - Certificate Generation Application (CGA) that issues signer certificates, or
 - o other SAM used by the remote key owner entity for qualified electronic signature, or
 - other applications used by the local key owner entity for qualified electronic signature and electronic sealing operations, time stamp operations, authentication services, etc.
- Standard APIs (e.g. a PKCS#11, OpenSSL API) through which end users can securely access the Trident besides the evaluated CMAPI interface.

1.4 TOE description

Depending on its configuration the Trident consists of one, two, three or four MPCAs. The generic architecture of an MPCA (for all models) is shown in *Figure 1.5*.

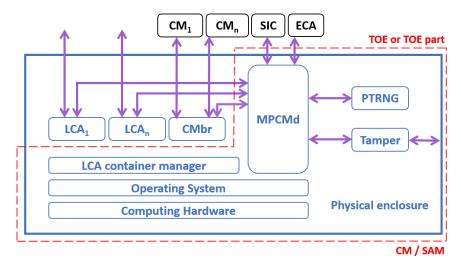


Figure 1.5 MPCA architecture

Physical enclosure: the MPCA is a metal, rack mountable box. Depending on the model:

- Model A11, A21, A31, A33: I4P v7 (see *Figure 1.6*)
- Model B11, B31, B33: I4P v8 (see *Figure 1.7*)
- Model C16: Proteccio (see *Figure 1.8*)

Computing Hardware: a hardware platform for the Operating System.

Operating System: hardened OS

LCA container manager: the service managing the Local Client Applications, which provide isolated execution environments for the LCAs

LCA: Local client applications are embedded application running inside the physical boundary of the MPCA:

- the CMbr is a non-TOE part LCA,
- other LCAs (LCA₁, LCA_n in *Figure 1.5*) are also non-TOE parts.

LCAs can use cryptographic services/functions provided by MPCMd only through the same API which is enable for all ECAs.

CMbr: Embedded application which transfers the PKCS#11 commands from MPCMd to an external Crypto Module (configured to be used, if there is any). External Crypto Module is not part of the TOE evaluated/certified configuration. Consequently, CMbr is not TOE part..

ECA: External client applications communicate remotely with the TOE through a network connection.

MPCMd: Multi-party Cryptographic Module daemon (also called Multi-party Cryptographic Module or MPCM) provides cryptographic services/functions for the LCAs and the ECAs. In case of the distributed configuration, the more MPCMd jointly provide the CM functionality.

SAM functionality and SAD (see *Figure 1.2*): Signature Activation Module functionality and the Signature Activation Protocol (SAP), using the Signature Activation Data (SAD) from a remote signer to activate the corresponding signing key is also implemented by MPCMd. In case of the distributed configuration, the more MPCMd jointly provide the SAM functionality.

PTRNG: depending on the model:

• Model A33, B33:

SE050: TÜV Rheinland Nederland B.V. Certification Report JCOP 4 P71, NSCIB-CC-180212-CR4-1.0 and Certificate report - BSI-DSZ-CC-1136-2021 for NXP Smart Card Controller N7121 with IC Dedicated Software and Crypto Library (R1/R2) from NXP Semiconductors Germany GmbH

• Model A11, A21, A31, B11, B31:

IDPrime 940: the Infineon chip SLE78CLFX400VPHM with IDPrime 940 Smart Card. This chip has a Common Criteria EAL 5 augmented by ALC_DVS.2, AVA_VAN.5, certification: ANSSI-CC-2018/24

• Model C16:

FPGA has a Common Criteria EAL4 augmented by AVA_VAN.5, certification:

Security Target: TrustWay PROTECCIO ST, v1.5, PCA4_0003_CIB_Security Target_EN

Certificate Report: Rapport de certification ANSSI-CC-2016/07,

Maintenance of the certification: 1219/ANSSI/SDE - HSM TrustWay Proteccio, Version V162-X163

In case of this model the fulfillment of the following SFRs are confirmed by the certificate of the FPGA:

- FCS_RNG.1 (FCS_RND.1 in the TrustWay PROTECCIO ST)
- FPT_PHP.1 (FPT_PHP.2 in the TrustWay PROTECCIO ST)
- FPT_PHP.3 (FPT_PHP.3 in the TrustWay PROTECCIO ST).¹

Tamper: A component for detecting different tamper events. Depending on the model:

- Model A11, B11: TDM architecture type v1,
- Model A21: TDM architecture type v2,
- Model A31, A33, B31, B33: TDM architecture type v3.
- Model C16: FPGA

CM: The Cryptographic Module component of the Trident.

1.4.1 The physical scope of the TOE

The evaluated configuration of the Trident includes the following items:

• one, two, three or four MPCAs, and

¹ As FPT_PHP.2 is hierarchical to FPT_PHP.1, it can be seen that the previous certification of the FPGA provides an equivalent assurance guarantee for the affected SFRs.

- one CD with the needed guides in PDF format, which provides guidance on the evaluated configuration and refers the reader to the relevant product guides to enable him to install and operate the Trident correctly:
 - Trident Administrators' Guide CM and SAM (configuring and administering the MPCMd) [Trident-ADMG],
 - Trident Developers' Guide CMAPI and SAP (using the externally and internally available CMAPI and externally available SAP) [Trident-DEVG],



Figure 1.6 Physical appearance of an MPCA (models: A11, A21, A31, A33)²



Figure 1.7 Physical appearance of an MPCA (models: B11, B31, B33)²



Figure 1.8 Physical appearance of an MPCA (model:C16)²

An MPCA is a tamper protected hardware, which itself consist of different hardware and software components in a closed and sealed, rack mountable, metal box, plus its external power supply or supplies and the needed power cables. All MPCAs include the following items:

a metal, rack mountable box, internal or external power supply unit (see Table 1.1)

physical interfaces and the internal hardware (see Table 1.1)

the internal software (in all models):

- hardened OS,
- limited shell,
- Multi-Party Cryptographic Module (in case of distributed configuration, the n (n=2, 3 or 4)

² Note: as the hardware outlook is customizable on the customer's request, the color of the device (including the LCD screen) may differ from what is shown in the picture.

MPCAs jointly provide the CM functionality),

- Signature Activation Module local client application (in case of distributed configuration, the n (n=2, 3 or 4) SAM LCAs jointly provide the SAM functionality),
- OpenSSL v3.0.3, which performs the TLS protocol and all non-distributed cryptographic functions, supports distributed cryptographic functions, and provides base functions for DRNG,
- others LCAs (non-TOE parts).

The following table summarizes the differences between TOE models.

model	A11	A21	A31	A33	B11	B31	B33	C16
Hardware					·			
Hardware enclosure	I4P v7	I4P v7	I4P v7	I4P v7	I4P v8	I4P v8	I4P v8	Proteccio
Battery LED	yes	yes	yes	yes	integrated	integrated	integrated	no
Replaceable battery type	-	1 x 14500	1 x 14500	1 x 14500	-	2 x 18650	2 x 18650	-
LCD	yes	yes	yes	yes	yes	yes	yes	no
Power plug	24V LEMO	24V LEMO	24V LEMO	24V LEMO	24V DC barrel	24V DC barrel	24V DC barrel	230V C13
Cooling	passive	passive	passive	passive	passive	passive	passive	active
Height	1.5U	1.5U	1.5U	1.5U	1.5U	1.5U	1.5U	2U
Tamper de								- PDC 4
Case opening	electrical circuit	TDM	TDM	TDM	electrical circuit	TDM	TDM	FPGA
Temperature monitor	OS	TDM	TDM	TDM	OS	TDM	TDM	FPGA
Voltage monitor	OS	TDM	TDM	TDM	OS	TDM	TDM	FPGA
TDM HW/	FW							
TDM architecture type	1	2	3	3	1	3	3	n/a
Physical Tr	ue Random	Generator						
PTRNG	IDPrime 940	IDPrime 940	IDPrime 940	SE050	IDPrime 940	IDPrime 940	SE050	FPGA
Additional	software				1	11		
LCD manager LCA	yes	no	yes	yes	yes	yes	yes	no

Table 1.1 The differences between TOE models

The developer uses contracted distribution service to ship the TOE to its customer. Delivery steps taken when shipping to customers:

• A TOE ("system" type stored item) with "ready" state is selected from the storage (if it is a new order fulfillment than it is a "new" or if it was serviced than it is a "used" system).

- The TOE is moved into its shipment box, sealed using security tape and labelled.
- Contracted distribution service is ordered with insurance covering the value of the TOE
- Customer is informed about the shipment information including the serial numbers of the tamper evident seals, the serial number of the TOE, initial admin credentials, as well as the steps to be taken when the shipment arrives.
- Contracted distribution service ships the TOE to the customer.
- Customer checks the tamper evident seals on the shipment box.
- If shipment box was not physically tampered with then customer unpacks and checks the tamper evident seals and cables on the TOE.
- If the TOE was not physically tampered with then customer starts the TOE and checks the version information and the serial number shown on the screen.
- Customer checks the TOE version information and the serial number with the information he/she received earlier.
- Customer prints and fills the acceptance checklist received earlier, signs it and sends it back to I4P upon which the customer gets registered for guarantee and flaw remediation.
- If any of the tamper seals, version information and serial number control show a tamper event, customer contacts I4P for discussing further steps, which may include sending back the TOE for inspection.

1.4.2 The logical scope of the TOE

1.4.2.1 CM functionality

Roles and available functions

The CM (i.e. CM functionality of the Trident) maintains the following roles, associating users with roles:

- Administrator, a privileged subject who can perform CM specific management operations, through a local console or the externally available CMAPI, including the following:
 - Create_New_Administrator (creating a new account with security attributes for an Administrator). Creating the initial (first) Administrator requires entering an installation code.
 - Public asymmetric key export (using a PKCS#10 or a CMC ([RFC 2797]) certificate request for exporting the public asymmetric key components).
 - Unblocking (unblocking access to a blocked key)
 - Modifying attributes of keys (Key Usage),
 - Audit data export/deletion (exporting and deleting the local audit file and the ErrorLog)
 - Backup and restore functions (restore function is under dual control).
- Key User, a normal, unprivileged subject who can invoke operations on a key according to the authorisation requirements for the key. This role acts through a local client application or through an external client application.
- Local Client Application, application running inside the physical boundary of the MPCA.

• External client application, application communicating remotely with one of the MPCA through a network connection.

Authentication and Authorisation

The CM uses a common method for identification and authentication in case of each role: a unique user identifier (sent by the user during authentication) + (static password and/or TOTP or JWT). The static password is checked against the RAD (salted, hashed and encrypted password) stored in the user's account as a security attribute. The TOTP is checked using 256 bits long shared secret,

The CM blocks the account after a predefined number of consecutive failed authentication attempts, where these administrator configurable numbers can be different for each role.

Before using a secret key in a cryptographic operation an authorisation or a re-authorisation as a user of the key is always required. The CM blocks the secret key after a predefined number of consecutive failed authorisation attempts.

Key Security

The CM ensures the security of its keys for their whole lifecycle. The generic key lifecycle includes the methods by which a key may arrive in the Trident (import, generation or restore from backup), resulting in binding of a set of attributes to the key, storage of the key, and finally the ways in which a stored key may then be processed (export, use in a cryptographic function, backup, destruction).

Key export/import

The CM does not provide facilities to export or import Assigned keys.

The CM allows import and export of secret (non-Assigned) keys only in encrypted form.

Public keys may be imported and exported in a manner that protects the integrity of the data during transmission.

Key generation

The CM generates different types of keys for its supported cryptographic operations:

- RSA key pairs for end users (with key lengths of 2048, 3072, 4096, 6144 bits),
- ECC key pairs for end users (Elliptic Curves with key lengths of 224, 233, 239, 256, 272, 283, 304, 320, 359, 368, 384, 409, 431, 512, 521, 571 bits),
- SPHINCS+, NTRU, Kyber post-quantum key pairs for end users,
- infrastructural RSA key pairs (2048 bits) for internal security mechanisms,
- AES keys (256 bits) for file and record encryption/decryption,
- AES (128, 192, 256 bits), 3DES (192 bits), ARIA (128, 192, 256 bits) and SEED (128 bits) keys for end users,
- shared secrets (256 bits) for TOTP,
- master secrets (384 bits) for TLS.

The CM uses approved standards for key generation.

The security attributes of the newly generated keys have restrictive default values.

The generation of all keys (including all shares of the private keys and of the pre-generated prime numbers) based on an appropriate hybrid deterministic random number generator, whose internal state uses a physical true RNG as a random source.

Key restore from backup

The CM provides a function to restore secret keys from backup.

Only two Administrators are able to perform the restore function (dual control).

In the backups, all data (including keys, key attributes, authentication data) are signed and encrypted. Consequently, any restore operation preserves their integrity (including the binding of each set of attributes to its key) and confidentiality.

Binding of a set of attributes to the key

The CM binds the following set of attributes to the Key User's keys, which determine their use:

Attribute	Description	Initialisation/Modification
Key ID key identifier	uniquely identifies the key within the system of which the CM is a part.	Initialised by generation process Cannot be modified
Owner ID	identifies the Key User(s) who own(s) the key or key parts.	Initialised by generation process Cannot be modified
Кеу Туре	identifies the type of the key (e.g. AES or RSA)	Initialised by generation process Cannot be modified
Authorisation Data	Value of data that allows a secret key to be used for cryptographic operations. The CM does not store the value of the Authorisation data, but uses it for encrypt/decrypt (share of) the key.	Initialised by authenticated Key User Modified only when modification operation includes successful validation of current (pre- modification) authorisation data
Re-authorisation conditions	The constraints on uses of the key that can be made before reauthorisation, and which determine whether a subject is currently authorised to use a key.	Initialised by generation process Cannot be modified
Key Usage	The cryptographic functions that are allowed to use the key	Initialised by creator during generation Cannot be modified
Assigned Flag	indicates whether the key has currently been assigned. For an Assigned Key, its authorisation data can only be changed on successful validation of the current authorisation data – it cannot be changed or reset by an Administrator – and the re-authorisation conditions and key usage attributes cannot be changed. Allowed values are 'assigned' and 'non-assigned'.	Initialised by generation process Cannot be modified
Uprotected Flag	 indicates whether the stored key is protected only with an infrastructural key, or additionally with a password established by the Key User (key's owner). This flag is initialised by key generation process, setting its value to "no". When the Key User establishes his/her Authorisation Data, the value of this flag is set to "yes". 	Initialised by generation process For an Assigned Key: modified only when the Key User establishes his/her Authorisation Data For a non-Assigned Key: modified only by Key User

Description	Initialisation/Modification
indicates whether the key is in operational state.	Initialised by generation process
This flag is initialised by key generation process to "non- operational". A key can be used for cryptographic operations only in "operational" state. Only the Key User (key's owner) is able to change the value of this flag from "non-operational" to "operational" and vice versa.	Can be modified only by Key User
is a digital signature created by an infrastructural key for key data record which contains the key and its attributes	Cannot be modified by users (maintained automatically by TSF)
indicates whether the key is generated, stored and used by the TOE itself (default) or by an external CM ³	Initialised by creator during generation Cannot be modified
	indicates whether the key is in operational state. This flag is initialised by key generation process to "non- operational". A key can be used for cryptographic operations only in "operational" state. Only the Key User (key's owner) is able to change the value of this flag from "non-operational" to "operational" and vice versa. is a digital signature created by an infrastructural key for key data record which contains the key and its attributes indicates whether the key is generated, stored and used by

Storage of the key

The CM protects the integrity of keys and their attributes:

- All stored data records (including keys with their security attributes) have a "record signature" element which is a PKCS#1 RSA signature with an infrastructural key.
- Before any use of a key a signature verification is performed for its "record signature".
- Upon detection of a data integrity error, the CM prohibits the use of the altered data and notifies the error to the user.

The CM protects the confidentiality of secret keys and their sensitive attributes:

- All stored secret keys and all sensitive key attributes are encrypted with an infrastructural key.
- The CM explicitly denies the access to the plaintext value of any secret key (neither directly nor through intermediate values in an operation).

Key export

The CM controls the key export:

- only authorized Administrators are able to perform key export,
- only non-Assigned keys are allowed to export,
- only keys with "Export Flag"="exportable" are allowed to export.

The CM protects the confidentiality of secret keys during export:

- key export requires a secure channel,
- key export is allowed only in encrypted form.

Key usage

An authorisation is required before use of a key and the key can only be used as identified in its Key Usage attribute.

In addition, the initial authorisation, a re-authorisation is required depending the re-authorisation conditions such as expiry of a time period or number of uses of a key, or after explicit rescinding of

³ Using external CM is not part of the TOE evaluated/certified configuration.

previous authorisation.

The CM protects the authorisation data: minimizes the time that authorisation data is held; stores only in RAM; zeroises before deallocation.

The CM blocks the access to a key on reaching an authorisation failure threshold. Only an administrator is able to unblock a key, but the unblocking process does not itself allow the keys to be used. Unblocking access to a key does not allow any subject other than those authorised to access the key at the time when it was blocked.

cryptographic operations	cryptographic algorithms	cryptographic key sizes	applicable standards	supported operations
creation/ verification of digital signatures/seals	RSASSA-PKCS1- v1_5, RSASSA-PSS	2048, 3072, 4096, 6144 bits	[TS 119312], [PKCS #1], [FIPS 186-5]	local signing, remote server signing, verification
creation/ verification of digital signatures/seals	SPHINCS+ Signature Generation/ Verification	1024, 2048 bits	[SPHINCS+]	local signing, remote server signing, verification
creation/ verification of digital signatures/seals	ECDSA	224, 233, 239, 256, 272, 283, 304, 320, 359, 368, 384, 409, 431, 512, 521, 571 bits (all elliptic curves identified in Table 1.4)	[SEC 2], [X9.62], [FIPS 186-5], [RFC5639]	local signing, remote server signing, verification
creation/ verification of digital signatures/seals	Schnorr	224, 233, 239, 256, 272, 283, 304, 320, 359, 368, 384, 409, 431, 512, 521, 571 bits (all elliptic curves identified in Table 1.4)	[FIPS 186-5] [Schnorr]	local signing, remote server signing, verification
cryptographic hash function	SHA-256, SHA-384, SHA-512	none	[TS 119312], [FIPS 180-4]	TLS protocol, signing a log or a database record or a stored file, generating or checking the integrity protection data
cryptographic hash function	SHA3-256, SHA3-384, SHA3-512	none	[FIPS 202]	
keyed-hash message authentication	HMAC_SHA-256 HMAC_SHA-384 HMAC_SHA-512 HMAC_SHA3-256 HMAC_SHA3-384 HMAC_SHA3-512	128/192/256 bits message digest sizes: 256/384/512 bits	[RFC 2104] [FIPS 198-1]	TLS protocol, PBKDF2 key derivation HKDF key derivation
cipher-based message authentication	AES-CMAC 3DES-CMAC ARIA-CMAC	128, 192, 256 bits 192 bits 128, 192, 256 bits	[SP800-38B] [SP800-38B] [RFC 5794]	TLS protocol, PBKDF2 key

The CM supports different approved algorithms for different purposes identified in the Table 1.3.

cryptographic operations	cryptographic algorithms	cryptographic key sizes	applicable standards	supported operations
code	SEED-CMAC	128 bits	[RFC 4493]	derivation
encryption and decryption	AES (in CBC, CCM, CFB1, CFB8, CFB, CTR, ECB, GCM, OFB, XTS mode)	128, 192, 256 bits	[FIPS 197], [SP800-38A]	data encrypting/decrypting TLS protocol, SAP protocol, writing/reading a stored file or data record
encryption and decryption	3DES (in ECB, CBC, CFB1, CFB8, CFB, OFB mode)	192 bits	[SP800-38A]	data encrypting/decrypting
encryption and decryption	ARIA (in ECB, CBC, CCM, CFB1, CFB8, CFB, OFB, CTR, GCM mode)	128, 192, 256 bits	[RFC 5794]	data encrypting/decrypting
encryption and decryption	SEED (in ECB, CBC, CFB, OFB mode)	128 bits	[RFC 4269]	data encrypting/decrypting
secure messaging - encryption and decryption	RSAES-PKCS1-v1_5	2048 bits	[PKCS#1]	TLS protocol, SAP protocol, wrapping/unwrapping the AES/3DES keys
key derivation	PBKDF2	length of password	[PKCS#5]	encrypting passwords, deriving key encryption keys
key derivation	Balloon	length of password	[Balloon]	password-hashing using as key derivation during the key import
key derivation	HKDF	length of input keying material	[RFC5869]	key derivation during the key import
TOTP verification	НОТР	256 bits	[RFC4226], [SP800-90A]	using for HOTP
JWT verification	ECDSA RSASSA-PKCS1-v1_5	256, 384, 521 bits (ES256. ES384, ES512) 2048, 3072, 4096, 6144 bits (RSA256, RSA384, RSA512)	[RFC 7515], [RFC 7518], [RFC 7519]	token verification
cryptographic support for one- time password (TOTP verification)	НОТР	256 bits	[RFC4226], [RFC6238]	possession-based authentication of the Signer

cryptographic operations	cryptographic algorithms	cryptographic key sizes	applicable standards	supported operations	
random number generation	CTR_DRBG	x bytes	[SP800-90A]	genaration of keys, IVs, session IDs, salt	
key exchange	ECDH	224, 233, 256, 283, 384, 409, 521, 571 bits (elliptic curves: secp224k1, secp224r1, secp256k1, secp256r1, secp384r1, secp521r1, sect233k1, sect239k1, sect283k1, sect409k1, sect571k1, sect233r1, sect283r1, sect409r1, sect571r1)	[SP800-56A]	key exchange	
key encapsulation	NTRU, Kyber		[Kyber]	key exchange	
hybrid	(RSA, AES),	see the follo	wing rows in this	table:	
encryption(RSA, 3DES)secure messaging – encryptionand decryption(RSA, ARIA),encryption and decryption(RSA, SEED)encryption and decryption		and	/		
hybrid	(EC, PBKDF2, AES),	see the follo	wing rows in this	table:	
encryption	(EC, PBKDF2, 3DES)	key ex	xchange (ECDH),		
and decryption	(EC, PBKDF2, ARIA)	key	key derivation and		
	(EC, PBKDF2, SEED)	message encryption and de	cryption (AES, 3I	DES, ARIA or SEED)	

Table 1.3 Supported cryptographic operations and algorithms

Table 1.4 identifies the supported Elliptic Curves⁴:

[SEC 2] [RFC4492]	[SP800-56A] [FIPS 186-5]	[X9.62]	[RFC5639]	Prime/ Binary Fields	distributed private key is supported
secp224k1				Prime	yes
secp224r1	P-224			Prime	yes
			brainpoolP224r1	Prime	yes
			brainpoolP224t1	Prime	yes
sect233k1				Binary	no
sect233r1				Binary	no
sect239k1				Binary	no
		prime239v1		Prime	yes
		prime239v2		Prime	yes
		prime239v3		Prime	yes
		c2tnb239v1		Binary	no
		c2tnb239v2		Binary	no
		c2tnb239v3		Binary	no

⁴ Cryptographic operations using brainpool elliptic curves are implemented using OpenSSL module in non-FIPS Mode.

[SEC 2] [RFC4492]	[SP800-56A] [FIPS 186-5]	[X9.62]	[RFC5639]	Prime/ Binary Fields	distributed private key is supported
secp256k1				Prime	yes
secp256r1	P-256	prime256v1		Prime	yes
			brainpoolP256r1	Prime	yes
			brainpoolP256t1	Prime	yes
		c2pnb272w1		Binary	no
sect283k1	K-283			Binary	no
sect283r1	B-283			Binary	no
		c2pnb304w1		Binary	no
			brainpoolP320r1	Prime	yes
			brainpoolP320t1	Prime	yes
		c2tnb359v1		Binary	no
		c2pnb368w1		Binary	no
secp384r1	P-384			Prime	yes
			brainpoolP384r1	Prime	yes
			brainpoolP384t1	Prime	yes
sect409k1	K-409			Binary	no
sect409r1	B-409			Binary	no
		c2tnb431r1		Binary	no
			brainpoolP512r1	Prime	yes
			brainpoolP512t1	Prime	yes
secp521r1	P-521			Prime	yes
sect571k1	K-571			Binary	no
sect571r1	B-571			Binary	no

Table 1.4 Supported Elliptic Curves

Key backup

The CM provides a function to backup the TOE, thus the stored secret keys.

Only Administrators are able to perform the backup function. All backups are signed, Consequently, any backup preserves their integrity (including the binding of each set of attributes to its key). All backups are encrypted. Consequently, any backup preserves their confidentiality.

Key destruction

All secret keys and all authorization data are zeroised (with physically overwriting) at the end of their lifecycle or after they have been deallocated.

TSF data protection

The CM ensures the security of its TSF data, implementing self-tests, and providing secure failure and tamper protection capability.

Self-tests

The CM provides a suite of self-tests, which check and demonstrate the correct operation of the CM security functionality. The CM implements these self-tests:

- during initial start-up (including software/firmware integrity test, cryptographic algorithm tests and random number generator tests),
- periodically during normal operation (e.g. checking the environmental resources, checking whether the environmental conditions (including temperature and power) are outside normal operating range),

- at the request of the Administrator (software/firmware integrity tests),
- at the conditions (e.g. pair-wise consistency tests during the asymmetric key pair generation)

Each MPCA performs the same self-tests, but at different times.

Secure failure

In case of critical failures, the CM enters a secure error state, in which it no more services its end users, but only performs infrastructural services. These critical errors include but are not limited to the following: self-test fails, environmental conditions are outside normal operating range, failures of critical TOE hardware components (including the RNG) occur.

Tamper protection

The CM implements a tamper detection security function:

- The MPCAs are protected by using uniquely identifiable tamper-evident seals and an appropriate physical design that allows the Administrator to verify the physical integrity of the MPCAs as part of a routine inspection procedure.
- This requires regular visual inspection of the MPCAs for signs of tamper at a frequency determined by the risk assessment of the specific operational environment.

The CM has a tamper resisting architecture:

- All shares of the secret keys and all sensitive key attributes stored permanently in the CM are encrypted with an infrastructural key.
- Authorisation data are not stored permanently in the TOE.

The CM implements a tamper response security mechanism:

- Tamper response is based on active protection of the MPCA. It is a combination of tamper sensors, temperature and voltage monitor.
- If any MPCA detects a physical tampering (eg. removing the cover of the closed physical enclosure) the CM enters a Tamper state.
- A result of the entering the Tamper state:
 - o all processing of end users' requests is halted,
 - all authentication and authorization data, all key shares and all sensitive key attributes stored temporarily in RAM are immediately zeroized with physically overwriting,
 - the internal state of the DRNG is zeroized with the uninstantiate function.
- If the CM is in Tamper state, the CM does not perform any cryptographic operation and does not respond to any user request.

Audit

The CM audits all security related events. The audit records do not include any data which allow to retrieve sensitive data.

Every audit record includes the time of the event, subject identity (if applicable) and a human readable descriptive string about the related event. The CM detects unauthorised modification (including deletion and insertion) to the stored audit records in the audit trail.

Every block of audit record includes a serial number, a reliable time stamp (date and time of the event), an identifier of the related MPCA, and are signed with an infrastructural key.

The CM automatically transfers the blocks of audit records to an external audit server. If the transfer of an audit block has failed, the CM temporarily accumulates audit blocks locally in an audit directory, and periodically retries the transfer to the external audit server.

If the audit sub-system doesn't work for a reason, a special file (ErrorLog) is created and the audit records are appended to it while the system shuts down.

When local audit storage exhaustion is detected, the CM requires the local audit file to be successfully exported and deleted before allowing any other security related actions.

Only the Administrator is able to export and delete the local audit file and the ErrorLog.

Trusted communication

The CM implements and enforces:

- a secure channel based on TLS protocol, for communication with Administrators (through the SSA) and ECAs,
- a secure channel based on SSH protocol, for communication with Administrators (using the console command interface in the provided limited shell),
- a direct channel for communication with Administrators (using the console command interface with a physical keyboard),

The internal communication among different CM parts (among MPCAs) is also protected by TLS protocol.

MPCM is located within the physical boundary of the same hardware appliance then the communication between them is a trusted communication (the trusted path may be mapped to the physical configuration).

Optional using of external CMs

The CM functionality of the Trident allows to use external Cryptographic Modules (based on a configuration parameter). This configuration parameter can be set during production and cannot be modified. Using external Cryptographic Modules is not part of the TOE evaluated/certified configuration.

If a key initialised by creator during generation other than 'default', the CM functionality does not perform cryptographic operations, but invokes the external CM with appropriate parameters whenever a cryptographic operation is required.

This invocation is performed through a Local Client Applications (CMbr on *Figure 1.4*) using Standard PKCS#11 API.

1.4.2.2 SAM functionality

Roles and available functions

The SAM (i.e. SAM functionality of the Trident) maintains the following roles:

- Privileged User, who can perform SAM specific operations, through a local console or the externally available CMAPI, including the following:
 - Create_New_Signer (creating a new account with security attributes for a Signer),
 - Signer_Maintenance (e.g. deleting a Key_Id from the Signer's account),

- Create_New_Privileged_User (creating a new account with security attributes for a Privileged User). Creating the initial (first) Privileged User requires entering an installation code,
- SAM_Maintenance (creating and modifying the SAM configuration data record and SAM configuration file),
- Backup and Restore functions (Restore function is under dual control),
- Signer Key Pair Generation (have the CM generate a new asymmetric key pair and assigning it to a Signer's account).
- Signer, who communicates remotely with the SAM (invoking different SAP commands), and is able to perform the following operations:
 - Signer Key Pair Generation Request (requesting a new signing asymmetric key pair generation and assigning it to his/her account),
 - o ChKeyPwd (establishing or modifies the key Authorisation Data for his/her key),
 - Signing (utilizing his/her signing key in the CM, transmitting the required data, including the unique user ID, two different authentication factors, the key ID, the key Authorisation Data and one or more DTBS/R),
 - Signer_Maintenance (deleting a Key_Id from his/her account and querying the security attributes of his/her account).

Authentication

For the Privileged Users, the SAM uses the same identification and authentication method as the CM: a unique user identifier and a static password and/or a TOTP. For the Signers, the SAM requires both authentication factors: a password (knowledge-based factor) and a TOTP (possession-based factor).

The authentication may be carried out by a delegated party.

Cryptographic Support

The SAM does not perform cryptographic operations for its users: especially it does not generate/store/destruct, export/import, backup/restore, or use user key.

The SAM invokes the internal CM with appropriate parameters whenever a cryptographic operation for the Signer is required.

The SAM uses different infrastructural keys to protect its stored files and database records, and data transmitted or received via communication channels.

Audit

The SAM audits all security related events. The audit records do not include any data which allow to retrieve sensitive data.

The SAM's audit functionality is the same as the CM's.

Trusted communication

The SAM implements and enforces:

• a secure channel based on TLS protocol, for communication with Privileged Users (through the SSA),

- a secure channel based on SSH protocol, for communication with Privileged Users (using the console command interface in the provided limited shell),
- a secure channel based on the proprietary SAP protocol,
- a direct channel for communication with Privileged Users (using the console command interface with a physical keyboard).

The internal communication among different SAM parts (among MPCAs) is also protected by TLS protocol.

The communication between SAM and Signer based on a proprietary Signature Activation Protocol. The SAP is protected against replay, bypass and forgery attack, using a nonce, a time stamp and a shared secret. The SAP provides confidentiality and integrity protection for all transmitted data, including the authentication and authorization data and DTBS/R(s).

Using the SAM functionality is optional: the SAM functionality of the Trident can also be performed by an External Client Application, using CM APIs (see *Figure 1.1*).

1.4.2.3 Distributed functionality

In case of distributed configuration, the Trident consists of n (n=2, 3 or 4) separate TOE parts (MPCAs) to operate as a logical whole in order to fulfill the requirements of this Security Target. This security function based on the distributed structure of the Trident ensures the following:

- Distributed cryptography,
- Secret sharing,
- Consistency protection,
- Fault tolerance.

A TOE in standalone configuration can be extended to distributed configuration by adding and configuring one more MPCAs to the standalone one. A distributed configuration can also be extended by adding more MPCAs, until the maximum of 4 MPCAs is reached. Although unlimited MPCAs can be configured to work together, configuration of more than 4 MPCAs were not included in the TOE Evaluation.

Distributed cryptography

Generation of the RSA key pairs (and the pre-generated primes for them) and ECC key pairs for Key Users is not performed in a single MPCA, but in a distributed way. The n (n=2, 3 or 4) MPCAs jointly generate the RSA and ECC key pairs so that at the end of the generation:

- the public key part is publicly known, but
- none of the MPCAs holds the whole private key part, only a share of it.

Similarly, the n (n=2, 3 or 4) MPCAs jointly create the digital signatures/seals (or in case of RSA: decrypt the encrypted messages), using a multi-step signing/decrypting method. Each MPCA computes a partial cryptographic operation with own private key share so that at the end of the operation:

- the result is a standard digital signature/seal (or in case of RSA a decrypted message),
- after signature creation (or in case of RSA message decryption) the shares of the private key remain secret, none of the MPCAs revealed its private shares to the other MPCAs.

The end user's cryptographic keys can be generated in a distributed or in a non-distributed way.

The distributed key generation is implemented both ways, with and without a trusted dealer.

In case of RSA, distributed multi-prime key generation is also supported.

The Key Users can interact with any MPCA (permitted by the configuration of the IT environment, e.g., firewall rules) through the externally available APIs. The distributed operation of the Trident and internal communication among the MPCAs (in order to synchronize their databases) takes place behind the scenes.

Secret sharing

Based on distributed RSA and ECC key pairs generation and distributed cryptographic operation, the Trident achieves a new guarantee for ensuring the sole control of Key User's private keys: a single MPCA never stores the whole private key.

Authentication of the end users is also performed in a distributed way, the n (n=2, 3 or 4) MPCAs jointly authenticate the end users. The n (n=2,3 or 4) MPCAs store shared values for password and TOTP secrets.

Consistency protection

The Trident ensures that TSF data are consistent when they are replicated between TOE parts (MPCAs). When MPCAs are disconnected, the Trident ensures the consistency of the replicated TSF data upon reconnection before processing requests for any secure relevant management or user function. This security function is based on the nested transactions capability of the used database engine (LMDB).

Fault tolerance

In case of distributed configuration, the Trident ensures a fault tolerance capability: if some of the MPCAs becomes dysfunctional (a result of a fatal error or a network unavailability) the other MPCAs (if there are any) can ensure a limited functionality.

The available functions in this case are:

- the following distributed cryptographic services:
 - RSA signature/seal creation,
 - RSA decryption,
 - ECDSA signature/seal creation,
- the following non-distributed cryptographic services:
 - (RSA, ECDSA, Schnorr, SPHINCS+) signature/seal creation,
 - (RSA, ECDSA, Schnorr, SPHINCS+) signature/seal verification,
 - Random number generation,
 - RSA encryption/decryption,
 - AES and 3DES encryption/decryption,
 - Hybrid (RSA, AES), (RSA, 3DES), (EC, AES) and (EC, 3DES) encryption/decryption,
 - Cryptographic hash function,
 - Keyed-hash,

- Key derivation,
- TOTP verification,
- Cipher-based message authentication code operation,
- ECDH key exchange,
- Identification and authentication,
- Audit record protection.

1.4.2.4 High Availability functionality

In case of High Availability configuration, each primary (active) MPCA has a/more fully redundant secondary (passive) MPCA couple(s). One of the secondary MPCAs is only brought online when its associated primary node fails. This security function ensures the following:

• fault tolerance.

1.4.2.5 States and lifecycle stages of the Trident

Figure 1.9 illustrates the different states of an MPCA: Delivered (D), Operational-power_on (O_on), Operational-power_off (O_off), Error (E) and Tampered (T).

The supplier (developer/manufacturer) delivers the Trident (i. e. the one, two, three or the four MPCAs) to the customer in **Delivered state.** In this state, all software and hardware components of the MPCA(s) are installed, pre-configured and initialized. The physical enclosure is closed, and all MPCAs assure active tamper detecting and tamper resistance functionalities. In this state users cannot perform any functions of the Trident described in 1.3.3 and 1.4.2.

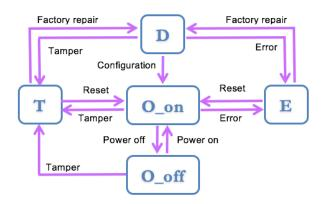


Figure 1.9 Diagram of the different states and state transitions of an MPCA

Powering off an MPCA triggers the transition from **Operational-power_on** state to **Operationalpower_off state**, just like powering on launches the transition from Operational-power_off state to Operational-power_on state.

Detecting a fatal error (according to FPT_FLS.1) triggers the transition from Operational-power_on states to **Error state**. The Error state indicates an appliance malfunction that requires a security log analysis (to determine the reason of the error) and then resetting or repairing of the MPCA.

Detecting a tampering triggers the transition from Operational-power_off and Operationalpower_on states to **Tampered state.** The Tamper state indicates the detection of a physical tampering that requires a deep and wide investigation (including security log analysis) to determine whether an error or a tampering has occurred. Depending on the conclusions, the result could be a resetting, a restoring or a repairing.

In Error and Tampered states users cannot perform any functions of the Trident, except that the Administrator can try to export the local audit and Errorlog file.

If the only MPCA is in Operational-power_on state, users can activate all functions of the Trident.

If all MPCAs are in Operational-power_on state, users can activate all functions of the Trident.

If less than all, but minimum 2 MPCAs are in Operational-power_on state, users can activate the limited functionality of the Trident, which contains almost all functions, except management and key generation functions (see "Fault tolerance" above).

In case of only one MPCA is in Operational-power_on state, only the non-distributed end user services function.

1.4.3 Features and Functions not included in the TOE Evaluation

The Trident is capable of a variety of functions and configurations which are not covered by the PPs that this ST claims conformance to. Although the TOE is capable of these functionalities, the following features have not been examined within the framework of this evaluation:

- building up the system from more than four number of identical MPCAs (n=5, 6, ...),
- features and functions of an LCA other than the SAM,
- general cryptographic functions available through the SAP protocol,
- distributed authentication,
- using external Cryptographic Modules.

2 Conformance claims

2.1 CC conformance claim

This Security Target claims to be Common Criteria Part 2 extended and Common Criteria Part 3 conformant and written according to the Common Criteria version 3.1 R5 [CC1], [CC2] and [CC3].

2.2 PP claim

This Security Target conforms to

- Protection Profile [EN 419221-5] (PP for Trust Service Provider Cryptographic Modules -Part 5) and
- Protection Profile [EN 419241-2] (PP for QSCD for Server Signing).

Both PPs require strict conformance.

2.3 Package claim

This ST conforms to assurance package EAL4 augmented by AVA_VAN.5 and ALC_FLR.3 defined in [CC3].

2.4 Conformance rationale

This ST claims strict conformance to Protection Profiles [EN 419221-5] and [EN 419241-2].

[EN 419221-5] defines the security requirements for cryptographic modules which is intended to be suitable for use by trust service providers supporting electronic signature and electronic sealing operations, certificate issuance and revocation, time stamp operations, and authentication services, as identified in [eIDAS].

[EN 419241-2] defines the security requirements to reach compliance with

Annex II of [eIDAS] assuming use of a cryptographic module conforming to [EN 419221-5]. Consequently, being conformant to [EN 419221-5] and [EN 419241-2] at the same time guarantees the compliance with Annex II of [eIDAS] (REQUIREMENTS FOR QUALIFIED ELECTRONIC SIGNATURE CREATION DEVICES).

PPs [EN 419221-5] and [EN 419241-2] require strict conformance of the ST claiming conformance to these PPs.

The TOE (Trident) type covers the TOE types of the PPs [EN 419221-5] and [EN 419241-2]:

- The SAM module is a software component, which implements the Signature Activation Protocol (SAP).
- The SAM module deployed in a Cryptographic Module (CM).
- Together the SAM and CM are a QSCD.

To demonstrate that strict conformance is met, this rationale shows followings (see: [CC1], 287):

(1) The ST shall contain all threats of the PPs and may specify additional threats.

The Table 2.1 demonstrates that this ST contains all threats of the PPs [EN 419221-5] and [EN 419241-2], and specifies additional threats.

Threat	This ST	[EN 419 221-5]	[EN 419 241-2]
T.KeyDisclose	+	+	-
T.KeyDerive	+	+	-
T.KeyMod	+	+	-
T.KeyMisuse	+	+	-
T.KeyOveruse	+	+	-
T.DataDisclose	+	+	-
T.DataMod	+	+	-
T.Malfunction	+	+	-
T.ENROLMENT_SIGNER_IMPERSONATION	+	-	+

T.ENROLMENT_SIGNER_AUTHENTICATION_DATA_DISCLOSED	+	-	+
T.SVD_FORGERY	+	-	+
T.ADMIN_IMPERSONATION	+	-	+
T.MAINTENANCE_AUTHENTICATION_DISCLOSE	+	-	+
T.AUTHENTICATION_SIGNER_IMPERSONATION	+	-	+
T.SIGNER_AUTHENTICATION_DATA_MODIFIED	+	-	+
T.SAP_BYPASS	+	-	+
T.SAP_REPLAY	+	-	+
T.SAD_FORGERY	+	-	+
T.SIGNATURE_REQUEST_DISCLOSURE	+	-	+
T.DTBSR_FORGERY	+	-	+
T.SIGNATURE_FORGERY	+	-	+
T.PRIVILEGED_USER_INSERTION	+	-	+
T.REFERENCE_PRIVILEGED_USER_AUTHENTICATION_DATA_MODIFICATION	+	-	+
T.AUTHORISATION_DATA_UPDATE	+	-	+
T. AUTHORISATION_DATA _DISCLOSE	+	-	+
T.CONTEXT_ALTERATION	+	-	+
T.AUDIT_ALTERATION	+	-	+
T.RANDOM	+	-	+
T.Inconsistency	+	-	-
T.Intercept	+	-	-
T.Breakdown	+	-	-
T.Update_Compromise	+	-	-

Table 2.1 Threats

(2) The ST shall contain all OSPs of the PPs and may specify additional OSPs.

The Table 2.2 demonstrates that the OSPs in this ST are a superset to the OSPs in the PPs to which conformance is claimed.

Organizational Security Policy	This ST	[EN 419221-5]	[EN 419241-2]
P.Algorithms	+	+	-

P.KeyControl	+	+	-
P.RNG	+	+	-
P.Audit	+	+	-
P.RANDOM	+	+	+5
Р.С. Р.С. К. Р.С. Р.С. К. Р.С. Р.С. Р.С.	+	-	+6
P.BACKUP	+	-	-

Table 2.2 Organizational Security Policies

(3) The ST shall contain all assumptions as defined in the PPs, with two possible exceptions:

- an assumption (or a part of an assumption) specified in the PP may be omitted from the ST, if all security objectives for the operational environment defined in the PP addressing this assumption (or this part of an assumption) are replaced by security objectives for the TOE in the ST;
- a new assumption may be added in the ST to the set of assumptions defined in the PP, if this new assumption does not mitigate a threat (or part of a threat) meant to be addressed by security objectives for the TOE in the PP and if this assumption doesn't fulfil an OSP (or a part of an OSP) meant to be addressed by security objectives for the TOE in the PP;

Table 2.3 demonstrates that the assumptions in this ST are identical to the assumptions in the PPs to which conformance is claimed.

Assumption	This ST	[EN 419221-5]	[EN 419241-2]
A.ExternalData	+	+	-
A.Env	+	+	-
A.DataContext	+	+	-
A.UAuth	+	+	-
A.AuditSupport	+	+	-
A.AppSupport	+	+	-
A.PRIVILEGED_USER	+	-	+
A.SIGNER_ENROLMENT	+	-	+
A.SIGNER_AUTHENTICATION_DATA_PROTECTION	+	-	+
A.SIGNER_DEVICE	+	-	+

⁵ This Organizational Security Policy is covered by P.RNG (OSP for CM)

⁶ P.CRYPTO is an OSP from [EN 419241-2]. Since the SAM is implemented as a local application within the same physical boundary as the CM defined in [EN 419221-5] then objective OT.Algorithm enforces the P.CRYPTO (instead of the objective for the operational environment OE.CRYPTOMODULE_CERTIFIED).

Assumption	This ST	[EN 419221-5]	[EN 419241-2]
A.CA	+	-	+
A.ACCESS_PROTECTED	+	-	+
A.SEC_REQ	+	-	+

Table 2.3. Assumptions

(4) The ST shall contain all security objectives for the TOE of the PPs but may specify additional security objectives for the TOE.

Table 2.4 demonstrates that this ST contains all security objectives for the TOE of the PPs [EN 419221-5] and [EN 419241-2], and specifies five additional security objectives for the TOE.

Security objectives for the TOE	This ST	[EN 419 221-5]	[EN 419 241-2]
OT.PlainKeyConf	+	+	-
OT.Algorithms	+	+	-
OT.KeyIntegrity	+	+	-
OT.Auth	+	+	-
OT.KeyUseConstraint	+	+	-
OT.KeyUseScope	+	+	-
OT.DataConf	+	+	-
OT.DataMod	+	+	-
OT.ImportExport	+	+	-
OT.Backup	+	+	-
OT.RNG	+	+	-
OT.TamperDetect	+	+	-
OT.FailureDetect	+	+	-
OT.Audit	+	+	-
OT.SIGNER_PROTECTION	+	-	+
OT.REFERENCE_SIGNER_AUTHENTICATION_DATA	+	-	+
OT.SIGNER_KEY_PAIR_GENERATION	+	-	+
OT.SVD	+	-	+
OT.PRIVILEGED_USER_MANAGEMENT	+	-	+
OT.PRIVILEGED_USER_AUTHENTICATION	+	-	+

Security objectives for the TOE	This ST	[EN 419 221-5]	[EN 419 241-2]
OT.PRIVILEGED_USER _PROTECTION	+	-	+
OT.SIGNER_MANAGEMENT	+	-	+
OT.SAD_VERIFICATION	+	-	+
OT.SAP	+	-	+
OT.SIGNATURE_AUTHENTICATION_DATA_PROTECTION	+	-	+
OT.DTBSR_INTEGRITY	+	-	+
OT.SIGNATURE_INTEGRITY	+	-	+
OT.RANDOM	+	-	+7
OT.SYSTEM_PROTECTION	+	-	+
OT.AUDIT_PROTECTION	+	-	+
OT.SAM_Backup	+	-	-
OT.TSF_Consistency	+	-	-
OT.PROT_Comm	+	-	-
OT.Availability	+	-	-
OT.Updates	+	-	-

Table 2.4 Security	objectives fo	r the TOE
--------------------	---------------	-----------

- (5) The ST shall contain all security objectives for the operational environment as defined in the PP with two exceptions:
 - may specify that certain objectives for the operational environment in the PP are security objectives for the TOE in the ST. This is called re-assigning a security objective. If a security objective is re-assigned to the TOE, the security objectives rationale has to make clear which assumption or part of the assumption may not be necessary anymore;
 - may specify additional objectives for the operational environment, if these new objectives do not mitigate a threat (or part of a threat) meant to be addressed by security objectives of the TOE in the PP and if these new objectives do not fulfil an OSP (or a part of an OSP) meant to be addressed by security objectives of the TOE in the PP.

Table 2.5 shows that the security objectives for the operational environment in this ST include all security objectives for the operational environment of the PPs [EN 419221-5] and [EN 419241-2].

⁷ This security objective is covered by OT.RNG (security objective for CM).

Security objectives for the operational environment	This ST	[EN 419 221-5]	[EN 419 241-2]
OE.ExternalData	+	+	-
OE.Env	+	+	+
OE.DataContext	+	+	-
OE.Uauth	+	+	-
OE.AuditSupport	+	+	-
OE.AppSupport	+	+	-
OE.SVD_AUTHENTICITY	+	-	+
OE.CA_REQUEST_CERTIFICATE	+	-	+
OE.CERTIFICATE_VERFICATION	+	-	+
OE.SIGNER_AUTHENTICATION_DATA	+	-	+
OE.DELEGATED_AUTHENTICATION	+	-	+
OE.DEVICE	+	-	+
OE.CRYPTOMODULE_CERTIFIED	+	_	+8
OE.TW4S_CONFORMANT	+	-	+

Table 2.5 Security objectives for the operational environment

(6) The ST shall contain all security functional requirements (SFRs) and security assurance requirements (SARs) in the PP, but may claim additional or hierarchically stronger SFRs and SARs.

The SFRs specified in this ST include:

- all SFRs specified in [EN 419221-5],
- all SFRs specified in [EN 419241-2], except for the following SFRs:
 - FCS_RNG.1. (Since the SAM is implemented as a local application within the same physical boundary as the CM, and CM includes FCS_RNG.1, according to the Application Note 39 in [EN 419241-2]) it is acceptable).
 - FPT_PHP.1 and FPT_PHP.3 (The SAM is implemented as a local application within the same physical boundary as the CM, and the CM already provides a tamper-resistant environment. According to the Application Note 69 in [EN 419241-2]) it is acceptable.)

Additional SFRs of this ST ensure:

• a separate backup and restore functions for SAM local client application

⁸ OE.CRYPTOMODULE_CERTIFIED requirement for the SAM is accomplished because this ST claims to be strictly conformant also to the PP [EN 419 221-5]. (see Application Note 36)

(FDP_ACC.1/SAM Backup, FDP_ACF.1/SAM Backup)

- trusted path (a secure channel based on SSH protocol), for communication with Administrators, using the console command interface (FTP_TRP.1/Admin),
- mutual trusted acknowledgement between separate TOE parts (FPT_SSP.2),
- the consistency of TSF data replicated between separate TOE parts (FPT_TRC.1),
- the protection of communication channels between separate TOE parts (FPT_ITT.1),
- in case of distributed configuration a degraded fault tolerance capability if one of the MPCAs becomes dysfunctional (FRU_FLT.1),
- in case of High Availability configuration a complete fault tolerance capability if the active (primary) MPCA node fails (FRU_FLT.2),
- Kyber-based key generation and key-encapsulation mechanism (FCS CKM.2),
- remote and local trusted update (FPT_TUD_EXT.1, FTP_TRP.1/Trusted Update, FMT_MOF.1 /ManualUpdate).

Additional SFR iterations of this ST are consequences of [EN 419221-5] PP's expectations (see [EN 419221-5] Application Notes 12 and 14):

- FCS_CKM.1/RSA_d_key_gen
- FCS_CKM.1/RSA_dtd_key_gen
- FCS_CKM.1/RSA_mp_key_gen
- FCS_CKM.1/RSA_nd_key_gen
- FCS CKM.1/EC d key gen
- FCS CKM.1/EC nd key gen
- FCS_CKM.1/AES_key_gen
- FCS_CKM.1/3DES_key_gen
- FCS_CKM.1/ARIA_key_gen
- FCS_CKM.1/SEED_key_gen
- FCS_CKM.1/TLS_key_gen
- FCS_CKM.1/TOTP_shared secret
- FCS_CKM.1/SPHINCS+_key_gen
- FCS_CKM.1/Kyber
- FCS_COP.1/RSA_d_digsig
- FCS_COP.1/RSA_nd_digsig
- FCS_COP.1/SPHINCS+_nd_digsig
- FCS_COP.1/RSA_validate_digsig
- FCS_COP.1/SPHINCS+_validate_digsig

- FCS_COP.1/nd_ECDSA
- FCS_COP.1/nd_Schnorr
- FCS_COP.1/d_ECDSA
- FCS_COP.1/nd_ECDH
- FCS_COP.1/d_ECDH
- FCS_COP.1/hash
- FCS_COP.1/keyed-hash
- FCS_COP.1/AES_enc_dec
- FCS_COP.1/3DES_enc_dec
- FCS_COP.1/ARIA_enc_dec
- FCS_COP.1/SEED_enc_dec
- FCS_COP.1/RSA_d_dec
- FCS_COP.1/RSA_nd_dec
- FCS_COP.1/RSA_nd_enc
- FCS_COP.1/key_derivation
- FCS_COP.1/TOTP_verification
- FCS_COP.1/cmac operation

Additional SFR iterations of this ST are consequence of [EN 419241-2] PP's expectations (see [EN 419221-5] Application Notes 18 and 19):

- FIA_AFL.1/CM_authentication and FIA_AFL.1/CM_authorisation instead of FIA_AFL.1
- FIA_UAU.6.1/AKeyAuth and FIA_UAU.6.1/GenKeyAuth instead of FIA_UAU.6.1/KeyAuth

Several SFRs are in both PPs (e.g. FAU_GEN.1, FAU_GEN.2, FIA_UAU.1). This ST distinguishes these SFRs using */CM and */SAM (e.g.: FAU_GEN.1/CM and FAU_GEN.1/SAM)

The SARs specified in this ST include all SARs of [EN 419221-5] and [EN 419241-2]:

• EAL4 augmented by AVA_VAN.5.

Additional SAR of this ST is:

• ALC_FLR.3

Therefore, this ST shows strict conformance to [EN 419221-5] and [EN 419241-2].

3 Security Problem Definition

3.1 General

CC defines assets as entities that the owner of the TOE presumably places value upon. The term

"asset" is used to describe the threats in the TOE operational environment.

3.1.1 Assets of the Cryptographic Module (CM)

R.SecretKey: secret keys used in symmetric cryptographic functions and private keys used in asymmetric cryptographic functions, managed and used by the CM in support of the cryptographic services that it offers. This includes user keys, owned and used by specific users, and support keys used in the implementation and operation of the CM. The asset also includes copies of such keys made for external storage and/or backup purposes. The confidentiality and integrity of these keys must be protected.

R.PubKey: public keys managed and used by the CM in support of the cryptographic services that it offers (including user keys and support keys). This asset includes copies of keys made for external storage and/or backup purposes. The integrity of these keys must be protected.

R.ClientData: data supplied by a client for use in a cryptographic function. Depending on the context, this data may require confidentiality and/or integrity protection.

R.RAD: reference data held by the CM that is used to authenticate an administrator (hence to control access to privileged administrator functions such as CM backup, export of audit data) or to authorise a user for access to secret and private keys (R.SecretKey). This asset includes copies of authentication/authorisation data made for external storage and/or backup purposes. The integrity of the RAD must be protected; its confidentiality must also be protected unless the authentication method used means that the RAD is public data (such as a public key).

3.1.2 Assets of the Signature Activation Module (SAM)

R.Signing_Key_Id: The signing key is the private key of an asymmetric key pair used to create a digital signature under the signer's control. The signing key can only be used by the CM. The SAM uses the asset R.Signing_Key_Id, which identifies a signing key in the CM. The binding of the R.Signing Key Id with R.Signer shall be protected in integrity.

Application Note 1 (Application Note 1 from EN 419241-2: Applied)

The integrity and confidentiality of the signing key value is the responsibility of the CM, and the SAM shall ensure that only the signer can use the signing key under his sole control.

R.Authorisation_Data: is data used by the SAM to activate a signing key in the CM. The signing key is identified by R.Signing_Key_Id. It shall be protected in integrity and confidentiality.

Application Note 2

In the case of the Trident the SAM derives the R.Authorisation_Data from the SAD, and handes over to the CM without holding it.

R.SVD: signature verification data is the public part, associated with the signing key, to perform digital signature verification. The R.SVD shall be protected in integrity.

The SAM uses the CM for signing key pair generation. As part of the signing key pair generation, CM provides the SAM with R.Signing_Key_Id and R.SVD. The SAM provides the R.SVD to the SSA for further handling for the key pair to be certified.

R.DTBS/**R**: set of data which is transmitted to the SAM for digital signature creation on behalf of the signer. The DTBS/R(s) is transmitted to the SAM. The R.DTBS/R shall be protected in integrity and confidentiality. The transmission of the DTBS/R(s) to the SAM shall require the sending party - Signer or Privileged User - to be authenticated.

Application Note 3

The confidentiality of the R.DTBS/R is not required by [eIDAS], but the Trident supports this.

R.SAD: signature activation data is a set of data involved in the signature activation protocol which activates the signature creation data to create a digital signature under the signer's control. The R.SAD must combine:

- The signer's strong authentication as specified in [EN 419241-1]
- If a particular key is not implied (e.g a default or one-time key) a unique reference to R.Signing_Key_Id
- A given R.DTBS/R.

The R.SAD shall be protected in integrity and confidentiality.

Application Note 4

In case of the Trident the SAD is a combination of two signer's authentication factors, a unique key identifier, a given R.DTBS/R or a set of DTBS/Rs and the key's authorisation data.

The authentication factors and the authorisation data shall be protected in confidentiality.

R.Signature: is the result of the signature operation and is a digital signature value. R.Signature is created on the R.DTBS/R using R.Signing_Key_Id by the CM under the signer's control as part of the SAP. The R.Signature shall be protected in integrity. The R.Signature can be verified outside SAM using R.SVD.

R.Audit: is audit records containing logs of events requiring to be audited. The logs are produced by the SAM and stored externally. The R.Audit shall be protected in integrity.

R.Signer: is a SAM subject containing the set of data that uniquely identifies the signer within the SAM. The R.Signer shall be protected in integrity and in confidentiality.

Application Note 5 (Application Note 8 from EN 419241-2: Applied)

The R.Signer includes references to zero, one or several R.Signing_Key_Ids and R.SVD.

Application Note 6

In case of the Trident the R.Signer does not require encrypted data then the confidentiality requirement is considered fulfilled.

R.Reference_Signer_Authentication_Data: is the set of data used by SAM to authenticate the signer. It contains all the data (e.g. TOTP device serial number, phone numbers, protocol settings etc.) and keys (e.g. device keys, verification keys etc.) used by the SAM to authenticate the signer.

This may include an SVD or certificate to verify an assertion provided as a result of delegated authentication. The R.Reference_Signer_Authentication_Data shall be protected in integrity and confidentiality.

Application Note 7

In the Trident the Reference_Signer_Authentication_Data contains (among other data):

- two signer's authentication factors (a password and a shared secret) /if the signer authentication is carried out directly by the SAM/ or
- a JsonWebToken (JWT) issued by a delegated party (as an assertion that the signer has been authenticated) /if the signer authentication is carried out indirectly or partly indirectly by the

SAM/.

R.TSF_DATA: is the set of SAM configuration data used to operate the SAM. It shall be protected in integrity.

R.Privileged_User: is a SAM subject containing the set of data that uniquely identifies a Privileged User within the SAM. It shall be protected in integrity.

R.Reference_Privileged_User_Authentication_Data: is the set of data used by the SAM to authenticate the Privileged User. It shall be protected in integrity and confidentiality.

Application Note 8

In the Trident the Reference_Signer_Authentication_Data contains (among other data) two Privileged User's authentication factors (a password and a shared secret).

R.Random: is random secrets, e.g. keys, used by the SAM to operate and communicate with external parties. It shall be protected in integrity and confidentiality.

3.1.3 Additional assets

There is one additional asset in relation to the distributed structure of the TOE:

R.MPCA_Id: The Trident consists of n (n=2, 3 or 4) identical parts (Multi-Party Cryptographic Appliance or MPCA). The R.MPCA_Id is the identifier of the MPCA. The binding of the R.MPCA_Id with MPCA shall be protected in integrity.

3.1.4 Subjects of the Cryptographic Module (CM)

S.Application: a client application, or process acting on behalf of a client application and that communicates with the CM over a local or external interface. Client applications will in some situations be acting directly on behalf of end users (see S.User).

Application Note 9

The Trident supports two types of client applications:

- the local client applications that communicates locally with the CM, (i.e. within the same hardware appliance)
- the external client applications that communicate remotely with the CM over a secure channel

S.User: an end user of the CM who can be associated with secret keys and authentication /authorisation data held by the CM. An end user communicates with the CM by using a client application (S.Application).

S.Admin: an administrator of the CM. Administrators are responsible for performing the CM initialisation, TOE configuration and other TOE administrative functions.

Each type of subject may include many individual members, for example a single CM will generally have many users who are all included as members of the type S.User.

3.1.5 Subjects of the Signature Activation Module (SAM)

Signer: which is the natural or legal person who uses the SAM through the SAP where he provides the SAD and can sign DTBS/R(s) using his signing key in the CM.

Privileged User: which performs the administrative functions of the SAM.

Application Note 10 (Application Note 14, 15 and 16 from EN 419241-2: Applied)

(14) The list of subjects described in [EN 419241-1] clause 6.2.1.2 SRG M.1.2 contains more roles as it covers the whole T4WS. This ST does not define more roles.

(15) The SSA plays a special role as it interacts directly with the TOE. Privileged Users can interact with the TOE directly or via the SSA. In case of the Trident Privileged Users can interact with the SAM directly (using USB interfaces for local console administration) and via the SSA (using network interfaces).

(16) The creation of signers, management of reference signer authentication data and signing key generation is expected to be carried out together with a registration authority (RA) providing a registration service using the SSA, as specified in e.g. [ETSI EN 319411-1].

3.1.6 Threat agents of the TOE

Threat agents: The attacker described in each of the threats is a subject who is not authorised for the relevant action, but who may present themselves as either a completely unknown user, or as

one of the other defined subjects (the defined subjects in section 3.1.4 are according to the CM and in this case the attacker will not have access to the authentication or authorisation data for the subject).

3.2 Threats

3.2.1 Threats for the Cryptographic Module (CM)

T.KeyDisclose

Unauthorised disclosure of secret/private key

An attacker obtains unauthorised access to the plaintext form of a secret key (R.SecretKey), enabling either direct reading of the key or other copying into a form that can be used by the attacker as though the key were their own. This access may be gained during generation, storage, import/export, use of the key, or backup if supported by the CM.

T.KeyDerive *Derivation of secret/private key*

An attacker derives a secret key (R.SecretKey) from publicly known data, such as the corresponding public key or results of cryptographic functions using the key or any other data that is generally available outside the CM.

T.KeyMod

Unauthorised modification of a key

An attacker makes an unauthorised modification to a secret or public key (R.SecretKey or R.PubKey) while it is stored in, or under the control of, the CM, including export and backups if supported. This includes replacement of a key as well as making changes to the value of a key, or changing its attributes such as required authorisation, usage constraints or identifier (changing the identifier to the identifier used for another key would allow unauthorised substitution of the original key with a key known to the attacker). The threat therefore includes the case where an attacker is able to break the binding between a key and its critical attributes⁹.

T.KeyMisuse Misuse of a key

An attacker uses the CM to make unauthorised use of a secret key (R.SecretKey) that is managed by the CM (including the unauthorised use of a secret key for a cryptographic function that is not

⁹ See OT.KeyIntegrity for further discussion of critical attributes of a key.

permitted for that key¹⁰), without necessarily obtaining access to the value of the key.

T.KeyOveruse Overuse of a key

An attacker uses a key (R.SecretKey) that has been authorised for a specific use (e.g. to make a single signature) in other cryptographic functions that have not been authorised.

T.DataDisclose Disclosure of sensitive client application data

An attacker gains access to data that requires protection of confidentiality (R.ClientData, and possibly R.RAD) supplied by a client application during transmission to or from the CM or during transmission between physically separate parts of the CM.

T.DataMod Unauthorised modification of client application data

An attacker modifies data (R.ClientData such as DTBS/R, authentication/authorisation data, or a public key (R.PubKey)) supplied by a client application during transmission to the CM or during transmission between physically separate parts of the CM, so that the result returned by the CM (such as a signature or public key certificate) does not match the data intended by the originator of the request.

T.Malfunction *Malfunction of TOE hardware or software*

The CM may develop a fault that causes some other security property to be weakened or to fail. This may affect any of the assets and could result in any of the other threats being realised. Particular causes of faults to be considered are:

- Environmental conditions (including temperature and power)
- Failures of critical TOE hardware components (including the RNG)
- Corruption of TOE software.

3.2.2 Threats for the Signature Activation Module (SAM)

3.2.2.1 Enrolment

The threats during enrolment are:

T.ENROLMENT_SIGNER_IMPERSONATION

An attacker impersonates signer during enrolment. As examples it could be:

- by transferring wrong R.Signer to SAM from RA
- by transferring wrong R.Reference_Signer_Authentication_Data to SAM from RA

The assets R.Signer and R.Reference_Signer_Authentication_Data are threatened.

Such impersonation may allow a potential incorrect signer authentication leading to unauthorised signature operation on behalf of signer.

T.ENROLMENT_SIGNER_AUTHENTICATION_DATA_DISCLOSED

(abbreviated as T.ENR_SIG_AUTH_DATA_DISCL)

An attacker is able to obtain whole or part of R.Reference_Signer_Authentication_Data during enrolment. This can be during generation, storage or transfer to the SAM or transfer between signer

¹⁰ This therefore means that the threat includes unauthorised use of a cryptographic function that makes use of a key.

and SAM. As examples it could be:

- by reading the data
- by changing the data, e. g. to a known value

The asset R.Reference_Signer_Authentication_Data is threatened. Such data disclosure may allow a potential incorrect signer authentication leading to unauthorised signature operation on behalf of signer.

T.SVD_FORGERY

An attacker modifies the R.SVD during transmission to the RA or CA. This results in loss of R.SVD integrity in the binding to R.SVD to signing key and to R.Signer.

The asset R.SVD is threatened.

If the CA relies on the generation of the key pair controlled by the SAM as specified in [EN 319 411-1] clause 6.3.3 d) then an attacker can forge signatures masquerading as the signer.

Application Note 11 (Application Note 17 from EN 419241-2: Applied)

There should be a secure transport of R.SVD from SAM to RA or CA. The SAM is expected to produce a CSR (Certification Signing Request). If the registration services of the TSP issuing the certificate requires a "proof of possession or control of the private key" associated with the SVD, as specified in [EN 319 411-1] clause 6.3.1 a), this threat can be countered without any specific measures within the TOE.

3.2.2.2 Signer Management

T.ADMIN_IMPERSONATION

Attacker impersonates a Privileged User and updates R.Reference_Signer_Authentication_Data, R.Signing_Key_Id or R.SVD. The assets R.Reference_Signer_Authentication_Data, R.SVD and R.Signing_Key_Id are threatened. Such data modification may allow a potential incorrect signer authentication leading to unauthorised signature operation on behalf of signer.

T.MAINTENANCE_AUTHENTICATION_DISCLOSE

(abbreviated as T.MAINT_AUTH_DISCL)

Attacker discloses or changes (e. g. to a known value) R.Reference_Signer_Authentication_Data during update and is able to create a signature. The assets R.Reference_Signer_Authentication_Data and R.Signing_Key_Id are threatened. Such data disclosure may allow a potential incorrect signer authentication leading to unauthorised signature operation on behalf of signer.

3.2.2.3 Usage

This section describes threats for signature operation including authentication.

T.AUTHENTICATION_SIGNER_IMPERSONATION

(abbreviated as T.AUTH_SIG_IMPERS)

An attacker impersonates signer using forged R.Reference_Signer_Authentication_Data and transmits it to the SAM during SAP and uses it to sign the same or modified DTBS/R(s).

The assets R.Reference_Signer_Authentication_Data, R.SAD and R.Signing_Key_Id are threatened.

T.SIGNER_AUTHENTICATION_DATA_MODIFIED

(abbreviated as T.SIG_AUTH_DATA_MOD)

An attacker is able to modify R.Reference_Signer_Authentication_Data inside the SAM or during maintenance.

The asset R.Reference_Signer_Authentification_Data is threatened. Such data modification may allow a potential incorrect signer authentication leading to unauthorised signature operation on behalf of signer.

T.SAP_BYPASS

An attacker bypasses one or more steps in the SAP and is able to create a signature without the signer having authorised the operation. The asset R.SAD is threatened.

T.SAP_REPLAY

An attacker replays one or more steps of SAP and is able to create a signature without the signer having authorised the operation. The asset R.SAD is threatened.

T.SAD_FORGERY

An attacker forges or manipulates R.SAD during transfer in SAP and is able to create a signature without the signer having authorised the operation. The asset R.SAD is threatened.

T.SIGNATURE_REQUEST_DISCLOSURE

(abbreviated as T.SIGN_REQ_DISCL)

An attacker obtains knowledge of R.DTBS/R or R.SAD during transfer to SAM. The assets R.DTBS/R and R.SAD are threatened.

T.DTBSR_FORGERY

An attacker modifies R.DTBS/R during transfer to SAM and is able to create a signature on this modified R.DTBS/R without the signer having authorised the operation on this R.DTBS/R. The asset R.DTBS/R is threatened.

T.SIGNATURE_FORGERY

An attacker modifies R.Signature during or after creation or during transfer outside the SAM.

The asset R.Signature is threatened.

Application Note 12 (Application Note 19 from EN 419241-2: Applied)

The modification of a signature can be detected by the SSA or any relying party by validation of the signature.

3.2.2.4 System

T.PRIVILEGED_USER_INSERTION

An attacker is able to create R.Privileged_User including R.Reference_Privileged_User_Authentication_Data and is able to log on to the SAM as a Privileged User. The assets R.Privileged_User and R.Reference_Privileged_User_Authentication_Data are threatened.

T.REFERENCE_PRIVILEGED_USER_AUTHENTICATION_DATA_MODIFICATION

(abbreviated as T.REF_PRIV_U_AUTH_DATA_MOD)

An attacker modifies R.Reference_Privileged_User_Authentication_Data and is able to log on to the SAM as the Privileged User. The asset R.Reference_Privileged_User_Authentication_Data is threatened.

T.AUTHORISATION_DATA_UPDATE

Attacker impersonates Privileged User and updates R.Authorisation_Data and may be able to activate a signing key. The assets R.Authorisation_Data and R.Signing_Key_Id are threatened.

Application Note 13 (Application Note 20 from EN 419241-2: Applied)

In some applications, it may be sufficient for an attacker with access to R.Authorisation_Data and R.Signing_Key_Id to activate the signing key within the Cryptographic Module. Since the R.Signing_Key_Id is only to be protected in integrity and not in confidentiality, access to R.Authorisation_Data should only be allowed for authorised operators.

Application Note 14

In the case of the Trident Privileged User cannot update R.Authorisation_Data, then this threat is not relevant.

T. AUTHORISATION_DATA_DISCLOSE

(abbreviated as AUTHORISATION_DATA_DISCL)

Attacker discloses R.Authorisation_Data during update and is able to activate a signing key.

The assets R.Authorisation_Data and R.Signing_Key_Id are threatened.

T.CONTEXT_ALTERATION

An attacker modifies system configuration R.TSF_DATA to perform an unauthorised operation.

The assets R.Signing_Key_Id, R.SVD, R.SAD, R.Reference_Signer_Authentication_Data and R.TSF_DATA are threatened.

T.AUDIT_ALTERATION

An attacker modifies system audit and is able hide trace of SAM modification or usage.

The assets R.SVD, R.SAD, R.Signer, R.Reference_Signer_Authentication_Data, R.DTBS/R, R.Signature, R.AUDIT and R.TSF_DATA are threatened.

T.RANDOM

An attacker is able to guess system secrets R.RANDOM and able to create or modify TOE objects or participate in communication with external systems.

3.2.3 Additional threats

There are some additional threats for the distributed configuration of the TOE:

T.Inconsistency

ency Inconsistency of TSF data

The TSF data may become inconsistent if the internal channel between parts of the TOE (MPCAs) becomes inoperative (e.g. internal TOE network connections are broken or any MPCA becomes disabled).

T.Intercept Intercept of the internal communication

An attacker may acquire access to and/or modify sensitive information (R.SecretKey, R.ClientData, R.RAD, R.Authorisation_Data, R.SAD, R.Random) while these are being transmitted between TOE parts (MPCAs).

T.Breakdown Breakdown in one of the MPCAs

The TOE may not provide normal service to users due to external attacks or a fatal error in one of the TOE parts.

T.Update_Compromise *Compromised update of the software or firmware*

Threat agents may attempt to provide a compromised update of the software or firmware which undermines the security functionality of the device. Non-validated updates or updates validated using non-secure or weak cryptography leave the update firmware vulnerable to surreptitious alteration.

3.3 Organizational Security Policies

The TOE shall comply with following Organizational Security Policies as security rules, procedures, practices, or guidelines imposed by an organization upon its operations.

3.3.1 Organizational Security Policies for the Cryptographic Module (CM)

P.Algorithms Use of approved cryptographic algorithms

The CM offers key generation functions and other cryptographic functions provided for users that are endorsed by recognised authorities as appropriate for use by TSPs.

Application Note 15 (Application Note 1 from EN 419221-5: Applied)

The relevant authorities and endorsements are determined by the context of the client applications that use the CM. For digital signatures within the European Union this is as indicated in [eIDAS] and an exemplary list of algorithms and parameters is given in [TS 119312] or [SOGIS].

P.KeyControl Support for control of keys

The life cycle of the CM and any secret keys that it manages (where such keys are associated with specific entities, such as the signature creation data associated with a signatory or the seal creation data associated with a seal creator¹¹), shall be implemented in such a way that the secret keys can be reliably protected by the legitimate owner against use by others, and in such a way that the use of the secret keys by the CM can be confined to a set of authorised cryptographic functions.

Application Note 16 (Application Note 2 from EN 419221-5: Applied)

This policy is intended to ensure that the CM can be used for qualified electronic seals and qualified electronic signatures as in [eIDAS], but recognises that not all keys are used for such purposes. Therefore, although the CM must be able to support the necessary strong controls over keys in order to create such seals and signatures, not all keys need the same level and type of control.

P.RNG Random Number Generation

The CM is required to generate random numbers that meet a specified quality metric, for use by client applications. These random numbers shall be suitable for use as keys, authentication/ authorisation data, or seed data for another random number generator that is used for these

¹¹ A seal creator may be a legal person (see [eIDAS]) rather than a natural person, and seal creation data may therefore be authorised for use by a number of natural persons, depending on the nature and requirements of the trust service provided.

purposes.

P.Audit Audit trail generation

The CM is required to generate an audit trail of security-relevant events, recording the event details and the subject associated with the event.

Application Note 17 (Application Note 3 from EN 419221-5: Applied)

The CM is assumed to be part of a larger system that manages audit data. The CM therefore logs audit records, and it is assumed that these are collected, maintained and reviewed in the larger system. Hence there is no separate auditor role within the CM, but the role of System Auditor is assumed to exist in the larger system.

3.3.2 Organizational Security Policies for the Signature Activation Module (SAM)

P.RANDOM

The SAM is required to generate random numbers that meet a specified quality metric. These random numbers shall be suitable for use as keys, authentication/authorisation data, or seed data for another random number generator that is used for these purposes.

Application Note 18

This Organizational Security Policy is covered by P.RNG (OSP for CM).

P.CRYPTO

The SAM shall only use algorithm, algorithm parameters and key lengths endorsed by recognized authorities as appropriate by TSPs. This includes generation of random numbers, signing key pairs and signatures as well as the integrity and confidentiality of SAM assets.

Application Note 19 (Application Note 21 from EN 419241-2: Applied)

For cryptographic algorithms within the European Union this is as indicated in [eIDAS] and an exemplary list of algorithms and parameters is given in [TS 119312] or [SOGIS].

Application Note 20

Since the SAM is implemented as a local application within the same physical boundary as the CM defined in [EN 419221-5] then objective OT.Algorithm enforces the P.CRYPTO (instead of the objective for the operational environment OE.CRYPTOMODULE_CERTIFIED).

P.BACKUP

The SAM is required to provide backup functionality. The backup process shall preserve the confidentiality and integrity of the data during creation, transmission, storage and restoration of the backup data

3.4 Assumptions

3.4.1 Assumptions for the Cryptographic Module (CM)

A.ExternalData

Protection of data outside CM control

Where copies of data protected by the CM are managed outside of the CM, client applications and other entities must provide appropriate protection for that data to a level required by the application context and the risks in the deployment environment.

In particular, any backups of the CM and its data are maintained in a way that ensures appropriate controls over making backups, storing backup data, and using backup data to restore an operational CM. The number of sets of backup data does not exceed the minimum needed to ensure continuity of the TSP service. The ability to restore a CM to an operational state from backup data requires at least dual person control (i.e. the participation and approval of more than one authenticated administrator).

A.Env

Protected operating environment

The CM operates in a protected environment that limits physical access to the CM to authorised Administrators. The CM software and hardware environment (including client applications) is installed maintained by Administrators in a secure state that mitigates against the specific risks applicable to the deployment environment.

A.DataContext Appropriate use of CM functions

Any client application using the cryptographic functions of the CM will ensure that the correct data are supplied in a secure manner (including any relevant requirements for authenticity, integrity and confidentiality). For example, when creating a digital signature over a DTBS the client application will ensure that the correct (authentic, unmodified) DTBS/R is supplied to the TOE, and will correctly and securely manage the signature received from the TOE; and when certifying a public key the client application will ensure that necessary checks are made to prove possession of the corresponding private key. The client application may make use of appropriate secure channels provided by the TOE to support these security requirements. Where required by the risks in the operational environment a suitable entity (possibly the client application) performs a check of the signature returned from the TOE, to confirm that it relates to the correct DTBS.

Client applications are also responsible for any required logging of the uses made of the TOE services, such as signing (or sealing) events.

Similar requirements apply in local use cases where no client application need be involved, but in which the CM and its user data (such as keys used for signatures) need to be configured in ways that will support the need for security requirements such as sole control of signing keys.

Appropriate procedures are defined for the initial creation of data and continuing operation of the CM according to the specific risks applicable to the deployment environment and the ways in which the CM is used.

A.AppSupport

Application security support

Procedures to ensure the ongoing security of client applications and their data will be defined and followed in the environment, and reflected in use of the appropriate CM cryptographic functions and parameters, and appropriate management and administration actions on the CM. This includes, for example, any relevant policies on algorithms, key generation methods, key lengths, key access, key import/export, key usage limitations, key activation, cryptoperiods and key renewal, and key/certificate revocation.

A.UAuth Authentication of application users

Any client application using the cryptographic services of the CM will correctly and securely gather identification and authentication/authorisation data from its users and securely transfer it to the CM (protecting the confidentiality of the authentication/authorisation data as required) when required to authorise the use of CM assets and services.

A.AuditSupport Audit data review

The audit trail generated by the CM will be collected, maintained and reviewed by a System Auditor according to a defined audit procedure for the TSP.

Application Note 21 (Application Note 4 from EN 419221-5: Applied)

As noted for P.Audit in section 3.3.1 the CM is assumed to exist as part of a larger system and the System Auditor is a role within this larger system.

3.4.2 Assumptions for the Signature Activation Module (SAM)

A.PRIVILEGED_USER

It is assumed that all personnel administering the SAM are trusted, competent and possesses the resources and skills required for his tasks and is trained to conduct the activities he is responsible for.

A.SIGNER_ENROLMENT

The signer shall be enrolled and certificates managed in conformance with the regulations given in [eIDAS]. Guidance for how to implement an enrolment and certificate management system in conformance with [eIDAS] are given in e.g. [EN 319411-1] or for qualified certificate in e.g. [EN 319411-2].

A.SIGNER_AUTHENTICATION_DATA_PROTECTION (A.SIG_AUTH_DATA_PROT)

It is assumed that the signer will not disclose his authentication factors.

A.SIGNER_DEVICE

It is assumed that the device and SIC used by signer to interact with the SSA and the SAM is under the signer's control for the signature operation, i.e. protected against malicious code.

A.CA

It is assumed that the qualified TSP that issues qualified certificates is compliant with the requirements for TSP's as defined in [eIDAS].

A.ACCESS_PROTECTED

It is assumed that the SAM operates in a protected environment that limits physical access to the SAM to authorised Privileged Users. The SAM software and hardware environment (including client applications) is installed maintained by Privileged Users in a secure state that mitigates against the specific risks applicable to the deployment environment.

It is assumed that any audit generated by the SAM are only handled by authorised personal in a physical secured environment. The personal that carries these activities should act under established practices.

It is assumed that where copies of data protected by the SAM are managed outside of the SAM, client applications and other entities must provide appropriate protection for that data to a level required by the application context and the risks in the deployment environment.

Application Note 22

There are no copies of data protected by the SAM, managed outside the SAM.

A.AUTH_DATA

It is assumed that the SAP is designed in such a way that the activation of the signing key is under sole control of the signer with a high level of confidence. If SAD is received by the TOE, it must be assumed that the SAD was submitted under the full control of the signer by means that are in possession of the signer.

A.CRYPTO

It is assumed that the SAM shall only use algorithms, algorithm parameters and key lengths endorsed by recognized authorities as appropriate by TSPs. This includes generation of random numbers, signing key pairs and signatures as well as the integrity and confidentiality of SAM assets.

Application Note 23 (Application Note 22 from EN 419241-2: Applied)

For cryptographic algorithms within the European Union this is as indicated in [eIDAS] and an

exemplary list of algorithms and parameters is given in [TS 119312] or [SOGIS].

A.TSP_AUDITED

It is assumed that the TSP deploying the SSA and SAM is a qualified TSP according to article 3 (20) of Regulation (EU) No 910/2014 [eIDAS] and audited to be compliant with the requirements for TSP's given by [eIDAS].

A.SEC_REQ

It is assumed that the TSP establishes an operating environment according to the security requirements for SCAL2 defined in [EN 419241-1].

4 Security Objectives

This section identifies and defines the security objectives for the TOE and its environment.

Security objectives reflect the stated intent and counter the identified threats, as well as comply with the identified organizational security policies and assumptions.

4.1 Security Objectives for the TOE

The following security objectives describe security functions to be provided by the TOE.

4.1.1 Security Objectives for the Cryptographic Module (CM)

OT.PlainKeyConf *Protection of confidentiality of plaintext secret keys*

The plaintext value of secret keys is not made available outside the CM (except where the key has been exported securely in the manner of OT.ImportExport). This includes protection of the keys during generation, storage (including external storage), and use in cryptographic functions, and means that even authorised users of the keys and administrators of the CM cannot directly access the plaintext value of a secret key.

OT.Algorithms *Use of approved cryptographic algorithms*

The CM offers key generation functions and other cryptographic functions provided for users that are endorsed by recognised authorities as appropriate for use by TSPs. This ensures that the algorithms used do not enable publicly known data to be used to derive secret keys.

Application Note 24 (Application Note 5 from EN 419221-5: Applied)

See note under P.Algorithms (section 3.3.1) on relevant references for digital signatures within the European Union.

OT.KeyIntegrity *Protection of integrity of keys*

The value and critical attributes of keys (secret or public) have their integrity protected by the CM against unauthorised modification (unauthorised modifications include making unauthorised copies of a key such that the attributes of the copy can be changed without the same authorisation as for the original key). Critical attributes in this context are defined to be those implementation-level attributes of a key that could be used by an attacker to cause the equivalent of a modification to the key value by other means (e.g. including changing the cryptographic functions for which a key can be used, the users with access to the key, or the identifier of the key). This objective includes protection of the keys during generation, storage (including external storage), and use.

OT.Auth *Authorisation for use of CM functions and data*

The CM carries out an authentication/authorisation check on all subjects before allowing them to use the CM. The following types of entity are distinguished for the purposes of authorisation (i.e. each type has a distinct method of authorisation):

- administrators of the CM
- users of CM cryptographic functions (client applications using secure channels)
- users of secret keys.

In particular, the CM always requires authorisation before using a secret key.

Application Note 25 (Application Note 6 from EN 419221-5: Applied)

Local client applications within a suitable security environment (such as client applications that are connected to the TOE by a channel such as a PCIe bus within the same hardware appliance) do not require authentication to communicate with the CM. However, use of a secret key always requires prior authorisation.

OT.KeyUseConstraint Constraints on use of keys

Any key (secret or public) has an unambiguous definition of the purposes for which it can be used, in terms of the cryptographic functions or operations (e.g. encryption or signature) that it is permitted to be used for. The CM rejects any attempt to use the key for a purpose that is not permitted. The CM also has an unambiguous definition of the subjects that are permitted to access the key (and the purposes for which this access can be used) and allows this to be set to the granularity of an individual subject – these access constraints apply to use of the key even where the key value is not accessible. This objective means that the CM also prevents unauthorised use of any cryptographic functions that use a key.

OT.KeyUseScope Defined scope for use of a key after authorisation

The CM is required to define and apply clearly stated limits on when authorisation and reauthorisation are required in order for a secret key to be used¹². For example the CM may allow secret keys to be used for a specified time period or number of uses after initial authorisation, or for may allow the key to be used until authorisation is explicitly rescinded. As another example, the CM may implement a policy that requires re-authorisation before every use of a secret key.

Application Note 26 (Application Note 7 from EN 419221-5: Applied)

Such limits on the use of a key after initial authorisation are termed "re-authorisation conditions" in this PP. A wide range of policies and re-authorisation conditions are allowed, and different policies may be applied to different types of secret key, but the re-authorisation conditions for all types of secret key must be unambiguously defined in the Security Target. The decision to use supported reauthentication conditions is made on the basis of the application context. Making appropriate use of re-authorisation conditions supports client applications in meeting their requirements for OE.DataContext and OE.AppSupport. see: FMT_MSA.3/Keys.

OT.DataConf *Protection of confidentiality of sensitive client application data*

The CM provides secure channels to client applications that can be used to protect the confidentiality of sensitive data (such as authentication/authorisation data) during transmission between the client application and the CM, or during transmission between separate parts of the CM

¹² Any attempt to use the key in cryptographic functions that are not permitted for that key is addressed by OT.KeyUseConstraint.

where that transmission passes through an insecure environment.

Application Note 27 (Application Note 8 from EN 419221-5: Applied)

Protection of secret keys (as a specific type of sensitive data) is also subject to additional protection specified in other CM objectives. Any requirements for secure storage and control of access to other types of client application data within the CM rely on the client application using appropriate interfaces and cryptographic functions to protect it, as required by OE.DataContext and OE.AppSupport. For example, if a client application uses the CM to perform cryptographic functions on data that represent a passphrase value and the passphrase value is to be stored on the CM, then the client application would need to use an appropriate encryption function before storing the data on the CM.

OT.DataMod Protection of integrity of client application data

The CM provides secure channels to client applications that can be used to protect the integrity of sensitive data (such as data to be signed, authentication/authorisation data or public key certificates) during transmission between the client application and the CM.

Application Note 28 (Application Note 9 from EN 419221-5: Applied)

Any requirements for integrity protection of client application data within the CM rely on the client application using appropriate interfaces and cryptographic functions to protect it, as required by OE.DataContext and OE.AppSupport.

OT.ImportExport Secure impor

Secure import and export of keys

The CM allows import and export of secret keys only by using a secure method that protects the confidentiality and integrity of the data during transmission – in particular, secret keys must be exported only in encrypted form (it is not sufficient to rely on properties of a secure channel to provide the protection: the key itself must be encrypted). The CM also allows individual secret keys under its control to be identified as non-exportable, in which case any attempt to export them will be rejected automatically. Public keys may be imported and exported in a manner that protects the integrity of the data during transmission.

Assigned keys cannot be imported or exported.

OT.Backup

Secure backup of user data

Any method provided by the CM for backing up user data, including secret keys, preserves the security of the data and is controlled by authorised Administrators. The secure backup process preserves the confidentiality and integrity of the data during creation, transmission, storage and restoration of the backup data. Backups also preserve the integrity of the attributes of keys.

OT.RNG *Random number quality*

Random numbers generated and provided by CM to client applications for use as keys, authentication/authorisation data, or seed data for another random number generator that is used for these purposes shall meet a defined quality metric in order to ensure that random numbers are not predictable and have sufficient entropy.

OT.TamperDetect

Tamper Detection

The CM shall provide features to protect its security functions against tampering. In particular the CM shall make any physical manipulation within the scope of the intended environment (adhering to OE.Env) detectable for the administrators of the CM.

OT.FailureDetect *Detection of CM hardware or software failures*

The CM detects faults that would cause some other security property to be weakened or to fail, including:

- Environmental conditions outside normal operating range (including temperature and power)
- Failures of critical CM hardware components (including the RNG)
- Corruption of CM software.

On detection of a fault, the CM takes action to maintain its security and the security of the data that it contains and controls.

OT.Audit *Generation of audit trail*

The CM creates audit records for security-relevant events, recording the event details and the subject associated with the event. The CM ensures that the audit records are protected against accidental or malicious deletion or modification of records by providing tamper protection (either prevention or detection) for the audit log.

4.1.2 Security Objectives for the Signature Activation Module (SAM)

4.1.2.1 Enrolment

OT.SIGNER_PROTECTION

The SAM shall ensure that data associated to R.Signer are protected in integrity and if needed in confidentiality.

OT.REFERENCE_SIGNER_AUTHENTICATION_DATA

(abbreviated as OT.REF_SIG_AUTH_DATA)

The SAM shall be able to securely handle signature authentication data, R.Reference_Signer Authentication_Data, as part of R.Signer.

OT.SIGNER KEY PAIR GENERATION

(abbreviated as OT.SIG_KEY_GEN)

The SAM shall be able to securely use the CM to generate signer signing key pairs and assign R.Signing_Key_Id and R.SVD to R.Signer.

OT.SVD

The SAM shall ensure that the R.SVD linked to R.Signer is not modified before it is certified.

4.1.2.2 User Management

OT.PRIVILEGED_USER_MANAGEMENT

(abbreviated as OT.PRIV_U_MANAGEMENT)

The SAM shall ensure that any modification to R.Privileged_User and R.Reference_Privileged_User_Authentication_Data are performed under control of the Privileged User.

Application Note 29 (Application Note 23 from EN 419241-2: Applied)

The exception to this objective is when the initial (set of) Privileged Users are created as part of system initialisation.

OT.PRIVILEGED_USER_AUTHENTICATION

(abbreviated as OT.PRIV_U_AUTH)

The SAM shall ensure that an administrator with a Privileged User is authenticated before action on the SAM is performed.

OT.PRIVILEGED_USER_PROTECTION

(abbreviated as OT.PRIV U PROT)

The SAM shall ensure that data associated to R.Privileged_User are protected in integrity and if needed in confidentiality.

OT.SIGNER_MANAGEMENT

The SAM shall ensure that any modification to R.Signer,

R.Reference_Signer_Authentication_Data, R.Signing_Key_Id and R.SVD are performed under control of the signer or trusted administrator as Privileged User.

OT.SAM_BACKUP

Any method provided by the SAM for backing up user data, including R.Signing_Key_Id, R.Signer, R.Reference_Signer_Authentication_Data and R.Reference_Privileged_User_Authentication_Data

preserves the security of the data and is controlled by authorised Privileged Users. The secure backup process preserves the confidentiality and integrity of the data during creation, transmission, storage and restoration of the backup data.4.1.2.3 Usage

OT.SAD_VERIFICATION

The SAM shall verify the SAD. That is, it shall check there is a link between the SAD elements and ensure the signer is strongly authenticated.

Application Note 30 (Application Note 24 from EN 419241-2: Applied)

Where the SAM derives authorisation data from authentication data in the SAD and uses this to activate the signing key in the cryptographic module this function can depend on the controls provided by the cryptographic module.

Application Note 31 (Application Note 25 from EN 419241-2: Applied)

Requirements for authentication are described in [EN 419241-1] SRA_SAP.1.1.

OT.SAP

The SAM shall implement the server-side endpoint of a Signature Activation Protocol (SAP), which provides the following:

- Signer authentication
- Integrity of the transmitted SAD
- Confidentiality of at least the elements of the SAD which contains sensitive information
- Protection against replay, bypass of one or more steps and forgery.

Application Note 32 (Application Note 26 from EN 419241-2: Applied)

The signer authentication is conducted according to [EN 419241-1] SCAL.2 for qualified signatures. The signer authentication is carried out in one of the following ways: (1) Directly by the SAM. In this case the SAM verifies the signer's authentication factor(s). (2) Indirectly by the SAM. In this case an external authentication service as part of the TW4S or a delegated party that verifies the signer's authentication factor(s) and issues an assertion that the signer has been authenticated. The SAM shall verify the assertion. (3) A combination of the two directly or indirectly schemes.

OT.SIGNATURE_AUTHENTICATION_DATA_PROTECTION

(abbreviated as OT.SIG_AUTH_DATA_PROT)

The SAM shall ensure signature authentication data is protected against attacks when transmitted to the SAM which would compromise its use for authentication.

OT.DTBSR_INTEGRITY

The SAM shall ensure that the DTBS/R is protected in integrity when transmitted to the SAM.

OT.SIGNATURE_INTEGRITY

(abbreviated as OT.SIGN_INTEGRITY)

The SAM shall ensure that a signature can't be modified inside the SAM.

OT.CRYPTO

The TOE shall only use algorithm, algorithm parameters and key lengths endorsed by recognized authorities. This includes generation of random numbers, signing key pairs and signatures as well as the integrity and confidentiality of SAM assets.

4.1.2.3 System

OT.RANDOM

Random numbers generated by the TOE for use as keys, in protocols or seed data for another random number generator that is used for these purposes shall meet a defined quality metric in order to ensure that random numbers are not predictable and have sufficient entropy.

Application Note 33

This security objective is covered by OT.RNG (security objective for CM).

According to Application Note 39 in [EN 419241-2] the SFR FCS_RNG.1 (and OT.RNG) only apply, if the SAM is not implemented as a local application within the same physical boundary as the CM.

OT.SYSTEM_PROTECTION

The SAM shall ensure that modification to R.TSF_DATA is authorised by Privileged User and that unauthorised modification can be detected.

Application Note 34 (Application Note 27 from EN 419241-2: Applied)

The detection of unauthorised changes to R.TSF_DATA is only relevant if whole or part of it is stored outside the TOE. Since the Trident stores R.TSF_DATA, this objective is not relevant.

OT.AUDIT_PROTECTION

The SAM shall ensure that modifications to R.AUDIT can be detected.

4.1.3 Additional Security Objectives for the TOE

There are three additional Security Objectives for the distributed configuration of the TOE in relation to the distributed structure of the TOE:

OT.TSF_Consistency Internal TSF consistency

The TOE (CM+SAM) shall ensure the consistency of TSF data that are replicated between separate parts of the TOE.

OT.PROT Comm Protected communication between separate TOE parts

The TOE (CM+SAM) shall provide protected communication channels between separate parts of the TOE.

OT.Availability *Partial Fault Tolerance*

The TOE (CM+SAM) shall provide normal service by maintaining the minimum security function at occurance of breakdown in one of the TOE parts by external attacks or a fatal error in one TOE part.

OT.Updates Trusted Updates

The TOE firmware and software is updated by an Administrator in response to the release of product updates due to new functionality. A secure update mechanism ensures the firmware and software are authorized through verification of their integrity and authenticity.

4.2 Security Objectives for the Operational Environment

The following security objectives relate to the TOE environment. This includes client applications

as well as the procedure for the secure operation of the TOE.

4.2.1 SOs for the Operational Environment of the TOE (CM+SAM)

OE.Env *Protected operating environment*

The TSP deploying the SSA and TOE (CM+SAM) shall be a qualified TSP according to article 3 (20) of Regulation (EU) No 910/2014 [eIDAS] and audited to be compliant with the requirements for TSP's given by [eIDAS]. The audit of the qualified TSP shall cover the security objectives for the operational environment specified in this clause.

The TOE (CM+SAM) shall operate in a protected environment that limits physical access to the TOE (CM+SAM) to authorised privileged users. The TOE (CM+SAM) software and hardware environment (including client applications) shall be installed and maintained by Administrators in a secure state that mitigates against the specific risks applicable to the deployment environment, including (where applicable):

- Protection against loss or theft of the TOE or any of its externally stored assets
- Inspections to deter and detect tampering (including attempts to access side-channels, or to access connections between physically separate parts of the TOE, or parts of the hardware appliance)
- Protection against the possibility of attacks based on emanations from the TOE (e.g. electromagnetic emanations) according to risks assessed for the operating environment
- Protection against unauthorised software and configuration changes on the TOE and the hardware appliance
- Protection to an equivalent level of all instances of the TOE holding the same assets (e.g. where a key is present as a backup in more than one instance of the TOE).

4.2.2 SOs for the Operational Environment of the Cryptographic Module (CM)

OE.ExternalData

Protection of data outside TOE control

Where copies of data protected by the CM are managed outside of the CM, client applications and other entities shall provide appropriate protection for that data to a level required by the application context and the risks in the deployment environment. This includes protection of data that is exported from, or imported to, the CM (such as audit data and encrypted keys).

In particular, any backups of the CM and its data shall be maintained in a way that ensures appropriate controls over making backups, storing backup data, and using backup data to restore an operational CM. The number of sets of backup data shall not exceed the minimum needed to ensure continuity of the TSP service. The ability to restore a CM to an operational state from backup data shall require at least dual person control (i.e. the participation and approval of more than one authenticated administrator).

OE.DataContext

Appropriate use of TOE functions

Any client application using the cryptographic functions of the TOE shall ensure that the correct data are supplied in a secure manner (including any relevant requirements for authenticity, integrity and confidentiality). For example, when creating a digital signature over a DTBS the client application shall ensure that the correct (authentic, unmodified) DTBS/R is supplied to the TOE, and shall correctly and securely manage the signature received from the CM; and when certifying a public key the client application shall ensure that necessary checks are made to prove possession of

the corresponding private key. The client application may make use of appropriate secure channels provided by the CM to support these security requirements. Where required by the risks in the operational environment a suitable entity (possibly the client application) shall perform a check of the signature returned from the CM, to confirm that it relates to the correct DTBS.

Client applications shall be responsible for any required logging of the uses made of the CM services, such as signing (or sealing) events.

Similar requirements shall apply in local use cases where no client application need be involved, but in which the TOE and its user data (such as keys used for signatures) need to be configured in ways that will support the need for security requirements such as sole control of signing keys.

Appropriate procedures shall be defined for the initial creation of data and continuing operation of the TOE according to the specific risks applicable to the deployment environment and the ways in which the TOE is used.

OE.Uauth *Authentication of application users*

Any client application using the cryptographic services of the CM shall correctly and securely gather identification and authentication/authorisation data from its users and securely transfer it to the CM (protecting the confidentiality of the authentication/authorisation data as required) when required to authorise the use of CM assets and services.

OE.AuditSupport *Audit data review*

The audit trail generated by the CM will be collected, maintained and reviewed by a System Auditor according to a defined audit procedure for the TSP.

Application Note 35 (Application Note 4 from EN 419221-5: Applied)

As noted for P.Audit, the CM is assumed to exist as part of a larger system and the System Auditor is a role within this larger system.

OE.AppSupport Application security support

Procedures to ensure the ongoing security of client applications and their data shall be defined and followed in the environment, and reflected in use of the appropriate CM cryptographic functions and parameters, and appropriate management and administration actions on the CM. This includes, for example, any relevant policies on algorithms, key generation methods, key lengths, key access, key import/export, key usage limitations, key activation, cryptoperiods and key renewal, and key/certificate revocation.

4.2.3 SOs for the Operational Environment of the Signature Activation Module (SAM)

OE.SVD_AUTHENTICITY

The operational environment shall ensure the SVD integrity during transmit outside the SAM to the CA.

OE.CA_REQUEST_CERTIFICATE (abbreviated as OE.CA_REQ_CERT)

The operational environment shall ensure that the qualified TSP that issues qualified certificates is compliant with the relevant requirements for qualified TSP's as defined in [eIDAS]. The operational environment shall use a process for requesting a certificate, including SVD and signer information, and CA signature in a way, which demonstrates the signer is control of the signing key associated with the SVD presented for certification. The integrity of the request shall be protected.

OE.CERTIFICATE_VERFICATION (abbreviated as OE.CERT_VERFICATION)

The operational environment shall verify that the certificate for the R.SVD contains the R.SVD.

OE.SIGNER_AUTHENTICATION_DATA (abbreviated as OE.SIG_AUTH_DATA)

The signer's management of authentication factors data outside the SAM shall be carried out in a secure manner.

OE.DELEGATED_AUTHENTICATION

If the TOE has support for and is configured to use delegated authentication then the TSP deploying the SSA and SAM shall ensure that all requirements in [EN 419241-1] SRA_SAP.1.1 are met. In addition, the TSP shall ensure that:

- the delegated party fulfils all the relevant requirements of this standard and the requirements for registration according to the Regulation (EU) No 910/2014 [eIDAS], or
- the authentication process delegated to the external party uses an electronic identification means issued under a notified scheme that is included in the list published by the Commission pursuant to Article 9 of the Regulation (EU) No 910/2014 [eIDAS].

If the signer is only authenticated using a delegated party, the TSP shall ensure that the secret key material used to authenticate the delegated party to the TOE shall reside in a certified cryptographic module consistent with the requirement as defined in [EN 419241-1] SRG_KM.1.1.

The audit of the qualified TSP according to EN 419 241-1 shall provide evidence that any delegated party meets requirements from EN 419 241-1 SRA_SAP.1.1. and optionally SRG_KM.1.1 in case the signer is only authenticated using a delegated party.

Application Note 36

The Trident supports delegated authentication.

The signer authentication is carried out in one of the following ways:

(1) Directly by the SAM. In this case the SAM verifies the signer's authentication factors (password and TOTP).

(2) Indirectly by the SAM. In this case a delegated party verifies both of the signer's authentication factor and issues an assertion that the signer has been authenticated.

(3) Partly indirectly by the SAM. In this case a delegated party verifies one of the signer's authentication factor and issues an assertion that the signer has been authenticated. The SAM verifies this assertion and the other signer's authentication factor (password).

OE.DEVICE

The device, computer/tablet/smart phone containing the SIC and which is used by the signer to interact with the SAM shall be protected against malicious code. It shall participate using SIC as local part of the SAP and may calculate SAD as described in [EN 419241-1]. It may be used to view the document to be signed.

OE.CRYPTOMODULE_CERTIFIED (abbreviated as OE.CM_CERTIFIED)

If the SAM is implemented as a local application within the same physical boundary as the CM defined in [EN 419-221-5] then the SAM relies on the CM for providing a tamper-protected environment and for cryptographic functionality and random number generation. If the CM is implemented within a separate physical boundary then the SAM relies on the CM for cryptographic

functionality and random number generation. The physical boundary shall physically protect the SAM conformant to FPT_PHP.1 and FPT_PHP.3 in [EN 419 221-5].

Application Note 37 (Application Note 26 from [EN 419241-2]: Applied)

OE.CRYPTOMODULE_CERTIFIED requirement for the SAM is accomplished because this ST claims to be strictly conformant also to the PP [EN 419221-5].

In case of an extended CM is used, OE.CRYPTOMODULE_CERTIFIED is an objective for the operational environment.

OE.TW4S_CONFORMANT

The SAM shall be operated by a qualified TSP in an operating environment conformant with [EN 419241-1].

4.3 Security Objectives Rationale

4.3.1 Security objectives coverage (backtracking)

The following tables show how the security objectives and the security objectives for the operational environment cover the threats, organizational security policies and assumptions, for the CM (4.1) for the SAM (4.2) and for the distributed structure of the TOE (4.3).

		1		1			1		1	1	1	1		1	1	1	1	1	1	
	OT.PlainKeyConf	OT.Algorithms	OT.KeyIntegrity	OT.Auth	OT.KeyUseConstraint	OT.KeyUseScope	OT.DataConf	OT.DataMod	OT.ImportExport	OT.Backup	OT.RNG	OT.TamperDetect	OT.FailureDetect	OT.Audit	OE.ExternalData	OE.Env	OE.DataContext	OE.AppSupport	OE.Uauth	OE.AuditSupport
T.KeyDisclose	X		X				X		X	X		X			X	X				
T.KeyDerive		X									X									
T.KeyMod			X						X	X		X								
T.KeyMisuse				X	X															
T.KeyOveruse						X														
T.DataDisclose							X										X	X		
T.DataMod								X									X	X		
T.Malfunction													X							
P.Algorithms		X																		
P.CRYPTO ¹³		X																		
P.KeyControl	X	X		X	X	X			X	X										
P.RNG											X									
P.Audit														X						
A.ExternalData															X					
A.Env																X				
A.DataContext																	X			
A.AppSupport																		X		

¹³ P.CRYPTO is an OSP from [EN 419241-2]. Since the SAM is implemented as a local application within the same physical boundary as the CM defined in [EN 419221-5] then objective OT.Algorithm enforces the P.CRYPTO (instead of the objective for the operational environment OE.CRYPTOMODULE_CERTIFIED).

A.UAuth										X	1
A.AuditSupport											X

Table 4.1 Mapping of security problem definition to security objectives for CM

	E	nro	lmo	ent	m		Jser Iger	nent			Ŭ	Jsag	ge			S	yster	n	Security Objectives for the Operational Environment									
	OT.SIGNER_PROTECT	OT.REF_SIG_AUTH_D	OT.SIG_KEY_GEN	0T.SVD	OT.PRIV_U_MANAGE	OT.PRIV_U_AUTH	OT.PRIV_U_PROT	OT.SIGNER_MANAGE MENT	OT.SAM_BACKUP	OT.SAD_VERIFICATIO	OT.SAP	OT.SIG_AUTH_DATA_	OT.DTBSR_INTEGRIT	OT.SIGN_INTEGRITY	OT.CRYPTO	OT.RNG (for CM)	OT.SYSTEM_PROTEC TION	OT.AUDIT_PROTECTI	OE.ENV	OE.SVD_AUTHENTICI	OE.CA_REQ_CERT	OE.CERT_VERIFICAT	OE.SIG_AUTH_DATA	OE.DEVICE	OE.CM_CERTFIED	OE.TW4S_CONFORM		
T.ENROLMENT_SIGNER_IMPERSONAL	X	х						x																		x		
T.ENR_SIG_AUTH_DATA_DISCL	X	X																					X	X				
T.SVD_FORGERY			X	X											x					X	X							
T.ADMIN_IMPERSONATION						X																						
T.MAINT_AUTH_DISCL		x																										
T.AUTH_SIG_IMPERS										x																		
T.SIG_AUTH_DATA_MOD		x									X	X																
T.SAP_BYPASS											X													X				
T.SAP_REPLAY											X													X				
T.SAD_FORGERY											x	x											X	X				
T.SIGN_REQ_DISCL											X																	
T.DTBSR_FORGERY													x											X				
T.SIGNATURE_FORGERY														x	X													
T.PRIVILEGED_USER_INSERTION					X	X																						
T.REF_PRIV_U_AUTH_DATA_MOD					X	X	X																					
T.AUTHORISATION_DATA_UPDATE																	X											
T. AUTHORISATION_DATA _DISCL																	X											
T.CONTEXT_ALTERATION																	X											
T.AUDIT_ALTERATION																		x										

T.RANDOM								x						
P.CRYPTO							X							
P.RANDOM								x						
P.BACKUP				X										
A.PRIVILEGED_USER														x
A.SIGNER_ENROLMENT									X					
A.SIG_AUTH_DATA_PROT											X			
A.SIGNER_DEVICE												х		
A.CA										x				
A.ACCESS_PROTECTED									X					
A.AUTH_DATA												X		
A.CRYPTO													X	
A.TSP_AUDITED									X					
A.SEC_REQ														x

Table 4.2 Mapping of security problem definition to security objectives for SAM

	OT.TSF_	OT.PROT_	OT.Availability	OT.Updates
	Consistency	Comm		
T.Inconsistency	Х			
T.Intercept		Х		
T.Breakdown			Х	
T.Update_Compromise				Х

Table 4.3 Mapping of security problem definition to security objectives for the distributed structure

4.3.2 Security Objectives Sufficiency

The following paragraphs describe the rationale for the sufficiency of the Security Objectives relative to the threats, OSPs and assumptions.

4.3.2.1 Sufficiency for the Cryptographic Module (CM)

T.KeyDisclose is addressed by the requirement in OT.PlainKeyConf to keep plaintext secret keys unavailable, and this is supported in terms of controls over key attributes (which might threaten the confidentiality of the key if modified) in OT.KeyIntegrity. The confidentiality of secret keys that are exported is protected partly by the use of a secure channel as described in OT.DataConf and the requirements for import and export in OT.ImportExport (including the requirement to export secret keys only in encrypted form, or to be able to exclude the export of a key entirely). Physical tamper protection of the keys is provided by OT.TamperDetect (supported by an appropriate inspection

procedure as required in OE.Env). Protection of secret key confidentiality during backup is ensured by OT.Backup. The environment also contributes to maintaining secret key confidentiality by protecting any versions of a secret key that may exist outside the CM, as in OE.ExternalData, and by protecting the operation of the CM itself by providing a secure environment, as in OE.Env.

T.KeyDerive is addressed by the choice of algorithms that have been endorsed for the appropriate purposes, and this is described in OT.Algorithms. Where keys are generated by the CM then the use of a suitable random number generator is required by OT.RNG in order to mitigate the risk that an attacker can guess or deduce the key value.

T.KeyMod is addressed by requiring integrity protection of secret and public keys, and their critical attributes in OT.KeyIntegrity, and by requiring use of secure channels that protect integrity if a key is imported or exported (OT.ImportExport). Protection of key integrity during backup is ensured by OT.Backup. Physical tamper protection of the keys is provided by OT.TamperDetect (supported by an appropriate inspection procedure as required in OE.Env).

T.KeyMisuse raises the possibility of a secret key being used for an unintended and unauthorised purpose, and is addressed by the requirement in OT.Auth for the CM to carry out an authorisation check before using a secret key. OT.KeyUseConstraint expands on this to set out requirements for the granularity of authorisation.

T.KeyOveruse is concerned with the possibility that more uses may be made of an authorised key than were intended, and this is addressed by the requirements of OT.KeyUseScope which requires controls to be specified and enforced for any re-authorisation conditions that the CM allows a user to define.

T.DataDisclose is concerned with the transmission of data between client applications and the CM, or between separate parts of the CVM where the transmission passes through an insecure environment. This is addressed by OT.DataConf, which requires the CM to provide secure channels to protect such communications. The appropriate use of such channels is a requirement for the environment as expressed in OE.DataContext, as is the use of appropriate procedures in OE.AppSupport.

T.DataMod is concerned with the possibility of unauthorised modification of data transmitted between a client application and the CM, and this is addressed by OT.DataMod which requires that the CM provides secure channels that can be used to protect the integrity of data that they carry. As with T.DataDisclose, the appropriate use of such channels is a requirement for the environment as expressed in OE.DataContext, as is the use of appropriate procedures in OE.AppSupport.

T.Malfunction is addressed by the requirement in OT.FailureDetect for the CM to detect certain types of fault.

P.Algorithms requires the use of key generation and other cryptographic functions that are endorsed by appropriate authorities, and this is addressed by OT.Algorithms.

P.CRYPTO requires the use of algorithm, algorithm parameters and key lengths that are endorsed by appropriate authorities, and this is addressed by OT.Algorithms.

P.KeyControl requires that the CM can provide controls and support a key lifecycle to ensure that secret keys can be reliably protected against use by those other than the owner of the key, and that the keys can be confined to use for certain cryptographic functions. This is addressed by a combination of CM objectives as follows:

- OT.PlainKeyConf protects the value of the secret key to prevent the possibility of it being used by unauthorised subjects
- OT.Algorithms ensures that endorsed algorithms that employ and support suitable properties and procedures are provided by the CM
- OT.Auth, OT.KeyUseConstraint and OT.KeyUseScope ensure that the CM can provide welldefined limits on the use of a key when it is authorised (as described above for T.KeyMisuse and T.KeyOveruse)
- OT.ImportExport and OT.Backup ensure protection of keys when they are transmitted outside the CM to client applications or for backup purposes, including the prevention of export of Assigned Keys.

P.Audit requires the CM to provide an audit trail and this is addressed directly by OT.Audit (which includes protection of the audit records).

Each of the Assumptions in section 3.4.1 is directly matched by a security objective for the operational environment in section 4.2.1 and 4.2.2. The wording of each objective for the operational environment includes the wording of each assumption, and no further rationale is therefore given here.

4.3.2.2 Sufficiency for the Signature Activation Module (SAM)

T.ENROLMENT_SIGNER_IMPERSONATION is covered by OT.SIGNER_PROTECTION requiring R.Signer to be protected in integrity and for sensitive parts in confidentiality.

It is also covered by OT.SIGNER_MANAGEMENT requiring the signer to be securely created.

It is also covered by OT.REFERENCE_SIGNER_AUTHENTICATION_DATA requiring the SAM to be able to assign signer authentication data to the signer.

It is also covered by OE.TW4S_CONFORMANT as that requires that signer enrolment to be handled in accordance with [Assurance] for level at least substantial.

T.ENROLMENT_SIGNER_AUTHENTICATION_DATA_DISCLOSED is covered by OT.REFERENCE_SIGNER_AUTHENTICATION_DATA requiring that authentication data be securely handled.

It is also covered by OT.SIGNER_PROTECTION requiring that the attributes, including signer authentication data, be protected in integrity and if needed in confidentiality.

It is also covered by OE.SIGNER_AUTHENTICATION_DATA requiring the signer to keep his authentication data secret.

It is also covered by OE.DEVICE requiring the device used by the signer not to disclose authentication data.

T.SVD_FORGERY is covered by OT.SIGNER_KEY_PAIR_GENERATION requiring a Cryptographic Module to generate signer key pair.

It is also covered by OT.SVD requiring the public key to be protected while inside the SAM.

It is also covered by OT.CRYPTO requiring the usage of endorsed algorithms. It is also covered by OE.SVD_AUTHENTICITY requiring the environment to protect the SVD during transmit from the SAM to the CA.

It is also covered by OE.CA_REQUEST_CERTIFICATE requiring the certification request to be

protected in integrity.

T.ADMIN_IMPERSONATION is covered by OT.SIGNER_MANAGEMENT and OT.PRIVILEGED_USER_AUTHENTICATION requiring any changes to the signer representation and attributes are carried out in an authorised manner.

T. MAINTENANCE_AUTHENTICATION_DISCLOSE is covered by

OT.REFERENCE_SIGNER_AUTHENTICATION_DATA requiring that authentication data be securely handled.

T.AUTHENTICATION_SIGNER_IMPERSONATION is covered by OT.SAD_VERIFICATION requiring that the SAM checks the SAD received in the SAP.

T.SIGNER_AUTHENTICATION_DATA_MODIFIED is covered by OT.SIGNATURE_AUTHENTICATION_DATA_PROTECTION requiring the SAD transported protected in the SAP. It is also covered by

OT.REFERENCE_SIGNER_AUTHENTICATION_DATA requiring that authentication data be securely handled. It is also covered by OT.SAP requiring the integrity of the SAD is protected during transmit in the SAP.

T.SAP_BYPASS is covered by OT.SAP requiring that all steps, including SAD verification, of the SAP must completed.

T.SAP_REPLAY is covered by OT.SAP requiring that the signature activation protocol must be able to resist whole or part of it being replayed.

T.SAD_FORGERY is covered by OT.SAP requiring the SAM to be able to detect if the SAD has been modified during transmit to the SAM.

It is also covered by OT.SIGNATURE_AUTHENTICATION_DATA_PROTECTION requiring signature authentication data to be protected during transmit to the SAM.

It is also covered by OE.SIGNER_AUTHENTICATION_DATA requiring the signer to protect his authentication data.

It is also covered by OE.DEVICE requiring the device used by the signer to participate correctly in the SAP, in particular the device shall not disclose authentication data.

T.SIGNATURE_REQUEST_DISCLOSURE is covered by OE.SAP requiring the protocol to be able to transmit data securely..

T.DTBSR_FORGERY is covered by OT.DTBSR_INTEGRITY requiring the DTBS/R to be to be protected in integrity during transmit to the SAM.

It is also covered by OE.DEVICE requiring the device to participate correctly in the SAP, including sending the SAD containing a link to the data to be signed.

T.SIGNATURE_FORGERY is covered by OT.SIGNATURE_INTEGRITY requiring that the signature is protected in integrity inside the SAM.

It is also covered by OT.CRYPTO requiring the usage of endorsed algorithms.

T.PRIVILEGED_USER_INSERTION is covered by

OT.PRIVILEGED_USER_MANAGEMENT requiring only Privileged User can create new R.Privileged_User and OT.PRIVILEGED_USER_AUTHENTICATION that requires a Privileged User to be authenticated..

T.REFERENCE_PRIVILEGED_USER_AUTHENTICATION_DATA_MODIFICATION is

covered by OT.PRIVILEGED_USER_MANAGEMENT requiring only Privileged User can modify R.Privileged_User and OT.PRIVILEGED_USER_AUTHENTICATION that requires a Privileged User to be authenticated..

It is also covered by OT.PRIVILEGED_USER_PROTECTION requiring the Privileged User to be protected in integrity.

T.AUTHORISATION_DATA_UPDATE is covered by OT.SYSTEM_PROETECTION requiring any unauthorised modification to SAM configuration to be detectable.

T.AUTHORISATION_DATA_DISCLOSE is covered by OT.SYSTEM_PROETECTION requiring any unauthorised modification to SAM configuration to be detectable.

T.CONTEXT_ALTERATION is covered by OT.SYSTEM_PROTECTION requiring any unauthorised modification to SAM configuration to be detectable.

T.AUDIT_ALTERATION is covered by OT.AUDIT_PROTECTION requiring any audit modification can be detected.

T.RANDOM is covered by OT.RNG requiring that random numbers are not predictable and have sufficient entropy.

P.CRYPTO is covered by OT.CRYPTO requiring the usage of endorsed algorithms

P.RANDOM is covered by OT.RNG requiring that random numbers are not predictable and have sufficient entropy.

P.BACKUP is covered by OT.SAM_BACKUP requiring random numbers to meet a specified quality metric.

A.PRIVILEGED_USER is covered by OE.TW4S_CONFORMANT which requires that the system where the SAM operates is compliant with [EN 419241-1] where clause SRG_M.1.8 requires that administrators are trained.

A.SIGNER_ENROLMENT is covered by OE.TW4S_CONFORMANT requiring the operation of the TW4S enrolment of users in a secure way.

A.SIGNER_AUTHENTCIATION_DATA_PROTECTION is covered by OE.SIGNER_AUTHENTICATION_DATA requiring the signer to protect his authentication data.

A.SIGNER_DEVICE is covered by OE.DEVICE requiring the signer's device to be protected against malicious code.

A.CA is covered by OE.CA_REQUEST_CERTIFICATE requiring that the CA will issue certificates containing the SVD.

A.ACCESS_PROTECTED is covered by OE.ENV requiring the SAM be operated in an environment with physical access controls.

A.AUTH_DATA is covered by OE.DEVICE requiring the device to participate correctly in the SAP. **A.CRYPTO** is covered by OE.CRYPTOMODULE CERTIFIED.

A.TSP_AUDITED is covered by OE.ENV requiring that the SAM is operated by a qualified TSP.

A.SEC_REQ is covered by OE.TW4S_CONFORMANT requiring the system where the SAM operates is compliant with [EN 419241-1].

4.3.2.3 Sufficiency for the additional threats

T.Inconsistency addresses the threat arising from inconsistency of TSF data stored in different TOE parts. This threat is countered by OT.TSF_Consistency, which ensures the consistency of TSF data that are replicated between separate TOE parts.

T.Intercept addresses the threat arising from interception of secure data while they are being transmitted between TOE parts. This threat is countered by OT.PROT_Comm, which assures the protection of communication channels between separate TOE parts.

T.Breakdown is covered by OT.Availability, which requires a minimum service provision to be maintain in case of one of the MPCAs has broken down.

T.Update_Compromise is covered by OT.Updates, which requires a secure update mechanism.

5 Extended components definition

5.1 Generation of random numbers (FCS_RNG)

The additional family FCS_RNG (Generation of random numbers) of the Class FCS (Cryptographic Support) is defined in [EN 419221-5] and [EN 419241-2].

Family behaviour

This family defines quality requirements for the generation of random numbers which are intended to be use for cryptographic purposes.

Component levelling:

FCS RNG: Generation of random numbers - 1

Management: FCS_RNG.1

There are no management activities foreseen.

Audit: FCS_RNG.1

There are no actions defined to be auditable.

FCS RNG.1

(Generation of random numbers)

Hierarchical to: No other components.

Dependencies: No dependencies.

FCS_RNG.1.1

The TSF shall provide a [selection: *physical, non-physical true, deterministic, hybrid physical, hybrid deterministic*] random number generator that implements: [assignment: *list of security capabilities*].

FCS_RNG.1.2

The TSF shall provide [selection: bits, octets of bits, numbers [assignment: format of the numbers]] that meet [assignment: a defined quality metric].

Application Note 38 (Application Note 11/29 from [EN 419221-5] / [EN 419241-2]: Applied) A physical random number generator (RNG) produces the random number by a noise source based on physical random processes. A non-physical true RNG uses a noise source based on non-physical random processes like human interaction (key strokes, mouse movement). A deterministic RNG uses a random seed to produce a pseudorandom output. A hybrid RNG combines the principles of physical and deterministic RNGs where a hybrid physical RNG produces at least the amount of entropy the RNG output may contain and the internal state of a hybrid deterministic RNG output contains fresh entropy but less than the output of RNG may contain.

5.2 Basic TSF Self Testing (FPT_TST_EXT)

The additional family FPT_TST_EXT (Basic TSF Self Testing) of the Class FPT (Protection of the TSF) is defined in [EN 419221-5].

Application Note 39

The [EN 419221-5] use FPT TST EXT, but according to [CC2] 7.1.2.1 (49):

"The categorical information consists of a short name of seven characters, with the first three identical to the short name of the class followed by an underscore and the short name of the family as follows XXX_YYY.

This ST uses same format as the certified Protection Profile.

The extended component defined here is a simplified version of FPT_TST.1 in [CC2].

Family behaviour

Components in this family address the requirements for self-testing the TSF for selected correct operation.

Component levelling:

FPT_TST_EXT Basic TSF Self Testing - 1

Management: FPT_TST_EXT.1

There are no management activities foreseen.

Audit: FPT_TST_EXT.1

The following actions should be auditable if FAU_GEN Security audit data generation is included in the PP/ST:

• Indication that TSF self test was completed.

FPT_TST_EXT.1 (Basic TSF Self Testing)

Hierarchical to: No other components.

Dependencies: No dependencies.

FPT_TST_EXT.1.1

The TSF shall run a suite of the following self-tests [selection: *during initial start-up (on power on), periodically during normal operation, at the request of the authorised user, at the conditions [assignment: conditions under which self-tests should occur]*] to demonstrate the correct operation of the TSF: [assignment: *list of additional self-tests run by the TSF*].

5.3 Trusted Update (FPT_TUD_EXT.1)

The additional family FPT_TUD_EXT.1 (Trusted update) of the Class FPT (Protection of the TSF) is defined in [cPP ND].

Family behaviour

Components in this family address the requirements for updating the TOE firmware and/or software.

Component levelling:

- FPT_TUD_EXT.1 Trusted Update requires management tools be provided to update the TOE firmware and software, including the ability to verify the updates prior to installation.
- FPT_TUD_EXT.2 Trusted update based on certificates applies when using certificates as part of trusted update and requires that the update does not install if a certificate is invalid.

Management: FPT_TUD_EXT.1

The following actions could be considered for the management functions in FMT:

- a. Ability to update the TOE and to verify the updates
- b. Ability to update the TOE and to verify the updates using the digital signature capability (FCS_COP.1/SigGen) and [selection: no other functions, [assignment: other cryptographic functions (or other functions) used to support the update capability]]
- c. Ability to update the TOE, and to verify the updates using [selection: digital signature, published hash, no other mechanism] capability prior to installing those updates

Audit: FPT_TUD_EXT.1

The following actions should be auditable if FAU GEN Security audit data generation is

included in the PP/ST:

- a. Initiation of the update process.
- b. Any failure to verify the integrity of the update

FPT_TUD_EXT.1

(Trusted Update)

Hierarchical to: No other components

Dependencies: FCS_COP.1/SigGen Cryptographic operation (for Cryptographic Signature and Verification), or FCS_COP.1/Hash Cryptographic operation (for cryptographic hashing)

FPT_TUD_EXT.1.1

The TSF shall provide [assignment: Administrators] the ability to query the currently executing version of the TOE firmware/software and [selection: the most recently installed version of the TOE firmware/software; no other TOE firmware/software version].

FPT_TUD_EXT.1.2

The TSF shall provide [assignment: Administrators] the ability to manually initiate updates to TOE firmware/software and [selection: support automatic checking for updates, support automatic updates, no other update mechanism].

FPT_TUD_EXT.1.3

The TSF shall provide means to authenticate firmware/software updates to the TOE using a

[selection: digital signature mechanism, published hash] prior to installing those updates.

6 Security requirements

6.1 Security functional requirements

6.1.1 Use of requirement specifications

Common Criteria allows several operations to be performed on functional requirements; refinement, selection, assignment, and iteration are defined in paragraph 2.1.4 of [CC2]. Each of these operations is used in this ST.

The **refinement** operation is used to add detail to a requirement, and thus further restricts a requirement. Refinement of security requirements is either (i) denoted by the word "refinement" in **bold** text and the added or changed words are in bold text, or (ii) included in text as **bold** text and marked by a footnote. In cases where words from a CC requirement were deleted, a separate attachment indicates the words that were removed.

The selection operation is used to select one or more options provided by the CC in stating a requirement. Selections that have been made by the PP authors or CC authors are denoted as <u>underlined text</u> and the original text of the component is given by a footnote. Selections to be filled in by the ST author appear in square brackets with an indication that a selection is to be made, [selection:], and are italicized. Selections filled in by the ST author are denoted as <u>double</u> <u>underlined text</u> and a foot note where the selection choices from the PP are listed.

The **assignment** operation is used to assign a specific value to an unspecified parameter, such as the length of a password. Assignments that have been made by the PP authors are denoted by showing as <u>underlined text</u> and the original text of the component is given by a footnote. Assignments to be filled in by the ST author appear in square brackets with an indication that an assignment is to be made [assignment:], and are italicized. In some cases, the assignment made by the PP authors defines a selection to be performed by the ST author. Thus, this text is italicized like this. Assignments filled in by the ST author are denoted as <u>double underlined text</u>.

The **iteration** operation is used when a component is repeated with varying operations. Iteration is denoted by showing a slash "/", and the iteration indicator after the component identifier.

For a distributed TOE, the functional security requirements need to be met by the TOE as a whole, but not all SFRs will necessarily be implemented by all TOE parts. The following categories are defined in order to specify when SFRs are to be implemented by one or all TOE parts:

- All parts separately ('All') All TOE parts that comprise the distributed TOE must independently satisfy the requirement.
- At least one part ('One') This requirement must be fulfilled by at least one part within the distributed TOE.
- All parts together ('Distributed') This requirement must be fulfilled jointly by all TOE parts, in a distributed way.

In the case of the Trident:

• **Table 6.1.** specifies how each of the SFRs in this ST must be met, using the categories above. 'One' category means that this requirement must be fulfilled by the MPCA addressed by (local or external) client application.

Description	СМ	SAM	Additional SFRs	Distri- buted structure
Security audit data generation (FAU)				
Audit data generation	FAU_GEN.1/CM	FAU_GEN.1/SAM		All
User identity association	FAU_GEN.2/CM	FAU_GEN.2/SAM		All
Guarantees of audit data availability	FAU_STG.2	-		All
Cryptographic support (FCS)				
Cryptographic key	FCS_CKM.1/RSA_d_key_gen	FCS_CKM.1/invoke_CM:RSA_d_key_gen		Distributed
generation	FCS_CKM.1/RSA_dtd_key_gen	FCS_CKM.1/invoke_CM:RSA_dtd_key_gen		Distributed
	FCS_CKM.1/RSA_mp_key_gen	FCS_CKM.1/invoke_CM:RSA_mp_key_gen		Distributed
	FCS_CKM.1/RSA_nd_key_gen	FCS_CKM.1/invoke_CM:RSA_nd_key_gen		All
	FCS_CKM.1/EC_d_key_gen	FCS_CKM.1/invoke_CM:EC_d_key_gen		Distributed
	FCS_CKM.1/EC_nd_key_gen	FCS_CKM.1/invoke_CM:EC_nd_key_gen		All
	FCS_CKM.1/AES_key_gen	-		All
	FCS_CKM.1/3DES_key_gen	-		All
	FCS_CKM.1/ARIA_key_gen	-		All
	FCS_CKM.1/SEED_key_gen			All
	FCS_CKM.1/TOTP_shared secret	FCS_CKM.1/invoke_CM_TOTP_shared_secret		All
	FCS_CKM.1/SPHINCS+_key_gen	FCS_CKM.1/invoke_CM:SPHINCS+_key_gen		All
	FCS_CKM.1/TLS_key_gen			One
	FCS_CKM.1/RSA_nd_key_gen			One
	FCS_CKM.1/AES_key_gen			One
	FCS_CKM.1/Kyber			All
Cryptographic key distribution	-	-	FCS_CKM.2	All
Cryptographic key destruction	FCS_CKM.4/CM	FCS_CKM.4/SAM		All

Description	СМ	SAM	Additional SFRs	Distri- buted structure
Cryptographic operation	FCS_COP.1/RSA_d_digsig	FCS_COP.1/invoke_CM:RSA_d_digsig		Distributed
	FCS_COP.1/RSA_nd_digsig	FCS_COP.1/invoke_CM:RSA_nd_digsig		One
	FCS_COP.1/SPHINCS+_nd_digsig	FCS_COP.1/invoke_CM:SPHINCS+_nd_digsig		One
	FCS_COP.1/RSA_validate_digsig	FCS_COP.1/invoke_CM:RSA_validate_digsig		One
	-	FCS_COP.1/SAM_RSA_validate_digsig		One
	FCS_COP.1/SPHINCS +_validate_digsig	FCS_COP.1/invoke_CM:SPHINCS+_validate_digsig		One One
	FCS_COP.1/nd_ECDSA	FCS_COP.1/invoke_CM:nd_ECDSA		One
	FCS_COP.1/nd_Schnorr	FCS_COP.1/invoke_CM:nd_Schnorr		One
	FCS_COP.1/d_ECDSA	FCS_COP.1/invoke_CM:d_ECDSA		Distributed
	FCS_COP.1/d_ECDH	-		Distributed
	FCS_COP.1/nd_ECDH	-		One
	FCS_COP.1/hash	FCS_COP.1/SAM_hash		One
	FCS_COP.1/keyed-hash			One
	FCS_COP.1/AES_enc_dec	-		One
	FCS_COP.1/3DES_enc_dec	-		One
	FCS_COP.1/ARIA_enc_dec	-		One
	FCS_COP.1/SEED_enc_dec	FCS_COP.1/SAM_key_derivation		One
	FCS_COP.1/RSA_d_dec	FCS_COP.1/SAM_TOTP_verification		Distributed
	FCS_COP.1/RSA_nd_dec	-		One
	FCS_COP.1/RSA_nd_enc			One
	FCS_COP.1/key_derivation			One
	FCS_COP.1/TOTP_verification			One
	FCS_COP.1/cmac operation			One
Generation of random numbers	FCS_RNG.1	-		One
User data protection (FDP)				
Subset access control	FDP_ACC.1/KeyUsage	-		All
	FDP_ACC.1/CM_Backup	-		All
	-	FDP_ACC.1/Privileged User Creation		All
	-	FDP_ACC.1/Signer Creation		All
	-	FDP_ACC.1/Signer Key Pair Generation		All
	-	FDP_ACC.1/Signer Maintenance		All
	-	FDP_ACC.1/Supply DTBS/R		All
	-	FDP_ACC.1/Signing		All
	-	FDP_ACC.1/SAM Maintenance		All
	-	FDP_ACC.1/SAM Backup		All

Description	СМ	SAM	Additional SFRs	Distri- buted structure
Security attribute-based	FDP_ACF.1/KeyUsage	-		All
access control	FDP_ACF.1/CM_Backup	-		All
	-	FDP_ACF.1/Privileged User Creation		All
	-	FDP_ACF.1/Signer Creation		All
	-	FDP_ACF.1/Signer Key Pair Generation		All
	-	FDP_ACF.1/Signer Maintenance		All
	-	FDP_ACF.1/Supply DTBS/R		All
	-	FDP_ACF.1/Signing		All
	-	FDP_ACF.1/SAM Maintenance		All
	-	FDP_ACF.1/SAM Backup		All
Subset information flow	FDP_IFC.1/KeyBasics	-		All
control	-	FDP_IFC.1/Signer		All
	-	FDP_IFC.1/Privileged User		All
Simple security attributes	FDP_IFF.1/KeyBasics	-		All
	-	FDP_IFF.1/Signer		All
	-	FDP_IFF.1/Privileged User		All
Export of user data with	-	FDP_ETC.2/Signer		All
security attributes	-	FDP_ETC.2/Privileged User		All
Import of user data with		FDP_ITC.2/Signer		All
security attributes		FDP_ITC.2/Privileged User		All
Stored data integrity monitoring and action	FDP_SDI.2	-		All
Subset residual information protection	FDP_RIP.1	-		All
Basic data exchange confidentiality	-	FDP_UCT.1		All
Data exchange integrity	-	FDP_UIT.1		All
Identification and authentication (FIA)				
Authentication failure handling	FIA_AFL.1/CM authentication FIA_AFL.1/CM_authorisation	-		All All
	-	FIA_AFL.1/SAM		All
Timing of identification	FIA_UID.1/CM	-		One
		FIA_UID.2/SAM		One
Timing of authentication	FIA_UAU.1/CM		<u> </u>	One
	-	FIA_UAU.1/SAM		One
Multiple authentication	-	FIA_UAU.5/Signer		One
mechanisms	-	FIA_UAU.5/Privileged User		One

Description	СМ	SAM	Additional SFRs	Distri- buted structure
Re-authenticating	FIA_UAU.6/AKeyAuth	-		One
	FIA_UAU.6/GenKeyAuth	-		One
User attribute definition	-	FIA_ATD.1		All
User-subject binding	-	FIA_USB.1		All
Security management (FMT)				
Management of security	FMT_MSA.1/GenKeys	-		All
attributes	FMT_MSA.1/AKeys	-		All
	-	FMT_MSA.1/Signer		All
	-	FMT_MSA.1/Privileged User		All
Secure security attributes	-	FMT_MSA.2		All
Static attribute	FMT_MSA.3/Keys	-		All
initialization	-	FMT_MSA.3/Signer		All
	-	FMT_MSA.3/Privileged User		All
Management of TSF data	FMT_MTD.1/Unblock	-		All
	FMT_MTD.1/AuditLog	-		All
	-	FMT_MTD.1/SAM		All
Security management functions	FMT_SMF.1/CM	FMT_SMF.1/SAM		All
Security roles	FMT_SMR.1/CM	FMT_SMR.2/SAM		All
			FMT_MOF.1/	One
			ManualUpdate	
Protection of the TSF (FPT)				
Reliable time stamps	FPT_STM.1/CM	FPT_STM.1/SAM		All
Failure with preservation of secure state	FPT_FLS.1	-		All
Passive detection of physical attack	FPT_PHP.1	-		All
Resistance to physical attack	FPT_PHP.3	-		All
Basic TSF Self Testing	FPT_TST_EXT.1	-		All
Replay detection	-	FPT_RPL.1		One
Inter-TSF basic TSF data consistency		FPT_TDC.1		All
Internal TSF consistency			FPT_TRC.1	All

Description	СМ	SAM	Additional SFRs	Distri- buted structure
Mutual trusted acknowledgement			FPT_SSP.2	All
Basic Internal TSF Data Transfer Protection			FPT_ITT.1	All
Trusted Update			FPT_TUD_EXT.	1 One
Resource utilisation (FRU)				
Degraded fault tolerance			FRU_FLT.1	All
Limited fault tolerance			FRU_FLT.2	One
Trusted path/channels (FTP)				
Trusted path	FTP_TRP.1/Local	-	-	One
	FTP_TRP.1/Admin	-	-	One
	FTP_TRP.1/External	-	-	One
	-	FTP_TRP.1/SSA	-	One
	-	FTP_TRP.1/SIC	-	One
			FTP_TRP.1/ Trusted Update	One
Inter-TSF trusted channel		FTP_ITC.1/CM		One

Table 6.1 Functional Security Requirements for the distributed structure of the Trident

6.1.2 SFRs of the Cryptographic Module (CM)

6.1.2.1 Security audit data generation (FAU)

FAU_GEN.1/CM

(Audit data generation)

Hierarchical to: No other components.

Dependencies: FPT_STM.1 Reliable time stamps

FAU_GEN.1.1/CM

The TSF shall be able to generate an audit record of the following auditable events:

- a) Start-up and shutdown of the audit functions;
- b) All auditable events for the <u>not specified</u>¹⁴ level of audit;
- c) <u>Startup of the TOE;</u>
- d) <u>Shutdown of the TOE;</u>
- e) <u>Cryptographic key generation (FCS_CKM.1/*);</u>

¹⁴[selection, choose one of: minimum, basic, detailed, not specified]

- f) <u>Cryptographic key destruction (FCS_CKM.4/CM);</u>
- g) <u>Failure of the random number generator (FCS_RNG.1);</u>
- h) <u>Authentication and authorisation failure handling (FIA_AFL.1/*): all unsuccessful</u> <u>authentication or authorisation attempts, the reaching of the threshold for the unsuccessful</u> <u>authentication or authorisation attempts and the blocking actions taken;</u>
- i) <u>All attempts to import or export keys (FDP_IFF.1/KeyBasics);</u>
- j) <u>All modifications to attributes of keys (FDP_ACF.1/KeyUsage, FMT_MSA.1/GenKeys and FMT_MSA.1/AKeys);</u>
- k) <u>Backup and restore (FDP_ACF.1/CM_Backup): use of any backup function, use of any restore function, unsuccessful restore because of detection of modification of the backup data;</u>
- l) <u>Integrity errors detected for keys (FDP_SDI.2);</u>
- m) <u>Failures to establish secure channels (FTP_TRP.1/Local, FTP_TRP.1/Admin¹⁵, FTP_TRP.1/External);</u>
- n) <u>Self-test completion (FPT_TST_EXT.1);</u>
- o) <u>Failures detected by the TOE (FPT_FLS.1);</u>
- p) <u>All administrative actions (FMT_SMF.1, FMT_MSA.1 (all iterations), FMT_MSA.3/Keys);</u>
- q) <u>Unblocking of access (FMT_MTD.1/Unblock);</u>
- r) Modifications to audit parameters (affecting the content of the audit log) (FAU_GEN.1);
- s) Failures to establish secure channels among different TOE parts,
- t) Pre-generation of prime numbers for the RSA key-pairs,
- u) Initiation of the update process,
- v) Any failure to verify the integrity of the update,
- w) Cryptographic key distribution (FCS_CKM.2)¹⁶.

FAU_GEN.1.2/CM

The TSF shall record within each audit record at least the following information:

- a) Date and time of the event, type of event, subject identity (if applicable), and the outcome (success or failure) of the event; and
- b) For each audit event type, based on the auditable event definitions of the functional components included in the ST: <u>identifier of the related MPCA</u>, <u>human readable descriptive</u> string about the related event¹⁷.

FAU_GEN.2/CM

(User identity association)

Hierarchical to: No other components.

Dependencies: FAU_GEN.1 Audit data generation

¹⁵[refinement]

¹⁶[assignment: other specifically defined auditable events]

¹⁷[assignment: other audit relevant information]

FIA_UID.1 Timing of identification

FAU_GEN.2.1/CM

For audit events resulting from actions of identified users, the TSF shall be able to associate each auditable event with the identity of the user that caused the event.

FAU_STG.2

(Guarantees of audit data availability)

Hierarchical to: FAU_STG.1 Protected audit trail storage

Dependencies: FAU_GEN.1 Audit data generation

FAU STG.2.1

The TSF shall protect the stored audit records in the audit trail from unauthorised deletion.

FAU_STG.2.2

The TSF shall be able to \underline{detect}^{18} unauthorised modifications to the stored audit records in the audit trail.

FAU_STG.2.3

The TSF shall ensure that \underline{all}^{19} stored audit records will be maintained when the following conditions occur: <u>audit storage exhaustion</u>²⁰.

6.1.2.2 Cryptographic support (FCS)

FCS_CKM.1/RSA_d_key_gen (Cryptographic key generation)

Hierarchical to: No other components.

Dependencies: [FCS_CKM.2 Cryptographic key distribution, or FCS_COP.1 Cryptographic operation]

FCS_CKM.4 Cryptographic key destruction

FCS_CKM.1.1/RSA_d_key_gen

The TSF shall generate **RSA key pairs²¹** in accordance with a specified cryptographic key generation algorithm <u>distributed RSA</u>²² and specified cryptographic key sizes <u>2048</u>, <u>3072</u>, <u>4096</u> and <u>6144</u> bits²³ that meet the following: [TS 119312], [PKCS #1] and [FIPS 186-5]²⁴.

FCS_CKM.1/RSA_dtd_key_gen (Cryptographic key generation)

Hierarchical to: No other components.

Dependencies: [FCS_CKM.2 Cryptographic key distribution, or FCS_COP.1 Cryptographic operation]

FCS_CKM.4 Cryptographic key destruction

FCS_CKM.1.1/RSA_dtd_key_gen

¹⁸ [selection, choose one of: prevent, detect]

¹⁹[assignment: metric for saving audit records]

²⁰ [selection: audit storage exhaustion, failure, attack]

²¹[refinement: cryptographic keys]

²²[assignment: cryptographic key generation algorithm]

²³[assignment: cryptographic key sizes]

²⁴[assignment: list of standards]

The TSF shall generate **RSA key pairs**²⁵ in accordance with a specified cryptographic key generation algorithm <u>distributed RSA using trusted dealer</u>²⁶ and specified cryptographic key sizes 2048, 3072, 4096 and 6144 bits²⁷ that meet the following: [TS 119312], [PKCS #1] and [FIPS 186-5]²⁸.

FCS_CKM.1/RSA_mp_key_gen (Cryptographic key generation)

Hierarchical to: No other components.

Dependencies: [FCS_CKM.2 Cryptographic key distribution, or FCS_COP.1 Cryptographic operation]

FCS_CKM.4 Cryptographic key destruction

FCS_CKM.1.1/RSA_mp_key_gen

The TSF shall generate **RSA key pairs²⁹** in accordance with a specified cryptographic key generation algorithm <u>distributed multi-prime RSA</u>³⁰ and specified cryptographic key sizes <u>3072</u> (with 3 primes), 4096 and 6144 (with 3 or 4 primes) bits³¹ that meet the following: [PKCS #1] and [Silverman]³².

FCS_CKM.1/RSA_nd_key_gen (Cryptographic key generation)

Hierarchical to: No other components.

Dependencies: [FCS_CKM.2 Cryptographic key distribution, or FCS_COP.1 Cryptographic operation]

FCS_CKM.4 Cryptographic key destruction

FCS_CKM.1.1/RSA_nd_key_gen

The TSF shall generate **RSA key pairs**³³ in accordance with a specified cryptographic key generation algorithm <u>non-distributed RSA</u>³⁴ and specified cryptographic key sizes <u>2048</u>, <u>3072</u>, <u>4096</u> and <u>6144 bits</u>³⁵ that meet the following: <u>[TS 119312]</u>, <u>[PKCS #1]</u> and <u>[FIPS 186-5]</u>³⁶.

FCS_CKM.1/EC_d_key_gen

(Cryptographic key generation)

Hierarchical to: No other components.

Dependencies: [FCS_CKM.2 Cryptographic key distribution, or FCS_COP.1 Cryptographic operation]

FCS_CKM.4 Cryptographic key destruction

FCS_CKM.1.1/EC_d_key_gen

²⁸[assignment: list of standards]

³¹[assignment: cryptographic key sizes]

³³The refinement substitutes "cryptographic keys" by "RSA key pairs" because it clearly addresses the RSA key pairs key generation.

³⁴[assignment: cryptographic key generation algorithm]

³⁵[assignment: cryptographic key sizes]

³⁶[assignment: list of standards]

²⁵[refinement: cryptographic keys]

²⁶[assignment: cryptographic key generation algorithm]

²⁷[assignment: cryptographic key sizes]

²⁹[refinement: cryptographic keys]

³⁰[assignment: cryptographic key generation algorithm]

³²[assignment: list of standards]

The TSF shall generate **elliptic-curve key-pairs**³⁷ in accordance with a specified cryptographic key generation algorithm <u>ECC Key Pair Generation (in a distributed way)</u>³⁸ and specified cryptographic key sizes $224 \text{ to } 521 \text{ bits}^{39}$ that meet the following: [SP800-56A]⁴⁰.

FCS_CKM.1/EC_nd_key_gen

(Cryptographic key generation)

Hierarchical to: No other components.

Dependencies: [FCS_CKM.2 Cryptographic key distribution, or FCS_COP.1 Cryptographic operation]

FCS_CKM.4 Cryptographic key destruction

FCS_CKM.1.1/EC_nd_key_gen

The TSF shall generate **elliptic-curve key-pairs**⁴¹ in accordance with a specified cryptographic key generation algorithm <u>ECC Key Pair Generation (in a non-distributed way)</u>⁴² and specified cryptographic key sizes $\underline{224 \text{ to } 571 \text{ bits}^{43}}$ that meet the following: [SP800-56A]⁴⁴.

FCS_CKM.1/AES_key_gen (Cryptographic key generation)

Hierarchical to: No other components.

Dependencies: [FCS_CKM.2 Cryptographic key distribution, or FCS_COP.1 Cryptographic operation]

FCS_CKM.4 Cryptographic key destruction

FCS_CKM.1.1/AES_key_gen

The TSF shall generate **AES keys⁴⁵** in accordance with a specified cryptographic key generation algorithm <u>using an approved random number generator</u>⁴⁶ and specified cryptographic key sizes 256 <u>bits</u>⁴⁷ that meet the following: [SP800-57]⁴⁸.

FCS_CKM.1/3DES_key_gen (Cryptographic key generation)

Hierarchical to: No other components.

Dependencies: [FCS_CKM.2 Cryptographic key distribution, or FCS_COP.1 Cryptographic operation]

FCS_CKM.4 Cryptographic key destruction

FCS_CKM.1.1/3DES_key_gen

The TSF shall generate **3DES keys⁴⁹** in accordance with a specified cryptographic key generation

³⁷The refinement substitutes "cryptographic keys" by "elliptic-curve key-pairs" because it clearly addresses the ECC key generation.

⁴⁶[assignment: cryptographic key generation algorithm]

³⁸[assignment: cryptographic key generation algorithm]

³⁹[assignment: cryptographic key sizes]

⁴⁰[assignment: list of standards]

⁴¹The refinement substitutes "cryptographic keys" by "elliptic-curve key-pairs" because it clearly addresses the ECC key generation.

⁴²[assignment: cryptographic key generation algorithm]

⁴³[assignment: cryptographic key sizes]

⁴⁴[assignment: list of standards]

⁴⁵The refinement substitutes "cryptographic keys" by "AES keys" because it clearly addresses the AES key generation.

⁴⁷[assignment: cryptographic key sizes]

⁴⁸[assignment: list of standards]

⁴⁹The refinement substitutes "cryptographic keys" by "3DES keys" because it clearly addresses the 3DES key generation.

algorithm <u>using an approved random number generator</u>⁵⁰ and specified cryptographic key sizes <u>112</u> and <u>168 bits</u>⁵¹ that meet the following: [SP800-57]⁵².

FCS_CKM.1/ARIA_key_gen(Cryptographic key generation)

Hierarchical to: No other components.

Dependencies: [FCS_CKM.2 Cryptographic key distribution, or FCS_COP.1 Cryptographic operation]

FCS_CKM.4 Cryptographic key destruction

FCS_CKM.1.1/ARIA_key_gen

The TSF shall generate **ARIA keys**⁵³ in accordance with a specified cryptographic key generation algorithm <u>using an approved random number generator</u>⁵⁴ and specified cryptographic key sizes <u>128</u>, <u>192 and 256 bits</u>⁵⁵ that meet the following: [SP800-57]⁵⁶.

FCS_CKM.1/SEED_key_gen (Cryptographic key generation)

Hierarchical to: No other components.

Dependencies: [FCS_CKM.2 Cryptographic key distribution, or FCS_COP.1 Cryptographic operation]

FCS_CKM.4 Cryptographic key destruction

FCS_CKM.1.1/SEED_key_gen

The TSF shall generate **SEED keys**⁵⁷ in accordance with a specified cryptographic key generation algorithm <u>using an approved random number generator</u>⁵⁸ and specified cryptographic key sizes $\underline{128}$ <u>bits</u>⁵⁹ that meet the following: [SP800-57]⁶⁰.

FCS_CKM.1/TOTP_shared_secret (Cryptographic key generation)

Hierarchical to: No other components.

Dependencies: [FCS_CKM.2 Cryptographic key distribution, or FCS_COP.1 Cryptographic operation]

FCS_CKM.4 Cryptographic key destruction

FCS_CKM.1.1/TOTP_shared_secret

The TSF shall generate **TOTP_shared secrets**⁶¹ in accordance with a specified cryptographic key generation algorithm <u>using an approved random number generator</u>⁶² and specified cryptographic

⁵⁴[assignment: cryptographic key generation algorithm]

⁵⁵[assignment: cryptographic key sizes]

⁵⁶[assignment: list of standards]

⁵⁷The refinement substitutes "cryptographic keys" by "SEED keys" because it clearly addresses the SEED key generation.

⁵⁸[assignment: cryptographic key generation algorithm]

⁵⁹[assignment: cryptographic key sizes]

⁶⁰[assignment: list of standards]

⁵⁰[assignment: cryptographic key generation algorithm]

⁵¹[assignment: cryptographic key sizes]

⁵²[assignment: list of standards]

⁵³The refinement substitutes "cryptographic keys" by "ARIA keys" because it clearly addresses the ARIA key generation.

⁶¹[refinement: cryptographic keys]

⁶²[assignment: cryptographic key generation algorithm]

key sizes 256 bits⁶³ that meet the following: [SP800-57] and [RFC6238]⁶⁴.

FCS_CKM.1/SPHINCS+_key_gen (Cryptographic key generation)

Hierarchical to: No other components.

Dependencies: [FCS_CKM.2 Cryptographic key distribution, or FCS_COP.1 Cryptographic operation]

FCS_CKM.4 Cryptographic key destruction

FCS_CKM.1.1/SPHINCS+_key_gen

The TSF shall generate **SPHINCS+ key pairs ((SK.seed,PK.seed) and (SK.prf,PK.prf))**⁶⁵ in accordance with a specified cryptographic key generation algorithm <u>using an approved random</u> <u>number generator</u>⁶⁶ and specified cryptographic key sizes <u>512 and 1024 bits</u>^{67 68} that meet the following: <u>[NIST.IR.8240] and [SPHINCS+]</u>⁶⁹.

FCS_CKM.1/TLS_key_gen(Cryptographic key generation)

Hierarchical to: No other components.

Dependencies: [FCS_CKM.2 Cryptographic key distribution, or FCS_COP.1 Cryptographic operation]

FCS_CKM.4 Cryptographic key destruction

FCS_CKM.1.1/TLS_key_gen

The TSF shall generate **master secrets**⁷⁰ in accordance with a specified cryptographic key generation algorithm <u>PRF</u>⁷¹ and specified cryptographic key sizes <u>384 bits (48 bytes)</u>⁷² that meet the following: [RFC5246]⁷³.

FCS_CKM.1/Kyber

(Cryptographic key generation)

Hierarchical to: No other components.

Dependencies: [FCS_CKM.2 Cryptographic key distribution, or FCS_COP.1 Cryptographic operation]

FCS_CKM.4 Cryptographic key destruction

FCS_CKM.1.1/Kyber

The TSF shall generate Kyber.CCAKEM key pairs⁷⁴ in accordance with a specified cryptographic

⁶⁴[assignment: list of standards]

⁶⁵[refinement: cryptographic keys]

⁶⁶[assignment: cryptographic key generation algorithm]

⁶⁷ where the private key consists of one 256(or 512)-bit random SK.seed to generate the WOTS+ and FORS secret keys, and one 256(or 512)-bit random SK.prf, used for the randomized message digest

⁶⁸[assignment: cryptographic key sizes]

⁶⁹[assignment: list of standards]

⁷⁰The refinement substitutes "cryptographic keys" by "master secrets" because it clearly addresses the master secrets generation.

⁷¹[assignment: cryptographic key generation algorithm]

⁷²[assignment: cryptographic key sizes]

⁷³[assignment: list of standards]

⁷⁴[refinement: cryptographic keys]

⁶³[assignment: cryptographic key sizes]

key generation algorithm <u>Kyber.CCAKEM.KeyGen</u>⁷⁵ and specified (**public and secret**) **cryptographic key sizes**⁷⁶ (800, 1632), (1184, 2400) and (1568, 3168) bits⁷⁷ that meet the following: [Kyber], and [NIST IR 8413]⁷⁸.

FCS_CKM.4/CM

(Cryptographic key destruction)

Hierarchical to: No other components.

Dependencies: [FDP_ITC.1 Import of user data without security attributes, or

FDP_ITC.2 Import of user data with security attributes, or

FCS_CKM.1 Cryptographic key generation]

FCS_CKM.4.1/CM

The TSF shall destroy cryptographic keys in accordance with a specified cryptographic key destruction method <u>zeroization</u>⁷⁹ that meets the following: [FIPS 140-3], and [ISO19790], section $7.9.7^{80}$.

FCS_COP.1/RSA_d_digsig (Cryptographic operation)

Hierarchical to: No other components.

Dependencies: [FDP_ITC.1 Import of user data without security attributes, or

FDP_ITC.2 Import of user data with security attributes, or

FCS_CKM.1 Cryptographic key generation]

FCS_CKM.4 Cryptographic key destruction

FCS_COP.1.1/RSA_d_digsig

The TSF shall perform <u>creation of digital signature and seal</u>⁸¹ in accordance with a specified cryptographic algorithm <u>distributed RSA signature generation</u>⁸² and cryptographic key sizes <u>2048</u>, <u>3072</u>, 4096 and 6144 bits⁸³ that meet the following: [TS 119312], RSASSA-PKCS1-v1 5 and RSASSA-PSS according to [PKCS #1] and [FIPS 186-5]⁸⁴.

FCS_COP.1/RSA_nd_digsig

(Cryptographic operation)

Hierarchical to: No other components.

Dependencies: [FDP_ITC.1 Import of user data without security attributes, or

FDP_ITC.2 Import of user data with security attributes, or

⁷⁵[assignment: cryptographic key generation algorithm]

⁷⁶ [refinement: cryptographic key sizes]

⁷⁷[assignment: cryptographic key sizes]

⁷⁸[assignment: list of standards]

⁷⁹[assignment: cryptographic key destruction method]

⁸⁰[assignment: list of standards]

⁸¹[assignment: list of cryptographic operations]

⁸²[assignment: cryptographic algorithm]

⁸³[assignment: cryptographic key sizes]

⁸⁴[assignment: list of standards]

FCS_CKM.1 Cryptographic key generation]

FCS_CKM.4 Cryptographic key destruction

FCS_COP.1.1/RSA_nd_digsig

The TSF shall perform <u>creation of digital signature and seal</u>⁸⁵ in accordance with a specified cryptographic algorithm <u>non-distributed RSA signature generation</u>⁸⁶ and cryptographic key sizes <u>2048, 3072, 4096 and 6144 bits</u>⁸⁷ that meet the following: [TS 119312], RSASSA-PKCS1-v1_5 and RSASSA-PSS according to [PKCS #1] and [FIPS 186-5]⁸⁸.

FCS_COP.1/SPHINCS+_nd_digsig (Cryptographic operation)

Hierarchical to: No other components.

Dependencies: [FDP_ITC.1 Import of user data without security attributes, or

FDP_ITC.2 Import of user data with security attributes, or

FCS_CKM.1 Cryptographic key generation]

FCS_CKM.4 Cryptographic key destruction

FCS_COP.1.1/SPHINCS+_nd_digsig

The TSF shall perform <u>creation of digital signature and seal</u>⁸⁹ in accordance with a specified cryptographic algorithm <u>SPHINCS signature</u>⁹⁰ and cryptographic key sizes <u>512 and 1024 bits</u>⁹¹ that meet the following: [<u>SPHINCS+]</u>⁹².

FCS_COP.1/RSA_validate_digsig(Cryptographic operation)

Hierarchical to: No other components.

Dependencies: [FDP_ITC.1 Import of user data without security attributes, or

FDP_ITC.2 Import of user data with security attributes, or

FCS CKM.1 Cryptographic key generation]

FCS_CKM.4 Cryptographic key destruction

FCS_COP.1.1/RSA_validate_digsig

The TSF shall perform <u>verification of digital signatures and seals</u>⁹³ in accordance with a specified cryptographic algorithm <u>RSA signature verification</u>⁹⁴ and cryptographic key sizes <u>2048</u>, <u>3072</u>, <u>4096</u> and <u>6144 bits</u>⁹⁵ that meet the following: [TS 119312], RSASSA-PKCS1-v1_5 and RSASSA-PSS</u>

⁸⁵[assignment: list of cryptographic operations]

⁸⁶[assignment: cryptographic algorithm]

⁸⁷[assignment: cryptographic key sizes]

⁸⁸[assignment: list of standards]

⁸⁹[assignment: list of cryptographic operations]

⁹⁰[assignment: cryptographic algorithm]

⁹¹[assignment: cryptographic key sizes]

⁹²[assignment: list of standards]

⁹³[assignment: list of cryptographic operations]

⁹⁴[assignment: cryptographic algorithm]

⁹⁵[assignment: cryptographic key sizes]

according to [PKCS#1] and [FIPS 186-5]⁹⁶.

FCS_COP.1/SPHINCS+_validate_digsig

(Cryptographic operation)

Hierarchical to: No other components.

Dependencies: [FDP_ITC.1 Import of user data without security attributes, or

FDP_ITC.2 Import of user data with security attributes, or

FCS_CKM.1 Cryptographic key generation]

FCS_CKM.4 Cryptographic key destruction

FCS_COP.1.1/SPHINCS+_validate_digsig

The TSF shall perform <u>verification of digital signatures and seals</u>⁹⁷ in accordance with a specified cryptographic algorithm <u>a combination of one FORS verification and several WOTS+ signature</u> <u>verification</u>⁹⁸ and cryptographic key sizes <u>512 and 1024 bits</u>⁹⁹ that meet the following: <u>[SPHINCS+]</u>¹⁰⁰.

FCS_COP.1/nd_ECDSA

(Cryptographic operation)

Hierarchical to: No other components.

Dependencies: [FDP_ITC.1 Import of user data without security attributes, or

FDP_ITC.2 Import of user data with security attributes, or

FCS_CKM.1 Cryptographic key generation]

FCS_CKM.4 Cryptographic key destruction

FCS_COP.1.1/nd_ECDSA

The TSF shall perform <u>digital signature and seal creation and verification</u>¹⁰¹ in accordance with a specified cryptographic algorithm <u>ECDSA/ECC over GF(p) and over GF(2^m) (in a non-distributed</u> <u>way)</u>¹⁰² and cryptographic key sizes: <u>224</u>, <u>233</u>, <u>239</u>, <u>256</u>, <u>272</u>, <u>283</u>, <u>304</u>, <u>359</u>, <u>384</u>, <u>409</u>, <u>431</u>, <u>521</u> and <u>571 bits</u>¹⁰³ that meet the following: [FIPS 186-5]¹⁰⁴.

FCS_COP.1/nd_Schnorr

(Cryptographic operation)

Hierarchical to: No other components.

Dependencies: [FDP_ITC.1 Import of user data without security attributes, or

FDP_ITC.2 Import of user data with security attributes, or

FCS_CKM.1 Cryptographic key generation]

⁹⁶[assignment: list of standards]

⁹⁷[assignment: list of cryptographic operations]

⁹⁸[assignment: cryptographic algorithm]

⁹⁹[assignment: cryptographic key sizes]

¹⁰⁰[assignment: list of standards]

¹⁰¹[assignment: list of cryptographic operations]

¹⁰²[assignment: cryptographic algorithm]

¹⁰³[assignment: cryptographic key sizes]

¹⁰⁴[assignment: list of standards]

FCS_CKM.4 Cryptographic key destruction

FCS_COP.1.1/nd_Schnorr

The TSF shall perform <u>digital signature and seal creation and verification</u>¹⁰⁵ in accordance with a specified cryptographic algorithm <u>ECDSA/ECC over GF(p) and over GF(2^m) (in a non-distributed</u> way)¹⁰⁶ and cryptographic key sizes: <u>224, 233, 239, 256, 272, 283, 304, 359, 384, 409, 431, 521 and</u> <u>571 bits</u>¹⁰⁷ that meet the following: [FIPS 186-5] and [Schnorr]¹⁰⁸.

FCS_COP.1/d_ECDSA

(Cryptographic operation)

Hierarchical to: No other components.

Dependencies: [FDP_ITC.1 Import of user data without security attributes, or

FDP_ITC.2 Import of user data with security attributes, or

FCS_CKM.1 Cryptographic key generation]

FCS_CKM.4 Cryptographic key destruction

FCS_COP.1.1/d_ECDSA

The TSF shall perform <u>digital signature and seal creation and verification</u>¹⁰⁹ in accordance with a specified cryptographic algorithm <u>ECDSA/ECC over GF(p) (in a distributed way)</u>¹¹⁰ and cryptographic key sizes: <u>224, 239, 256, 320, 384, 512 and 521 bits</u>¹¹¹ that meet the following: [<u>FIPS</u> <u>186-5]</u>¹¹².

FCS_COP.1/nd_ECDH

(Cryptographic operation)

Hierarchical to: No other components.

Dependencies: [FDP_ITC.1 Import of user data without security attributes, or

FDP_ITC.2 Import of user data with security attributes, or

FCS_CKM.1 Cryptographic key generation]

FCS_CKM.4 Cryptographic key destruction

FCS_COP.1.1/nd_ECDH

The TSF shall perform <u>Elliptic-curve Diffie–Hellman (ECDH) key exchange</u>¹¹³ in accordance with a specified cryptographic algorithm <u>ECC over GF(p) and over GF(2^m) (using Static Unified Model</u> in a non-distributed way)¹¹⁴ and cryptographic key sizes: <u>224, 233, 239, 256, 272, 283, 304, 320</u>,

¹⁰⁵[assignment: list of cryptographic operations]

¹⁰⁶[assignment: cryptographic algorithm]

¹⁰⁷[assignment: cryptographic key sizes]

¹⁰⁸[assignment: list of standards]

¹⁰⁹[assignment: list of cryptographic operations]

¹¹⁰[assignment: cryptographic algorithm]

¹¹¹[assignment: cryptographic key sizes]

¹¹²[assignment: list of standards]

¹¹³[assignment: list of cryptographic operations]

¹¹⁴[assignment: cryptographic algorithm]

<u>359, 368, 384, 409, 431, 512, 521, 571 bits</u>¹¹⁵ that meet the following: [SP800-56A], §5.7.1.2¹¹⁶.

FCS_COP.1/d_ECDH

(Cryptographic operation)

Hierarchical to: No other components.

Dependencies: [FDP_ITC.1 Import of user data without security attributes, or

FDP_ITC.2 Import of user data with security attributes, or

FCS_CKM.1 Cryptographic key generation]

FCS_CKM.4 Cryptographic key destruction

FCS_COP.1.1/d_ECDH

The TSF shall perform <u>Elliptic-curve Diffie-Hellman (ECDH) key exchange¹¹⁷</u> in accordance with a specified cryptographic algorithm <u>ECC over GF(p) (using Static Unified Model in a distributed way)</u>¹¹⁸ and cryptographic key sizes: <u>224, 239, 256, 384, 512, 521 bits</u>¹¹⁹ that meet the following: <u>[SP800-56A], §5.7.1.2</u>¹²⁰.

FCS_COP.1/hash

(Cryptographic operation)

Hierarchical to: No other components.

Dependencies: [FDP_ITC.1 Import of user data without security attributes, or

FDP_ITC.2 Import of user data with security attributes, or

FCS_CKM.1 Cryptographic key generation]

FCS_CKM.4 Cryptographic key destruction

FCS_COP.1.1/hash

The TSF shall perform <u>cryptographic hash function¹²¹</u> in accordance with a specified cryptographic algorithm <u>SHA-256, SHA-384, SHA-512, SHA3-256, SHA3-384, SHA3-512¹²²</u> and cryptographic key sizes <u>none¹²³</u> that meet the following: [TS 119312], [FIPS 180-4] and [FIPS 202]¹²⁴.

FCS_COP.1/keyed-hash

(Cryptographic Operation)

Hierarchical to: No other components.

Dependencies: [FDP_ITC.1 Import of user data without security attributes, or

FDP ITC.2 Import of user data with security attributes, or

FCS_CKM.1 Cryptographic key generation]

¹¹⁵[assignment: cryptographic key sizes]

¹¹⁶[assignment: list of standards]

¹¹⁷[assignment: list of cryptographic operations]

¹¹⁸[assignment: cryptographic algorithm]

¹¹⁹[assignment: cryptographic key sizes]

¹²⁰[assignment: list of standards]

¹²¹[assignment: list of cryptographic operations]

¹²²[assignment: cryptographic algorithm]

¹²³[assignment: cryptographic key sizes]

¹²⁴[assignment: list of standards]

FCS_CKM.4 Cryptographic key destruction

FCS_COP.1.1/keyed-hash

The TSF shall perform <u>keyed-hash message authentication</u>¹²⁵ in accordance with a specified cryptographic algorithm <u>HMAC_SHA-256</u>, <u>HMAC_SHA-384</u>, <u>HMAC_SHA-512</u>, <u>HMAC_SHA3-256</u>, <u>HMAC_SHA3-384</u>, <u>HMAC_SHA3-512</u>¹²⁶ and cryptographic key sizes: <u>n bits (n= length of the Secret key shared between the originator and the intended receiver)</u>¹²⁷ **and message digest sizes: 256**, **384**, **512 bits**¹²⁸ that meet the following: [FIPS 198-1], [RFC 2104]¹²⁹.,

FCS_COP.1/AES_enc_dec (Cryptographic operation)

Hierarchical to: No other components.

Dependencies: [FDP ITC.1 Import of user data without security attributes, or

FDP_ITC.2 Import of user data with security attributes, or

FCS CKM.1 Cryptographic key generation]

FCS_CKM.4 Cryptographic key destruction

 $FCS_COP.1.1/AES_enc_dec$

The TSF shall perform <u>secure messaging - encryption and decryption</u>¹³⁰ in accordance with a specified cryptographic algorithm <u>AES in CBC, CCM, CFB1, CFB8, CFB, CTR, ECB, GCM,</u> <u>OFB, XTS mode</u>¹³¹ and cryptographic key sizes <u>128, 192 and 256 bits</u>¹³² that meet the following: [FIPS 197] and [SP800-38A]¹³³.

FCS COP.1/3DES enc dec

(Cryptographic operation)

Hierarchical to: No other components.

Dependencies: [FDP_ITC.1 Import of user data without security attributes, or

FDP_ITC.2 Import of user data with security attributes, or

FCS_CKM.1 Cryptographic key generation]

FCS_CKM.4 Cryptographic key destruction

FCS_COP.1.1/3DES_enc_dec

The TSF shall perform <u>secure messaging - encryption and decryption</u>¹³⁴ in accordance with a specified cryptographic algorithm <u>3DES in ECB, CBC, CFB1, CFB8, CFB, OFB mode</u>¹³⁵ and

¹²⁵[assignment: list of cryptographic operations]

¹²⁶[assignment: cryptographic algorithm]

¹²⁷ [assignment: cryptographic key sizes]

¹²⁸ [refinement]

¹²⁹[assignment: list of standards]

¹³⁰[assignment: list of cryptographic operations]

¹³¹[assignment: cryptographic algorithm]

¹³²[assignment: cryptographic key sizes]

¹³³[assignment: list of standards]

¹³⁴[assignment: list of cryptographic operations]

¹³⁵[assignment: cryptographic algorithm]

cryptographic key sizes <u>192 bits</u>¹³⁶ that meet the following: [ANSI X9.52] and [SP800-38A]¹³⁷.

FCS_COP.1/ARIA_enc_dec

(Cryptographic operation)

Hierarchical to: No other components.

Dependencies: [FDP_ITC.1 Import of user data without security attributes, or

FDP_ITC.2 Import of user data with security attributes, or

FCS_CKM.1 Cryptographic key generation]

FCS_CKM.4 Cryptographic key destruction

FCS_COP.1.1/ARIA_enc_dec

The TSF shall perform <u>secure messaging - encryption and decryption</u>¹³⁸ in accordance with a specified cryptographic algorithm <u>ARIA in ECB, CBC, CFB1, CFB8, CFB, OFB mode</u>¹³⁹ and cryptographic key sizes <u>128, 192 and 256 bits</u>¹⁴⁰ that meet the following: [RFC 5794]¹⁴¹.

FCS_COP.1/SEED_enc_dec (Cryptographic operation)

Hierarchical to: No other components.

Dependencies: [FDP_ITC.1 Import of user data without security attributes, or

FDP_ITC.2 Import of user data with security attributes, or

FCS_CKM.1 Cryptographic key generation]

FCS_CKM.4 Cryptographic key destruction

FCS_COP.1.1/SEED_enc_dec

The TSF shall perform <u>encryption and decryption</u>¹⁴² in accordance with a specified cryptographic algorithm <u>SEED in ECB, CBC, CFB and OFB mode</u>¹⁴³ and cryptographic key sizes <u>128 bits</u>¹⁴⁴ that meet the following: [RFC 4269]¹⁴⁵.

FCS_COP.1/RSA_d_dec

(Cryptographic operation)

Hierarchical to: No other components.

Dependencies: [FDP_ITC.1 Import of user data without security attributes, or

FDP_ITC.2 Import of user data with security attributes, or

FCS_CKM.1 Cryptographic key generation]

FCS_CKM.4 Cryptographic key destruction

¹³⁶[assignment: cryptographic key sizes]

¹³⁷[assignment: list of standards]

¹³⁸[assignment: list of cryptographic operations]

¹³⁹[assignment: cryptographic algorithm]

¹⁴⁰[assignment: cryptographic key sizes]

¹⁴¹[assignment: list of standards]

¹⁴²[assignment: list of cryptographic operations]

¹⁴³[assignment: cryptographic algorithm]

¹⁴⁴[assignment: cryptographic key sizes]

¹⁴⁵[assignment: list of standards]

FCS_COP.1.1/RSA_d_dec

The TSF shall perform <u>distributed decryption</u>¹⁴⁶ in accordance with a specified cryptographic algorithm <u>RSAES-PKCS1-v1</u> 5^{147} and cryptographic key sizes <u>2048</u>, <u>3072</u>, <u>4096</u>, <u>6144</u> bits¹⁴⁸ that meet the following: [PKCS#1]¹⁴⁹.

FCS_COP.1/RSA_nd_dec (Cryptographic operation)

Hierarchical to: No other components.

Dependencies: [FDP_ITC.1 Import of user data without security attributes, or

FDP_ITC.2 Import of user data with security attributes, or

FCS_CKM.1 Cryptographic key generation]

FCS_CKM.4 Cryptographic key destruction

FCS_COP.1.1/RSA_nd_dec

The TSF shall perform <u>non-distributed decryption</u>¹⁵⁰ in accordance with a specified cryptographic algorithm <u>RSAES-PKCS1-v1_5</u>¹⁵¹ and cryptographic key sizes <u>2048 bits</u>¹⁵² that meet the following: [PKCS#1]¹⁵³.

FCS_COP.1/RSA_nd_enc

(Cryptographic operation)

Hierarchical to: No other components.

Dependencies: [FDP_ITC.1 Import of user data without security attributes, or

FDP_ITC.2 Import of user data with security attributes, or

FCS CKM.1 Cryptographic key generation]

FCS_CKM.4 Cryptographic key destruction

FCS_COP.1.1/RSA_nd_enc

The TSF shall perform <u>non-distributed encryption</u>¹⁵⁴ in accordance with a specified cryptographic algorithm <u>RSAES-PKCS1-v1_5</u>¹⁵⁵ and cryptographic key sizes <u>2048 bits</u>¹⁵⁶ that meet the following: [PKCS#1]¹⁵⁷.

FCS_COP.1/key_derivation (Cryptographic operation)

Hierarchical to: No other components.

¹⁴⁶[assignment: list of cryptographic operations]

¹⁴⁷[assignment: cryptographic algorithm]

¹⁴⁸[assignment: cryptographic key sizes]

¹⁴⁹[assignment: list of standards]

¹⁵⁰[assignment: list of cryptographic operations]

¹⁵¹[assignment: cryptographic algorithm]

¹⁵²[assignment: cryptographic key sizes]

¹⁵³[assignment: list of standards]

¹⁵⁴[assignment: list of cryptographic operations]

¹⁵⁵[assignment: cryptographic algorithm]

¹⁵⁶[assignment: cryptographic key sizes]

¹⁵⁷[assignment: list of standards]

Dependencies: [FDP_ITC.1 Import of user data without security attributes, or

FDP_ITC.2 Import of user data with security attributes, or

FCS_CKM.1 Cryptographic key generation]

FCS_CKM.4 Cryptographic key destruction

FCS_COP.1.1/key_derivation

The TSF shall perform <u>key derivation</u>¹⁵⁸ in accordance with a specified cryptographic algorithm <u>PBKDF2</u>, <u>Balloon, HKDF</u>¹⁵⁹ and cryptographic key sizes <u>length of password</u>, <u>length of password</u>, <u>length of key material</u>¹⁶⁰ that meet the following: <u>[PKCS#5]</u>, [Balloon], [RFC 5869]¹⁶¹.

FCS COP.1/TOTP verification (Cryptographic operation)

Hierarchical to: No other components.

Dependencies: [FDP_ITC.1 Import of user data without security attributes, or

FDP_ITC.2 Import of user data with security attributes, or

FCS_CKM.1 Cryptographic key generation]

FCS_CKM.4 Cryptographic key destruction

FCS_COP.1.1/TOTP_verification

The TSF shall perform <u>TOTP verification</u>¹⁶² in accordance with a specified cryptographic algorithm <u>HOTP</u>¹⁶³ and cryptographic key sizes <u>256 bits</u>¹⁶⁴ that meet the following: <u>[RFC4226] and</u> <u>[RFC6238]</u>¹⁶⁵.

FCS_COP.1/cmac operation

(Cryptographic operation)

Hierarchical to: No other components.

Dependencies: [FDP_ITC.1 Import of user data without security attributes, or

FDP_ITC.2 Import of user data with security attributes, or

FCS_CKM.1 Cryptographic key generation]

FCS_CKM.4 Cryptographic key destruction

FCS_COP.1.1/cmac operation

The TSF shall perform <u>cipher-based message authentication code operation</u>¹⁶⁶ in accordance with a specified cryptographic algorithm <u>AES-CMAC</u>, <u>3DES-CMAC</u>, <u>ARIA-CMAC</u>, <u>SEED-CMAC</u>¹⁶⁷

¹⁵⁸[assignment: list of cryptographic operations]

¹⁵⁹[assignment: cryptographic algorithm]

¹⁶⁰[assignment: cryptographic key sizes]

¹⁶¹[assignment: list of standards]

¹⁶²[assignment: list of cryptographic operations]

¹⁶³[assignment: cryptographic algorithm]

¹⁶⁴[assignment: cryptographic key sizes]

¹⁶⁵[assignment: list of standards]

¹⁶⁶[assignment: list of cryptographic operations]

¹⁶⁷[assignment: cryptographic algorithm]

and cryptographic key sizes (128, 192, 256) / 192 / (128, 192, 256) / 128 bits¹⁶⁸ that meet the following: $[RFC4493]^{169}$.

FCS_RNG.1

(Generation of random numbers)

Hierarchical to: No other components.

Dependencies: No dependencies.

FCS RNG.1.1

The TSF shall provide a **CTR_DRBG¹⁷⁰** <u>hybrid deterministic</u>¹⁷¹ random number generator that implements:

DRG.4.1) The internal state of the RNG shall use PTRNG of class PTG.2 as random source.

(DRG.4.2) The RNG provides forward secrecy.

(DRG.4.3) The RNG provides backward secrecy even if the current internal state is known.

(DRG.4.4) The RNG provides enhanced forward secrecy after 100 days or after 2^34 strings of bit length 128 whichever occurs first.

(DRG.4.5) The internal state of the RNG is seeded by an PTRNG of class PTG.2¹⁷².

FCS_RNG.1.2¹⁷³

The TSF shall provide <u>octets of bits</u>¹⁷⁴ that meet:

(DRG.4.6) The RNG generates output for which 2^34 strings of bit length 128 are mutually different with probability 2^-16 probability.

(DRG.4.7) Statistical test suites cannot practically distinguish the random numbers from output sequences of an ideal RNG. The random numbers must pass test procedure A of [AIS31]¹⁷⁵.

6.1.2.3 User data protection (FDP)

FDP_IFC.1/KeyBasics (Subset information flow control)

Hierarchical to: No other components.

Dependencies: FDP_IFF.1 Simple security attributes

FDP_IFC.1.1/KeyBasics

The TSF shall enforce the Key Basics SFP¹⁷⁶ on

¹⁶⁸[assignment: cryptographic key sizes]

¹⁶⁹[assignment: list of standards]

¹⁷⁰ that meet the following: [SP800-90A]

¹⁷¹[selection: physical, non-physical true, deterministic, hybrid physical, hybrid deterministic]

¹⁷²[assignment: list of security capabilities]

¹⁷³ The quality metric required in FCS_RNG.1.2 is detailed in the German Scheme (see [AIS31]).

¹⁷⁴[selection: bits, octets of bits, numbers [assignment: format of the numbers]]

¹⁷⁵[assignment: a defined quality metric]

¹⁷⁶[assignment: information flow control SFP]

- 1. subjects: all,
- 2. information: keys,
- 3. <u>operations: all¹⁷⁷</u>.

FDP_IFF.1/KeyBasics (Simple security attributes)

Hierarchical to: No other components.

Dependencies: FDP_IFC.1 Subset information flow control

FMT_MSA.3 Static attribute initialisation

FDP_IFF.1.1/KeyBasics

The TSF shall enforce the <u>Key Basics_SFP</u>¹⁷⁸ based on the following types of subject and information security attributes:

- 1. whether a key is a secret or a public key,
- 2. whether a secret key is an Assigned Key,
- 3. whether channels selected to export keys are secure,
- 4. the value of the Export Flag of a key¹⁷⁹.

FDP_IFF.1.2/KeyBasics

The TSF shall permit an information flow between a controlled subject and controlled information via a controlled operation if the following rules hold:

- 1. Export of secret keys shall only be allowed provided that the secret key is not an Assigned Key, that the secret key is encrypted, and that a secure channel (providing authentication and integrity protection) is used for the export,
- 2. <u>Public keys shall always be exported with integrity protection of their key value and attributes</u>,
- 3. <u>Keys shall only be imported over a secure channel (providing authentication and integrity protection)</u>,
- 4. <u>A secret key can only be imported if it is a non-Assigned key</u>,
- 5. <u>Secret keys shall only be imported in encrypted form or using split-knowledge procedures</u> requiring at least two key components to reconstruct the key, with key components supplied by at least two separately authenticated users.
- 6. Unblocking access to a key shall not allow any subject other than those authorised to access the key at the time when it was blocked 180 .

FDP_IFF.1.3/KeyBasics

¹⁷⁷[assignment: list of subjects, information, and operations that cause controlled information to flow to and from controlled subjects covered by the SFP]

¹⁷⁸[assignment: information flow control SFP]

¹⁷⁹[assignment: list of subjects and information controlled under the indicated SFP, and for each, the security attributes]

¹⁸⁰[assignment: for each operation, the security attribute-based relationship that must hold between subject and information security attributes]

The TSF shall enforce the **following additional information flow control rules**¹⁸¹:<u>none</u>¹⁸² FDP_IFF.1.4/KeyBasics

The TSF shall explicitly authorise an information flow based on the following rules: <u>none</u>¹⁸³ FDP IFF.1.5/KeyBasics

The TSF shall explicitly deny an information flow based on the following rules:

- 1. <u>No subject shall be allowed to access the plaintext value of any secret key directly.</u>
- 2. No subject shall be allowed to export a secret key in plaintext.
- 3. <u>No subject shall be allowed to export an Assigned Key.</u>
- 4. <u>No subject shall be allowed to export a secret key without submitting the correct authorisation data for the key.</u>
- 5. <u>No subject shall be allowed to access intermediate values in any operation that uses a secret key.</u>
- 6. <u>A key with an Export Flag value marking it as non-exportable shall not be exported</u>¹⁸⁴

FDP_ACC.1/KeyUsage

(Subset access control)

Hierarchical to: No other components.

Dependencies: FDP_ACF.1 Security attribute based access control

FDP_ACC.1.1/KeyUsage

The TSF shall enforce the <u>KeyUsage_SFP</u>¹⁸⁵ on

- 1. subjects: all,
- 2. objects: keys,
- 3. <u>operations: all¹⁸⁶</u>.

FDP_ACF.1/KeyUsage (Security attribute based access control)

Hierarchical to: No other components.

Dependencies: FDP_ACC.1 Subset access control

FMT_MSA.3 Static attribute initialization

FDP_ACF.1.1/KeyUsage

The TSF shall enforce the KeyUsage SFP¹⁸⁷ to objects based on the following:

1. whether the subject is currently authorised to use the secret key,

¹⁸¹ [refinement]

¹⁸²[assignment: additional information flow control SFP rules]

¹⁸³[assignment: rules, based on security attributes, that explicitly authorise information flows]

¹⁸⁴[assignment: rules, based on security attributes, that explicitly deny information flows]

¹⁸⁵[assignment: access control SFP]

¹⁸⁶[assignment: list of subjects, objects, and operations among subjects and objects covered by the SFP]

¹⁸⁷[assignment: access control SFP]

- 2. whether the subject is currently authorised to change the attributes of the secret key,
- 3. the cryptographic function that is attempting to use the secret key 188 .

Application Note 40 (Application Note 22 from [EN 419221-5]: Applied)

Whether a subject is currently authorised for access to a secret key is determined by whether the subject has submitted the correct authorisation data for the key, and whether this authorisation is yet subject to one or more of the re-authorisation conditions in FIA_UAU.6/AKeyAuth for Assigned keys and in FIA_UAU.6/GenKeyAuth for non-Assigned keys.

Whether a subject is currently authorised to change the attributes of a secret key is determined by the iterations of FMT_MSA.1.

FDP_ACF.1.2/KeyUsage

The TSF shall enforce the following rules to determine if an operation among controlled subjects and controlled objects is allowed:

- 1. <u>Attributes of a key shall only be changed by an authorised subject, and only as permitted in</u> <u>the Key Attributes Modification Table</u>,
- 2. <u>Only subjects with current authorisation for a specific secret key shall be allowed to carry</u> out operations using the plaintext value of that key,
- 3. <u>Only cryptographic functions permitted by the secret key's Key Usage attribute shall be carried out using the secret key¹⁸⁹</u>.

FDP_ACF.1.3/KeyUsage

The TSF shall explicitly authorize access of subjects to objects based on the following additional rules: <u>none¹⁹⁰</u>.

FDP_ACF.1.4/KeyUsage

The TSF shall explicitly deny access of subjects to objects based on the following additional rules: none¹⁹¹.

FDP_ACC.1/CM_Backup (Subset access control)

Hierarchical to: No other components.

Dependencies: FDP_ACF.1 Security attribute based access control

FDP_ACC.1.1/CM_Backup

The TSF shall enforce the <u>Backup SFP¹⁹²</u> on

1. subjects: all,

¹⁸⁸[assignment: list of subjects and objects controlled under the indicated SFP, and for each, the SFP-relevant security attributes, or named groups of SFP-relevant security attributes]

¹⁸⁹[assignment: rules governing access among controlled subjects and controlled objects using controlled operations on controlled objects]

¹⁹⁰[assignment: rules, based on security attributes, that explicitly authorise access of subjects to objects]

¹⁹¹[assignment: rules, based on security attributes, that explicitly deny access of subjects to objects]

¹⁹²[assignment: access control SFP]

- 2. objects: keys,
- 3. operations: backup, restore¹⁹³.

FDP_ACF.1/CM_Backup (Security attribute based access control)

Hierarchical to: No other components.

Dependencies: FDP_ACC.1 Subset access control

FMT_MSA.3 Static attribute initialization

FDP_ACF.1.1/CM_Backup

The TSF shall enforce the <u>Backup SFP¹⁹⁴</u> to objects based on the following:

1. whether the subject is an administrator¹⁹⁵.

FDP_ACF.1.2/CM_Backup

The TSF shall enforce the following rules to determine if an operation among controlled subjects and controlled objects is allowed:

- 1. <u>Only authorised administrators shall be able to perform any backup operation provided by</u> the TSF to create backups of the TSF state or to restore the TSF state from a backup,
- 2. <u>Any restore of the TSF shall only be possible under at least dual person control, with each person being an administrator,</u>
- 3. <u>Any backup and restore shall preserve the confidentiality and integrity of the secret keys</u>, and the integrity of public keys,
- 4. <u>Any backup and restore operations shall preserve the integrity of the key attributes, and the binding of each set of attributes to its key¹⁹⁶.</u>

FDP_ACF.1.3/CM_Backup

The TSF shall explicitly authorize access of subjects to objects based on the following additional rules: <u>none¹⁹⁷</u>.

FDP_ACF.1.4/CM_Backup

The TSF shall explicitly deny access of subjects to objects based on the following additional rules: none¹⁹⁸.

FDP SDI.2

(Stored data integrity monitoring and action)

Hierarchical to: FDP_SDI.1 Stored data integrity monitoring.

Dependencies: No dependencies.

¹⁹³[assignment: list of subjects, objects, and operations among subjects and objects covered by the SFP]

¹⁹⁴[assignment: access control SFP]

¹⁹⁵[assignment: list of subjects and objects controlled under the indicated SFP, and for each, the SFP-relevant security attributes, or named groups of SFP-relevant security attributes]

¹⁹⁶[assignment: rules governing access among controlled subjects and controlled objects using controlled operations on controlled objects]

¹⁹⁷[assignment: rules, based on security attributes, that explicitly authorise access of subjects to objects]

¹⁹⁸[assignment: rules, based on security attributes, that explicitly deny access of subjects to objects]

FDP_SDI.2.1

The TSF shall monitor user data stored in containers controlled by the TSF for <u>integrity errors</u>¹⁹⁹ on all **keys (including security attributes)**²⁰⁰, based on the following attributes: <u>integrity protection</u> $data^{201}$.

FDP_SDI.2.2

Upon detection of a data integrity error, the TSF shall

- 1. prohibit the use of the altered data
- 2. <u>notify the error to the user²⁰²</u>.</u></sup>

FDP RIP.1

(Subset residual information protection)

Hierarchical to: No other components.

Dependencies: No dependencies.

FDP_RIP.1.1

The TSF shall ensure that any previous information content of a resource is made unavailable upon the <u>de-allocation of the resource from</u>²⁰³ the following objects:

- 1. authorisation data,
- 2. <u>keys</u>²⁰⁴.

6.1.2.4 Identification and authentication (FIA)

FIA_UID.1/CM

(Timing of identification)

Hierarchical to: No other components.

Dependencies: No dependencies.

FIA_UID.1.1/CM

The TSF shall allow:

- 1. <u>Self test according to FPT_TST_EXT.1</u>²⁰⁵,
- 2. Establishing trusted paths among different TOE parts (MPCAs),
- 3. Establishing a trusted path between External Client Application and the TOE²⁰⁶.

on behalf of the user to be performed before the user is identified.

FIA_UID.1.2/CM

¹⁹⁹[assignment: integrity errors]

²⁰⁰ refinement: objects

²⁰¹[assignment: user data attributes]

²⁰²[assignment: action to be taken]

²⁰³[selection: allocation of the resource to, deallocation of the resource from]

²⁰⁴[assignment: list of objects]

²⁰⁵[assignment: list of TSF-mediated actions]

²⁰⁶[assignment: list of additional TSF-mediated actions]

The TSF shall require each user to be successfully identified before allowing any other TSFmediated actions on behalf of that user.

FIA_UAU.1/CM

(Timing of authentication)

Hierarchical to: No other components.

Dependencies: FIA_UID.1 Timing of identification.

FIA_UAU.1.1/CM

The TSF shall allow:

- 1. <u>Self-test according to FPT_TST_EXT.1</u>²⁰⁷,
- 2. Identification of the user by means of TSF required by FIA_UID.1²⁰⁸,
- 3. Establishing trusted paths among different TOE parts (MPCAs),
- 4. Establishing a trusted path between External Client Application and the TOE²⁰⁹

on behalf of the user to be performed before the user is authenticated.

FIA UAU.1.2/CM

The TSF shall require each user to be successfully authenticated before allowing any other TSFmediated actions on behalf of that user.

FIA_AFL.1/CM_authentication (Authentication failure handling)

Hierarchical to: No other components.

Dependencies: FIA_UAU.1 Timing of authentication

FIA AFL.1.1/CM authentication

The TSF shall detect when <u>an administrator configurable positive integer within (3, 20) values²¹⁰</u> unsuccessful authentication attempts occur related to <u>consecutive failed authentication attempts</u>²¹¹.

FIA_AFL.1.2/CM_authentication

When the defined number of unsuccessful authentication attempts has been $\underline{\text{met}}^{212}$ the TSF shall block access to²¹³ any TSF-mediated function until²¹⁴ unblocked by Administrator²¹⁵.

FIA_AFL.1/CM_authorisation (Authentication failure handling)

Hierarchical to: No other components.

²⁰⁷[assignment: list of TSF-mediated actions]

²⁰⁸[assignment: list of TSF-mediated actions]

²⁰⁹[assignment: list of additional TSF-mediated actions]

²¹⁰[selection: [assignment: positive integer number], an administrator configurable positive integer within [assignment: range of acceptable values]]

²¹¹[assignment: list of authentication events]

²¹²[selection: met, surpassed]

²¹³[assignment: description of the relevant functionality]

²¹⁴[selection: unblocked by [assignment: identification of the authorized subject or role], a time period [assignment: time period] has elapsed]

²¹⁵[assignment: list of actions]

Dependencies: FIA_UAU.1 Timing of authentication

FIA_AFL.1.1/CM_authorisationThe TSF shall detect when <u>an administrator configurable positive</u> <u>integer within (3, 20) values²¹⁶</u> unsuccessful **authorisation²¹⁷** attempts occur related to <u>consecutive</u> <u>failed authorisation attempts</u>²¹⁸.

FIA_AFL.1.2/CM_authorisation

When the defined number of unsuccessful **authorisation**²¹⁹ attempts has been $\underline{\text{met}}^{220}$ the TSF shall <u>block access to</u>²²¹ the related key until²²² unblocked by Administrator²²³.

FIA_UAU.6/AKeyAuth (Re-authenticating)

Hierarchical to: No other components.

Dependencies: No dependencies.

FIA_UAU.6.1/AKeyAuth

The TSF shall **authorise and re-authorise**²²⁴ the user **for access to a secret key**²²⁵ under the conditions:

- 1. <u>Authorisation in order to be granted initial access to the key²²⁶; and</u>
- 2. <u>Re-authorisation of all</u> Assigned²²⁷ keys under the following conditions:
 - <u>after expiry of the time period (as specified in the key's attributes) for which the secret</u> <u>key was last authorised;</u>
 - <u>after the number of uses of the secret key (as specified in the key's attributes) for which</u> <u>the secret key was last authorised has already been made; and</u>

²¹⁶[selection: [assignment: positive integer number], an administrator configurable positive integer within[assignment: range of acceptable values]]

²¹⁷[refinement: authentication]

²¹⁸[assignment: list of authentication events]

²¹⁹[refinement: authentication]

²²⁰[selection: met, surpassed]

²²¹[assignment: description of the relevant functionality]

²²²[selection: unblocked by [assignment: identification of the authorized subject or role], a time period [assignment: time period] has elapsed]

²²³[assignment: list of actions]

²²⁴[refinement: re-authenticate]

²²⁵[refinement]

²²⁶[assignment: list of conditions under which re-authentication is required]

²²⁷[refinement]

• after explicit rescinding of previous authorisation for access to the secret key²²⁸ ²²⁹.

FIA_UAU.6/GenKeyAuth (Re-authenticating)

Hierarchical to: No other components.

Dependencies: No dependencies.

FIA_UAU.6.1/GenKeyAuth

The TSF shall **authorise and re-authorise**²³⁰ the user **for access to a secret key**²³¹ under the conditions:

- 1. <u>Authorisation in order to be granted initial access to the key²³²; and</u>
- 2. <u>Re-authorisation of all</u> non-Assigned²³³ keys under the following conditions:
 - <u>after expiry of an administrator configurable time period for which the secret key was</u> last authorized (in case of this value equals to 0, there is no expiry at all);
 - <u>after an administrator configurable number of uses of the secret key for which the secret key was last authorised has already been made; (in case of this value equals to 0, there is no expiry at all)</u>^{234 235}.

228 [EN 419221-5]: [selection:

- <u>Re-authorisation of [assignment: identification of secret keys that are subjects to re-authorisation conditions below] under</u> <u>the following conditions: [selection:</u>
 - after expiry of the time period (as specified in the secret key's attributes) for which the secret key was last authorized,
 - <u>after the number of uses of the secret key (as specified in the secret key's attributes) for which the secret key was last</u> <u>authorised has already been made</u>:
 - after explicit rescinding of previous authorization for access to the secret key].
- [assignment: list of other conditions under which authorisation and re-authorisation for access to secret keys is required]
- <u>Authorisation on every subsequent access to the key].</u>

²²⁹ CC:[assignment: list of conditions under which re-authentication is required]

²³⁰[refinement: re-authenticate]

²³¹[refinement]

²³²[assignment: list of conditions under which re-authentication is required]

²³³[refinement]

234 [EN 419221-5]: [selection:

- <u>Re-authorisation of [assignment: identification of secret keys that are subjects to re-authorisation conditions below] under</u> <u>the following conditions: [selection:</u>
 - after expiry of the time period (as specified in the secret key's attributes) for which the secret key was last authorized,
 - <u>after the number of uses of the secret key (as specified in the secret key's attributes) for which the secret key was last</u> <u>authorised has already been made;</u>
 - after explicit rescinding of previous authorization for access to the secret key].
- [assignment: list of other conditions under which authorisation and re-authorisation for access to secret keys is required]
- <u>Authorisation on every subsequent access to the key].</u>

²³⁵[assignment: list of conditions under which re-authentication is required]

6.1.2.5 Security management (FMT)

FMT_SMR.1/CM

(Security roles)

Hierarchical to: No other components.

Dependencies: FIA_UID.1 Timing of identification.

FMT_SMR.1.1/CM

The TSF shall maintain the roles <u>Administrator, Local Client Application, External Client</u> <u>Application, Key User²³⁶</u>.

FMT SMR.1.2/CM

The TSF shall be able to associate users with roles.

Application Note 36

The Local Client Application role represents an identifiable subject that communicates locally with the TOE, i.e. within the same hardware appliance. The External Client Application role represents an identifiable subject that communicates remotely with the TOE over a secure channel. A TOE can support one or both types of Client Applications.

The Key User role represents a normal, unprivileged subject who can invoke operations on a key according to the other authorisation requirements for the key – this role may sometimes act through a client application.

FMT_SMF.1/CM

(Security management functions)

Hierarchical to: No other components.

Dependencies: No dependencies.

FMT_SMF.1.1/CM

The TSF shall be capable of performing the following management functions:

- 1. <u>Unblock of access due to authentication or authorisation failures</u>,
- 2. Modifying attributes of keys,
- 3. Export and deletion of the audit data, which can take place only under the control of the Administrator role,
- 4. <u>Backup and restore functions</u>²³⁷,
- 5. <u>key import function²³⁸</u>,
- 6. <u>key export function</u>²³⁹,
- 7. User management,

²³⁶ CC: [assignment: the authorised identified roles], PP: [Administrator, [selection: Local Client Application, External Client Application], Key User, [assignment: list of additional authorised identified roles]]

²³⁷ [EN 419221-5]:

^{(4) [}selection: backup and restore functions, no backup and restore functions]

²³⁸ [EN 419221-5]:

^{(5) [}selection: key import function, no key import function],.

²³⁹ [EN 419221-5]:

^{(6) [}selection: key export function, no key export function].

8. Configuration management

9. Ability to update the TOE and to verify the updates²⁴⁰.²⁴¹

FMT_MTD.1/Unblock

(Management of TSF data)

Hierarchical to: No other components.

Dependencies: FMT_SMR.1 Security roles

FMT_SMF.1 Specification of Management Functions

FMT MTD.1.1/Unblock

The TSF shall restrict the ability to <u>unblock</u>²⁴² the <u>TSF data in the Table 6.2</u>²⁴³ to <u>Administrator</u>²⁴⁴.

TSF data	user	key
user accounts (as in FIA_UAU.1) blocked by authentication failures	Administrator Key User	
keys (as in FIA_UAU.6/AKeyAuth) blocked by authorisation failures		Assigned Key
keys (as in FIA_UAU.6/GenKeyAuth) blocked by authorisation failures		General Key
keys (as in FIA_UAU.6/AKeyAuth) blocked by re-authorisation failures		Assigned Key
keys (as in FIA_UAU.6/GenKeyAuth) blocked by re-authorisation failures		General Key

Table 6.2 TSF data related to the unblocking

FMT_MTD.1/AuditLog

(Management of TSF data)

Hierarchical to: No other components.

Dependencies: FMT_SMR.1 Security roles

FMT_SMF.1 Specification of Management Functions

FMT_MTD.1.1/AuditLog

The TSF shall restrict the ability to <u>control export and deletion of</u>²⁴⁵ the <u>audit log records</u>²⁴⁶ to <u>the</u> <u>Administrator role</u>²⁴⁷.

²⁴⁰ [refinement]

²⁴¹[assignment: list of management functions to be provided by the TSF]

²⁴²[selection: change default, query, modify, delete, clear, [assignment: other operations]]

²⁴³[assignment: list of TSF data]

²⁴⁴[assignment: the authorized identified roles]

²⁴⁵[selection: change default, query, modify, delete, clear, [assignment: other operations]]

²⁴⁶[assignment: list of TSF data]

²⁴⁷[assignment: the authorized identified roles]

FMT_MSA.1/GenKeys

(Management of security attributes)

Hierarchical to: No other components.

Dependencies: [FDP_ACC.1 Subset access control, or FDP_IFC.1 Subset information flow control] FMT_SMR.1 Security roles

FMT_SMF.1 Specification of Management Functions

FMT_MSA.1.1/GenKeys

The TSF shall enforce <u>the Key Usage SFP²⁴⁸</u> to restrict the ability to $\underline{\text{modify}}^{249}$ the security attributes <u>Uprotected Flag</u>, <u>Authorisation Data and Operational Flag</u>²⁵⁰ to:

- Key User modifies his/her Uprotected Flag with (first used) chgkeypwd CMAPI command,
- Key User modifies his/her Authorisation Data with chgpwd CMAPI command,
- Key User modifies his/her Operational Flag with setkeyopstate CMAPI command²⁵¹.

FMT_MSA.1/AKeys

(Management of security attributes)

Hierarchical to: No other components.

Dependencies: [FDP_ACC.1 Subset access control, or FDP_IFC.1 Subset information flow control] FMT_SMR.1 Security roles

FMT_SMF.1 Specification of Management Functions

FMT_MSA.1.1/AKeys

The TSF shall enforce <u>the Key Usage SFP²⁵²</u> to restrict the ability to <u>modify²⁵³</u> the security attributes <u>Uprotected Flag</u>, <u>Authorisation Data and Operational Flag</u>²⁵⁴ to:

- <u>Key User modifies his/her Uprotected Flag with (first used) chgkeypwd CMAPI command.</u>
- Key User modifies his/her Authorisation Data with chgpwd CMAPI command,
- <u>Key User modifies his/her Operational Flag with setkeyopstate CMAPI command</u>²⁵⁵.

FMT_MSA.3/Keys

(Static attribute initialization)

Hierarchical to: No other components.

Dependencies: FMT_MSA.1 Management of security attributes

²⁴⁸[assignment: access control SFP(s), information flow control SFP(s)]

²⁴⁹[selection: change default, query, modify, delete, [assignment: other operations]]

²⁵⁰[assignment: list of security attributes, to include attributes as specified in the Key Attributes Modification Table]

²⁵¹[assignment: list of subjects, objects, and operations among subjects and General Keys, to include at least the constraints specified in the Key Attributes Modification Table]]

²⁵²[assignment: access control SFP(s), information flow control SFP(s)]

²⁵³[selection: change default, query, modify, delete, [assignment: other operations]]

²⁵⁴[assignment: list of security attributes, to include attributes as specified in the Key Attributes Modification Table]

²⁵⁵[assignment: list of subjects, objects, and operations among subjects and Assigned Keys to include at least the constraints specified in the Key Attributes Modification Table]

FMT_SMR.1 Security roles

FMT_MSA.3.1/Keys

The TSF shall enforce the Key Usage SFP²⁵⁶ to provide <u>restrictive</u>²⁵⁷ default values for security attributes that are used to enforce the SFP.

FMT_MSA.3.2/Keys

The TSF shall allow $\underline{Administrator}^{258}$ to specify alternative initial values to override the default values when an object or information is created.

Application Note 41

The Administrator can specify alternative initial values for the following security attributes:

1. Key Usage ("Signing" or "General")

Key Attribute (MSA.1)	Assigned Key	General Key
Key ID	Initialised by generation process	Initialised by generation process
Owner ID	Initialised by generation process	Initialised by generation process
Кеу Туре	Initialised by generation process	Initialised by generation process
Authorisation Data	Initialised by authenticated Key User	Initialised by authenticated Key User
	(the owner of the key)	(the owner of the key)
Re-authorisation conditions	Initialised by generation process	Initialised by generation process
Key Usage	Initialised by creator during generation	Initialised by creator during generation
Assigned Flag	Initialised by generation process	Initialised by generation process
	(Assigned)	(Non-assigned)
Uprotected Flag	Initialised by generation process	Initialised by generation process
Operational Flag	Initialised by generation process	Initialised by generation process
Integrity Protection Data	Initialised automatically by TSF	Initialised automatically by TSF
	Table 6 2 Var Attributes Initializati	· 7 11

Table 6.3 Key Attributes Initialisation Table

Key Attribute (MSA.1)	Assigned Key	General Key
Key ID	Cannot be modified	Cannot be modified
Owner ID	Cannot be modified	Cannot be modified
Кеу Туре	Cannot be modified	Cannot be modified

²⁵⁶[assignment: access control SFP, information flow control SFP]

²⁵⁷[selection: choose one of: restrictive, permissive, [assignment: other property]]

²⁵⁸[assignment: the authorized identified roles, according to the constraints in the Key Attributes Initialisation Table]

Assigned Key	General Key
Modified only when modification operation includes successful validation of current (pre-modification) authorisation data	Modified only when modification operation includes successful validation of current (pre-modification) authorisation data
Cannot be modified	Cannot be modified
Cannot be modified	Cannot be modified
Cannot be modified	Cannot be modified
Modified only when the Key User establishes his/her Authorisation Data	Modified only when the Key User establishes his/her Authorisation Data
Can be modified only by Key User	Can be modified only by Key User
Cannot be modified by users (maintained automatically by TSF)	Cannot be modified by users (maintained automatically by TSF)
	Modified only when modification operation includes successful validation of current (pre-modification) authorisation data Cannot be modified Cannot be modified Cannot be modified Modified only when the Key User establishes his/her Authorisation Data Can be modified only by Key User Cannot be modified by users

Table 6.4 Key Attributes Modification Table

Application Note 42

Key ID (key identifier) uniquely identifies the key within the system of which the CM is a part.

Owner ID identifies the Key User who owns the key.

Key Type identifies whether the key is AES, 3DES, ARIA, SEED, RSA or EC key.

Authorisation data: value of data that allows a secret key to be used for cryptographic operations. The CM does not store the value of the Authorisation data, but uses it for encrypt/decrypt (share of) the key.

Re-authorisation conditions: the constraints on uses of the key that can be made before reauthorisation is required according to FIA_UAU.6/AKeyAuth for Assigned keys and FIA_UAU.6/GenKeyAuth for non-Assigned keys, and which determine whether a subject is currently authorised to use a key.

Key Usage: the cryptographic functions that are allowed to use the key in FDP_ACF.1/KeyUsage.

Export flag: indicates whether the key is allowed to be exported (cf. FDP_IFF.1/KeyBasics); allowed values are referred to in this ST as 'exportable (meaning export is allowed) and 'non-exportable' (meaning export is not allowed)

Assigned flag indicates whether the key has currently been assigned. For an Assigned Key its authorisation data can only be changed on successful validation of the current authorisation data – it cannot be changed or reset by an Administrator – and the re-authorisation conditions and key usage attributes cannot be changed; allowed values are 'assigned' and 'non-assigned'.

Uprotected Flag indicates whether the stored key is protected only with an infrastructural key, or additionally with a password established by the key's owner. This flag is initialised by key generation process, setting its value to "no". When the Key User (key's owner) establishes his/her Authorisation Data, the value of this flag is set to "yes".

Operational Flag indicates whether the key is in operational state. This flag is initialised by key generation process to "non-operational". A key can be used for cryptographic operations only in "operational" state. Only the Key User (key's owner) is able to change the value of this flag from "non-operational" to "operational" and vice versa.

Integrity Protection Data is a digital signature created by an infrastructural key for key data record which contains the key and its attributes.

6.1.2.6 Protection of the TSF (FPT)

FPT_STM.1/CM (Reliable time stamps)

Hierarchical to: No other components.

Dependencies: No dependencies.

FPT_STM.1.1/CM

The TSF shall be able to provide reliable time stamps.

FPT_TST_EXT.1 (Basic TSF Self Testing)

Hierarchical to: No other components.

Dependencies: No dependencies.

FPT_TST_EXT.1.1

The TSF shall run a suite of the following self-tests <u>during initial start-up (or power-on)</u>, <u>periodically during normal operation</u>, at the request of the authorised user, and at the conditions <u>specified below</u>^{259 260} to demonstrate the correct operation of the TSF:

- At initial start-up (or power-on):
 - <u>Software/firmware integrity tests</u>
 - <u>Cryptographic algorithm tests (known answer tests)</u>
 - <u>Random number generator tests</u>²⁶¹
 - <u>RSA pair-wise consistency tests for infrastructural keys</u>
 - <u>Checking the environmental resources (e.g. available storage capacity, network)</u>
 - <u>Configuration file integrity test</u>
 - <u>Checking the database consistency among different TOE parts (in case of distributed</u> <u>configuration)</u>
 - <u>Checking the expiration date of stored certificates</u>
- <u>Periodically during normal operation (when frequency of the test depends on an administrator configurable value):</u>
 - RSA pair-wise consistency tests for infrastructural keys

²⁵⁹ [EN 419221-5] [selection: during initial start-up (on power on), periodically during normal operation, at the request of the authorised user, at the conditions [assignment: conditions under which self-tests should occur]]

²⁶⁰ ST: [assignment: conditions under which self-tests should occur]

²⁶¹[assignment: list of self-tests run by the TSF]

- <u>Checking whether the environmental conditions are outside normal operating range</u> (including temperature and power)
- <u>Checking the database consistency among different TOE parts (in case of distributed configuration)</u>
- <u>At the condition:</u>
 - pair-wise consistency tests for signer keys (during the asymmetric key pair generation),
 - Random number generator tests (in every 10 day)
 - <u>Checking the environmental resources (e.g. available storage capacity, network) (in every hour)</u>
 - <u>health checks for random number generators (after every 2^20 generate operations)</u>
 - Examining the state of the CM for a potential tamper event
 - Database records integrity tests (during every read operation)
 - <u>Checking the expiration date of stored certificates (in every hour)</u>²⁶².

FPT_PHP.1

(Passive detection of physical attack)

Hierarchical to: No other components.

Dependencies: No dependencies.

FPT_PHP.1.1

The TSF shall provide unambiguous detection of physical tampering that might compromise the TSF.

FPT_PHP.1.2

The TSF shall provide the capability to determine whether physical tampering with the TSF's devices or TSF's elements has occurred.

FPT_PHP.3 (Resistance to physical attack)

Hierarchical to: No other components.

Dependencies: No dependencies.

FPT_PHP.3.1

The TSF shall resist <u>removing the cover</u>²⁶³ to the <u>MPCA</u>²⁶⁴ by responding automatically such that the SFRs are always enforced.

Application Note 43 (Application Notes 33 and 34 from [EN 419221-5]: Applied)

The level of protection in FPT_PHP.1 and FPT_PHP.3 is equivalent to the level of assessment for this aspect of tamper detection and response required for ISO/IEC 19790:2012 for Security Level 3.

FPT_FLS.1 (Failure with preservation of secure state)

Hierarchical to: No other components.

²⁶²[assignment: list of additional self-tests run by the TSF]

²⁶³[assignment: physical tampering scenarios]

²⁶⁴[assignment: list of TSF devices/elements]

Dependencies: No dependencies.

FPT_FLS.1.1

The TSF shall preserve a secure state when the following types of failures occur:

- 1. <u>Self-test according to FPT_TST_EXT.1 fails</u>,
- 2. <u>Environmental conditions are outside normal operating range (including temperature and power)</u>,
- 3. Failures of the RNG occur,
- 4. <u>Corruption of TOE software occurs</u>²⁶⁵,
- 5. Integrity error in blocks of audit records occurs,
- 6. Database inconsistency occurs²⁶⁶.

6.1.2.7 Trusted path/channels (FTP)

FTP_TRP.1/Local (Trusted Path)

Hierarchical to: No other components.

Dependencies: No dependencies.

FTP_TRP.1.1/Local

The TSF shall provide a communication path between itself and \underline{local}^{267} client applications²⁶⁸ that is logically distinct from other communication paths and provides assured authentication²⁶⁹ of its end points and protection of the communicated data from <u>modification and disclosure</u>²⁷⁰.

FTP_TRP.1.2/Local

The TSF shall permit <u>local client applications</u>²⁷¹ to initiate communication via the trusted path.

FTP_TRP.1.3/Local

The TSF shall require the use of the trusted path for: <u>all CMAPI commands</u>²⁷².

Application Note 44 (Application Note 29 from [EN 419221-5]: Applied)

Since in the Trident CM local client applications are located within the physical boundary of the same hardware appliance, the trusted path may be mapped to the physical configuration. Consequently, this SFR is trivially satisfied because of the physical security assumed in the appliance environment.

²⁶⁵[assignment: list of types of failures in the TSF]

²⁶⁶[assignment: list of other types of failures in the TSF]

²⁶⁷[selection: remote, local]

²⁶⁸users

²⁶⁹identification

²⁷⁰[selection: modification, disclosure, [assignment: other types of integrity or confidentiality violation]]

²⁷¹[selection: the TSF, local users, remote users]

²⁷²[assignment: services for which trusted path is required].

FTP_TRP.1/Admin (Trusted Path)

Hierarchical to: No other components.

Dependencies: No dependencies.

FTP_TRP.1.1/Admin

The TSF shall provide a communication path between itself and \underline{local}^{273} Administrator through a trusted IT product²⁷⁴ that is logically distinct from other communication paths and provides assured **authentication**²⁷⁵ of its end points and protection of the communicated data from modification and disclosure²⁷⁶.

FTP_TRP.1.2/Admin

The TSF shall permit <u>local²⁷⁷</u> Administrator through a trusted IT product²⁷⁸ to initiate communication via the trusted path.

FTP_TRP.1.3/Admin

The TSF shall require the use of the trusted path for:

- 1. User management,
- 2. <u>Configuration management²⁷⁹</u>.

FTP_TRP.1/External

(Trusted Path)

Hierarchical to: No other components.

Dependencies: No dependencies.

FTP_TRP.1.1/External

The TSF shall provide a communication path between itself and $\underline{\text{remote}}^{280}$ external client applications²⁸¹ that is logically distinct from other communication paths and provides assured authentication²⁸² of its end points and protection of the communicated data from <u>modification and disclosure</u>²⁸³.

FTP_TRP.1.2/External

The TSF shall permit <u>remote²⁸⁴</u>external client applications²⁸⁵ to initiate communication via the

²⁷³ [selection: remote, local]

²⁷⁴ [refinement: users]

²⁷⁵ [refinement: identification]

²⁷⁶ [selection: modification, disclosure, [assignment: other types of integrity or confidentiality violation]]

²⁷⁷ [selection: the TSF, local users, remote users]

²⁷⁸ [refinement: users]

²⁷⁹ [selection: initial user authentication, [assignment: other services for which trusted path is required]].

²⁸⁰ [selection: remote, local]

²⁸¹ [refinement: users]

²⁸² [refinement: identification]

²⁸³ [selection: modification, disclosure, [assignment: other types of integrity or confidentiality violation]]

²⁸⁴ [selection: the TSF, local users, remote users]

²⁸⁵ [refinement: users]

trusted path.

FTP_TRP.1.3/External

The TSF shall require the use of the trusted path for: <u>all CMAPI commands</u>²⁸⁶.

6.1.3 SFRs of the Signature Activation Module (SAM)

The following 3 tables describe the subjects, object and operations supported by the SAM.

Subject	Description
R.Signer	Represents within the TOE, the end user that wants to create a digital
	signature
R.Privileged_User	Represents within the TOE, a privileged user that can administer the TOE
	and a few operations relevant for R.Signer

Table 6.5 Subjects of the SAM

Object	Description
R.Reference_Privileged_User_	Data used by the TOE to authenticate a Privileged_User
Authentication_Data	
R.Reference_Signer_	Data used by the TOE to authenticate a Signer
Authentication_Data	
R.SVD	The public part of a R.Signer signature key pair
R.Signing_Key_Id	An identifier representing the private part of a R.Signer signature key pair
R.DTBS/R	Data to be signed representation
R.Authorisation_Data	Data used by the Cryptographic Module to activate the private part of a
	R.Signaer signature key pair
R.Signature	The result of a signature operation
R.TSF_DATA	TOE Configuration Data

Table 6.6 Objects	of the SAM
-------------------	------------

Subject	Operation	Object	Description
R.Privileged_User	Create_New_Privileg ed_User	R.Privileged_User R.Reference_Privileged_Us er_Authentication_Data	A new privileged user can be created which covers the object representing the new privileged user as well as the object used to authenticate the newly created privileged user.
R.Privileged_User	Create_New_Signer	R.Signer R.Reference_Signer_Authen tication_Data	A new signer can be created which covers the object representing the new signer as well as the object used to authenticate the newly created signer.
R.Privileged_User R.Signer	Generate_Signer_Ke y_Pair	R.Signer R.SVD R.Signing Key Id	A key pair can be generated and assigned to a signer.
R.Privileged User R.Signer	Signer_Maintenance	R.Signer R.SVD R.Signing Key Id	A key pair can be deleted from a signer.
R.Privileged User	Supply_DTBS/R	R.Signer R.DTBS/R	Data to be signed by a signer can be supplied by a privileged user.

²⁸⁶ [selection: initial user authentication, [assignment: other services for which trusted path is required]].

Subject	Operation	Object	Description
R.Signer	Signing	R.Authorisation_Data	A signer can sign data to be signed
		R.Signer	resulting in a signature.
		R.Signing_Key_Id	
		R.DTBS/R	
		R.Signature	
R.Privileged User	TOE_Maintenance	R.TSF_DATA	The TOE configuration can be
			maintained by a privileged user.

Table 6.7 Operations supported by the SAM

6.1.3.1 Security audit data generation (FAU)

FAU_GEN.1/SAM

(Audit data generation)

Hierarchical to: No other components.

Dependencies: FPT_STM.1 Reliable time stamps

FAU_GEN.1.1/SAM

The TSF shall be able to generate an audit record of the following auditable events:

- a) Start-up and shutdown of the audit functions;
- b) All auditable events for the, <u>not specified</u>²⁸⁷ level of audit; and
- c) <u>Privileged User management;</u>
- d) Privileged User authentication
- e) Signer management;
- f) Signer authentication (directly or partly directly by the SAM)²⁸⁸;
- g) Signing key generation;
- h) Signing key destruction;
- i) Signing key activation and usage including the hash of the DTBS and R.Signature;
- j) <u>Change of SAM²⁸⁹ configuration²⁹⁰;</u>
- k) <u>Certification request generation;</u>
- 1) Failures to establish secure channels between different TOE parts (MPCAs);
- m) <u>Backup and restore (FDP_ACF.1/SAM Backup): use of any backup function, use of any</u> restore function, unsuccessful restore because of detection of modification of the backup <u>data</u>²⁹¹.

FAU_GEN.1.2/SAM

The TSF shall record within each audit record at least the following information:

²⁸⁷ [selection, choose one of: minimum, basic, detailed, not specified]

²⁸⁸ [refinement]

²⁸⁹ [refinement: TOE]

²⁹⁰ [assignment: other specifically defined auditable events]

²⁹¹ [assignment: other specifically defined auditable events]

- a) Date and time of the event, type of event, subject identity (if applicable), and the outcome (success or failure) of the event; and
- b) For each audit event type, based on the auditable event definitions of the functional components included in the ST: type of action performed (success or failure), identity of the role which performs the operation²⁹², identifier of the related MPCA, human readable descriptive string about the related event²⁹³.

Application Note 45

Audit trail does not include any data which allow to retrieve sensitive data like R.SAD, R.Reference Signer Authentication Data and R.Authorisation Data.

FAU_GEN.2/SAM (User identity association)

Hierarchical to: No other components.

Dependencies: FAU_GEN.1 Audit data generation

FIA_UID.1 Timing of identification

FAU_GEN.2.1/SAM

For audit events resulting from actions of identified users, the TSF shall be able to associate each auditable event with the identity of the user that caused the event.

6.1.3.2 Cryptographic support (FCS)

FCS_CKM.1/invoke_CM:RSA_d_key_gen	(Cryptographic key generation)
See: FCS_CKM.1/RSA_d_key_gen	
FCS_CKM.1/invoke_CM:RSA_dtd_key_gen	(Cryptographic key generation)
See: FCS_CKM.1/RSA_dtd_key_gen	
FCS_CKM.1/invoke_CM:RSA_mp_key_gen	(Cryptographic key generation)
See: FCS_CKM.1/RSA_mp_key_gen	
FCS_CKM.1/invoke_CM:RSA_nd_key_gen	(Cryptographic key generation)
See: FCS_CKM.1/RSA_nd_key_gen	
FCS_CKM.1/invoke_CM:EC_d_key_gen	(Cryptographic key generation)
See: FCS_CKM.1/EC_d_key_gen	
FCS_CKM.1/invoke_CM:EC_nd_key_gen	(Cryptographic key generation)
See: FCS_CKM.1/EC_nd_key_gen	
FCS_CKM.1/invoke_CM:TOTP_shared_secret	(Cryptographic key generation)
See: FCS_CKM.1/TOTP_shared_secret	
FCS_CKM.1/invoke_CM:SPHINCS+_key_gen	(Cryptographic key generation)
See: FCS_CKM.1/SPHINCS+_key_gen	

²⁹² CC: [assignment: other audit relevant information]

²⁹³ [EN 419241-2]: [assignment: other audit relevant information]

Application Note 46

Although the SAM does not generate the above keys and key pairs itself, the SFRs above expresses the requirement for SAM to invoke the CM with the appropriate parameters whenever key generation is required.

FCS CKM.4/SAM

(Cryptographic key destruction)

Hierarchical to: No other components.

Dependencies: [FDP ITC.1 Import of user data without security attributes, or

FDP ITC.2 Import of user data with security attributes, or

FCS CKM.1 Cryptographic key generation]

FCS CKM.4.1/SAM

The TSF shall destroy cryptographic keys in accordance with a specified cryptographic key destruction method zeroization²⁹⁴ that meets the following: [FIPS 140-3], and [ISO19790], section 7.9.7²⁹⁵.

Application Note 47

Although the SAM does not destruct keys itself (besides the shared secret used for TOTP validation), this SFR expresses the requirement for SAM to invoke the CM with the appropriate parameters whenever key destruction is required.

FCS_COP.1/invoke_CM:RSA_d_digsig	(Cryptographic operation)
See: FCS_COP.1/RSA_d_digsig	
FCS_COP.1/invoke_CM:RSA_nd_digsig	(Cryptographic operation)
See: FCS_COP.1/RSA_nd_digsig	
FCS_COP.1/invoke_CM:SPHINCS+_nd_digsig	(Cryptographic operation)
See: FCS_COP.1/SPHINCS+_nd_digsig	
FCS_COP.1/invoke_CM:RSA_validate_digsig	(Cryptographic operation)
See: FCS_COP.1/RSA_validate_digsig	
FCS_COP.1/invoke_CM:SPHINCS+_validate_d	igsig (Cryptographic operation)
See: FCS_COP.1/SPHINCS+_validate_digsig	
FCS_COP.1/invoke_CM:nd_ECDSA	(Cryptographic operation)
See: FCS_COP.1/nd_ECDSA	
FCS_COP.1/invoke_CM:nd_Schnorr	(Cryptographic operation)
See: FCS_COP.1/nd_Schnorr	
FCS_COP.1/invoke_CM:d_ECDSA	(Cryptographic operation)
See: FCS_COP.1/d_ECDSA	
Application Note 48	

²⁹⁴[assignment: cryptographic key destruction method]

²⁹⁵[assignment: list of standards]

Although the SAM does not create (or validate) digital signature (or seal) itself, the SFR above expresses the requirement for SAM to invoke the CM with the appropriate parameters whenever creation (or validation) of a digital signature (or a seal) is required.

FCS_COP.1/SAM_RSA_validate_digsig See: FCS_COP.1/RSA_validate_digsig

(Cryptographic operation)

(Cryptographic operation)

FCS_COP.1/SAM_hash

Hierarchical to: No other components.

Dependencies: [FDP_ITC.1 Import of user data without security attributes, or

FDP_ITC.2 Import of user data with security attributes, or

FCS_CKM.1 Cryptographic key generation]

FCS_CKM.4 Cryptographic key destruction

FCS_COP.1.1/SAM_hash

The TSF shall perform <u>cryptographic hash function</u>²⁹⁶ in accordance with a specified cryptographic algorithm <u>SHA-256, SHA-384 and SHA-512</u>²⁹⁷ and cryptographic key sizes <u>none</u>²⁹⁸ that meet the following: [TS 119312] and [FIPS 180-4]²⁹⁹.

FCS_COP.1/SAM_key_derivation

Hierarchical to: No other components.

Dependencies: [FDP_ITC.1 Import of user data without security attributes, or

FDP_ITC.2 Import of user data with security attributes, or

FCS_CKM.1 Cryptographic key generation]

FCS_CKM.4 Cryptographic key destruction

FCS_COP.1.1/SAM_key_derivation

The TSF shall perform <u>key derivation</u>³⁰⁰ in accordance with a specified cryptographic algorithm <u>PBKDF2</u>³⁰¹ and cryptographic key sizes <u>length of password</u>³⁰² that meet the following: [PKCS#5]³⁰³.

FCS_COP.1/SAM_TOTP_verification

(Cryptographic operation)

Hierarchical to: No other components.

Dependencies: [FDP_ITC.1 Import of user data without security attributes, or

(Cryptographic operation)

²⁹⁶[assignment: list of cryptographic operations]

²⁹⁷[assignment: cryptographic algorithm]

²⁹⁸[assignment: cryptographic key sizes]

²⁹⁹[assignment: list of standards]

³⁰⁰[assignment: list of cryptographic operations]

³⁰¹[assignment: cryptographic algorithm]

³⁰²[assignment: cryptographic key sizes]

³⁰³[assignment: list of standards]

FDP ITC.2 Import of user data with security attributes, or

FCS CKM.1 Cryptographic key generation]

FCS CKM.4 Cryptographic key destruction

FCS COP.1.1/SAM TOTP verification

The TSF shall perform <u>TOTP verification</u>³⁰⁴ in accordance with a specified cryptographic algorithm <u>HOTP</u>³⁰⁵ and cryptographic key sizes <u>256 bits</u>³⁰⁶ that meet the following: <u>[RFC4226] and</u> <u>[RFC6238]</u>³⁰⁷.

Application Note 49

The SAM performs TOTP verification itself, (for the Signer's possession-based authentication).

Application Note 50

Since the SAM is implemented as a local application within the same physical boundary as the CM,

SFR FCS RNG.1 does not apply for the SAM (see Application Note 39 in [EN 419241-2]).

6.1.3.3 User data protection (FDP)

FDP ACC.1/Privileged User Creation

(Subset access control)

Hierarchical to: No other components.

Dependencies: FDP ACF.1 Security attribute based access control

FDP ACC.1.1/Privileged User Creation

The TSF shall enforce the Privileged User Creation SFP³⁰⁸ on

- 1. subjects: Privileged User,
- 2. objects: new security attributes for the Privileged User to be created,
- 3. operations: Create New Privileged User:

The SAM³⁰⁹ creates R.Privileged User and R.Reference Privileged User Authentication Data with information transmitted by Privileged User³¹⁰.

Application Note 51

The initial Privileged User is created with a special command (mpc initmpcm), which requires a master password, defined during installation phase. Later all Privileged User are able to create a new Privileged User.

FDP ACF.1/Privileged User Creation

(Security attribute based access control)

³⁰⁴[assignment: list of cryptographic operations]

³⁰⁵[assignment: cryptographic algorithm]

³⁰⁶[assignment: cryptographic key sizes]

³⁰⁷[assignment: list of standards]

³⁰⁸[assignment: access control SFP]

³⁰⁹ [refinement: TOE]

³¹⁰[assignment: list of subjects, objects, and operations among subjects and objects covered by the SFP]

Hierarchical to: No other components.

Dependencies: FDP_ACC.1 Subset access control

FMT_MSA.3 Static attribute initialization

FDP_ACF.1.1/Privileged User Creation

The TSF shall enforce the <u>Privileged User Creation SFP³¹¹</u> to objects based on the following:

1. <u>Whether the subject is a Privileged User authorized to create a new Privileged User³¹²</u>.

FDP_ACF.1.2/Privileged User Creation

The TSF shall enforce the following rules to determine if an operation among controlled subjects and controlled objects is allowed:

1. <u>Only a Privileged User who has been authorised for creation of new users can carry out the</u> <u>Create New Privileged User operation³¹³</u>.

FDP_ACF.1.3/Privileged User Creation

The TSF shall explicitly authorize access of subjects to objects based on the following additional rules: <u>none³¹⁴</u>.

FDP_ACF.1.4/Privileged User Creation

The TSF shall explicitly deny access of subjects to objects based on the following additional rules: none³¹⁵.

FDP ACC.1/Signer Creation

(Subset access control)

Hierarchical to: No other components.

Dependencies: FDP_ACF.1 Security attribute based access control

FDP_ACC.1.1/Signer Creation

The TSF shall enforce the Signer Creation SFP³¹⁶ on

- 1. subjects: Privileged User,
- 2. objects: new security attributes for the Signer to be created,
- 3. <u>operations: Create_New_Signer:</u>

<u>The SAM³¹⁷ creates R.Signer and R.Reference_Signer_Authentication_Data</u> with information transmitted by Privileged User³¹⁸.

³¹¹[assignment: access control SFP]

³¹²[assignment: list of subjects and objects controlled under the indicated SFP, and for each, the SFP-relevant security attributes, or named groups of SFP-relevant security attributes]

³¹³[assignment: rules governing access among controlled subjects and controlled objects using controlled operations on controlled objects]

³¹⁴[assignment: rules, based on security attributes, that explicitly authorise access of subjects to objects]

³¹⁵[assignment: rules, based on security attributes, that explicitly authorise access of subjects to objects]

³¹⁶[assignment: access control SFP]

³¹⁷ [refinement: TOE]

³¹⁸[assignment: list of subjects, objects, and operations among subjects and objects covered by the SFP]

FDP_ACF.1/Signer Creation

Hierarchical to: No other components.

Dependencies: FDP_ACC.1 Subset access control

FMT_MSA.3 Static attribute initialization

FDP_ACF.1.1/Signer Creation

The TSF shall enforce the Signer Creation SFP³¹⁹ to objects based on the following:

1. Whether the subject is a Privileged User authorized to create a new Signer³²⁰.

FDP_ACF.1.2/Signer Creation

The TSF shall enforce the following rules to determine if an operation among controlled subjects and controlled objects is allowed:

1. <u>Only a Privileged User who has been authorised for creation of new users can carry out the</u> <u>Create_New_Signer operation³²¹</u>.

FDP_ACF.1.3/Signer Creation

The TSF shall explicitly authorize access of subjects to objects based on the following additional rules: <u>none³²²</u>.

FDP_ACF.1.4/Signer Creation

The TSF shall explicitly deny access of subjects to objects based on the following additional rules: none³²³.

FDP_ACC.1/Signer Maintenance

(Subset access control)

Hierarchical to: No other components.

Dependencies: FDP_ACF.1 Security attribute based access control

FDP_ACC.1.1/Signer Maintenance

The TSF shall enforce the Signer Maintenance SFP³²⁴ on

- 1. subjects: Privileged User, and Signer
- 2. objects: The security attributes R.Reference_Signer_Authentication_Data of R.Signer,
- 3. operations: Signer Maintenance:

```
The Privileged User or Signer instructs the SAM<sup>325</sup> to update
```

³²⁴[assignment: access control SFP]

³²⁵[refinement: TOE]

³¹⁹[assignment: access control SFP]

³²⁰[assignment: list of subjects and objects controlled under the indicated SFP, and for each, the SFP-relevant security attributes, or named groups of SFP-relevant security attributes]

³²¹[assignment: rules governing access among controlled subjects and controlled objects using controlled operations on controlled objects]

³²²[assignment: rules, based on security attributes, that explicitly authorise access of subjects to objects]

³²³[assignment: rules, based on security attributes, that explicitly deny access of subjects to objects]

<u>R.Reference_Signer_Authentication_Data of R.Signer³²⁶</u>.

FDP ACF.1/Signer Maintenance

(Security attribute based access control)

Hierarchical to: No other components.

Dependencies: FDP_ACC.1 Subset access control

FMT_MSA.3 Static attribute initialization

FDP_ACF.1.1/Signer Maintenance

The TSF shall enforce the Signer Maintenance SFP ³²⁷ to objects based on the following:

1. Whether the subject is a Privileged User or Signer authorised to maintain the Signer security <u>attributes</u>³²⁸.

FDP_ACF.1.2/Signer Maintenance

The TSF shall enforce the following rules to determine if an operation among controlled subjects and controlled objects is allowed:

1. <u>Only a Privileged User or Signer who has been authorised to maintain a Signer can carry out the Signer Maintenance operation ³²⁹</u>.

FDP_ACF.1.3/Signer Maintenance

The TSF shall explicitly authorize access of subjects to objects based on the following additional rules:

1. The Signer must be the owner of the R.Signer object to be maintained.³³⁰.

FDP_ACF.1.4/Signer Maintenance

The TSF shall explicitly deny access of subjects to objects based on the following additional rules:

(1) If the Signer does not own the R.Signer object, it can't be maintained 331 .

Application Note 52

The initial R.Reference_Signer_Authentication_Data is created by Privileged User during the Create_New_Signer operation.

Later only Signer is able to modify his own R.Reference_Signer_Authentication_Data.

FDP ACC.1/Signer Key Pair Generation (Subset access control)

Hierarchical to: No other components.

Dependencies: FDP_ACF.1 Security attribute based access control

³²⁶[assignment: list of subjects, objects, and operations among subjects and objects covered by the SFP]

³²⁷[assignment: access control SFP]

³²⁸[assignment: list of subjects and objects controlled under the indicated SFP, and for each, the SFP-relevant security attributes, or named groups of SFP-relevant security attributes]

³²⁹[assignment: rules governing access among controlled subjects and controlled objects using controlled operations on controlled objects]

³³⁰[assignment: rules governing access among controlled subjects and controlled objects using controlled operations on controlled objects]

³³¹[assignment: rules, based on security attributes, that explicitly deny access of subjects to objects]

FDP_ACC.1.1/Signer Key Pair Generation

The TSF shall enforce the Signer Key Pair Generation SFP³³² on

- 1. subjects: Privileged User and Signer,
- 2. objects: the security attributes R.SVD and R.Signing_Key_Id as part of R.Signer,
- 3. <u>operations: Generate_Signer_Key_Pair:</u>

<u>The Privileged User or Signer instructs the SAM</u>³³³ to request the CM to generate a signing key pair R.Signing Key Id and R.SVD and assign them to the R.Signer³³⁴.

Application Note 53

The R.Authorisation_Data is created by the key owner Signer.

The signing keys can be used in the CM part of the Trident.

FDP_ACF.1/Signer Key Pair Generation (Security attribute based access control)

Hierarchical to: No other components.

Dependencies: FDP_ACC.1 Subset access control

FMT_MSA.3 Static attribute initialization

FDP_ACF.1.1/Signer Key Pair Generation

The TSF shall enforce the Signer Key Pair Generation SFP³³⁵ to objects based on the following:

1. whether the subject is a Privileged User or Signer authorised to generate a key pair³³⁶.

FDP ACF.1.2/Signer Key Pair Generation

The TSF shall enforce the following rules to determine if an operation among controlled subjects and controlled objects is allowed:

1. <u>Only a Privileged User or Signer who has been authorised to generate the key pair can carry</u> out the Generate_Signer_Key_Pair operation³³⁷.

FDP_ACF.1.3/Signer Key Pair Generation

The TSF shall explicitly authorize access of subjects to objects based on the following additional rules:

1. The Signer must be the owner of the R.Signer object where the key pair is to be generated 338 .

³³²[assignment: access control SFP]

³³³[refinement: TOE]

³³⁴[assignment: list of subjects, objects, and operations among subjects and objects covered by the SFP]

³³⁵[assignment: access control SFP]

³³⁶[list of subjects and objects controlled under the indicated SFP, and for each, the SFP-relevant security attributes, or named groups of SFP-relevant security attributes]

³³⁷[assignment: rules governing access among controlled subjects and controlled objects using controlled operations on controlled objects]

³³⁸[assignment: rules, based on security attributes, that explicitly authorise access of subjects to objects]

FDP_ACF.1.4/Signer Key Pair Generation

The TSF shall explicitly deny access of subjects to objects based on the following additional rules:

1. If the Signer does not own the R.Signer object, key pair shall not be generated³³⁹.

FDP_ACC.1/Signer Key Pair Deletion(Subset access control)

Hierarchical to: No other components.

Dependencies: FDP_ACF.1 Security attribute based access control

FDP_ACC.1.1/ Signer Key Pair Deletion

The TSF shall enforce the Signer Key Pair Deletion SFP³⁴⁰ on

- 1. subjects: Privileged User and Signer,
- 2. objects: the security attributes R.Signing_Key_Id and R.SVD of R.Signer,
- 3. operations: Signer_Key Pair Deletion:

<u>The Privileged User or Signer instructs the SAM</u>³⁴¹ to delete the R.Signing Key Id and R.SVD from R.Signer³⁴².

Application Note 54

Deletion of R.Signing_Key_Id also requires that the signing key is deleted by the CM. This SFR is limited to covering deletion of the R.Signing_Key_Id and R.SVD of R.Signer performed using one of the interfaces provided by the TOE (SAM).

FDP_ACF.1/Signer Key Pair Deletion (Security attribute based access control)

Hierarchical to: No other components.

Dependencies: FDP_ACC.1 Subset access control

FMT_MSA.3 Static attribute initialization

FDP_ACF.1.1/Signer Key Pair Deletion

The TSF shall enforce the Signer Key Pair DeletionSFP³⁴³ to objects based on the following:

1. <u>Whether the subject is a Privileged User or Signer authorised to delete the Signer security</u> <u>attributes</u>³⁴⁴.

FDP_ACF.1.2/Signer Key Pair Deletion

The TSF shall enforce the following rules to determine if an operation among controlled subjects and controlled objects is allowed:

1. Only a Privileged User or Signer who has been authorised to delete a key pair can carry out

³³⁹[assignment: rules, based on security attributes, that explicitly deny access of subjects to objects]

³⁴⁰[assignment: access control SFP]

³⁴¹[refinement: TOE]

³⁴²[assignment: list of subjects, objects, and operations among subjects and objects covered by the SFP]

³⁴³[assignment: access control SFP]

³⁴⁴[list of subjects and objects controlled under the indicated SFP, and for each, the SFP-relevant security attributes, or named groups of SFP-relevant security attributes]

the Signer Key Pair Deletion operation³⁴⁵.

FDP_ACF.1.3/Signer Key Pair Deletion

The TSF shall explicitly authorize access of subjects to objects based on the following additional rules:

1. <u>The Signer must be the owner of the R.Signer object containing the key pair to be deleted</u>³⁴⁶.

FDP_ACF.1.4/Signer Key Pair Deletion

The TSF shall explicitly deny access of subjects to objects based on the following additional rules:

1. If the Signer does not own the R.Signer object, the key pair can't be deleted³⁴⁷.

FDP_ACC.1/Supply DTBS/R

(Subset access control)

Hierarchical to: No other components.

Dependencies: FDP_ACF.1 Security attribute based access control

FDP_ACC.1.1/Supply DTBS/R

The TSF shall enforce the Supply DTBS/R policy³⁴⁸ on

- 1. subjects: Privileged User,
- 2. objects: the security attributes R.DTBS/R of R.Signer,
- 3. operations: Supply DTBS/R:

<u>The Privileged User instructs the SAM</u>³⁴⁹. to link the supplied DTBS/R to the next signature operation for R.Signer³⁵⁰.

FDP ACF.1/Supply DTBS/R

(Security attribute based access control)

Hierarchical to: No other components.

Dependencies: FDP_ACC.1 Subset access control

FMT_MSA.3 Static attribute initialization

FDP_ACF.1.1/Supply DTBS/R

The TSF shall enforce the Supply DTBS/R policy³⁵¹ to objects based on the following:

1. Whether the subject is a Privileged User authorised to supply a DTBS/R³⁵².

FDP_ACF.1.2/Supply DTBS/R

³⁴⁵[assignment: list of subjects and objects controlled under the indicated SFP, and for each, the SFP-relevant security attributes, or named groups of SFP-relevant security attributes]

³⁴⁶[assignment: rules, based on security attributes, that explicitly authorise access of subjects to objects]

³⁴⁷[assignment: rules, based on security attributes, that explicitly deny access of subjects to objects]

³⁴⁸[assignment: access control SFP]

³⁴⁹[refinement: TOE]

³⁵⁰[assignment: list of subjects, objects, and operations among subjects and objects covered by the SFP]

³⁵¹[assignment: access control SFP]

³⁵²[list of subjects and objects controlled under the indicated SFP, and for each, the SFP-relevant security attributes, or named groups of SFP-relevant security attributes]

The TSF shall enforce the following rules to determine if an operation among controlled subjects and controlled objects is allowed:

1. <u>Only a Privileged User or Signer who has been authorised to supply a DTBS/R can carry out the Supply DTBS/R operation³⁵³</u>.

FDP_ACF.1.3/Supply DTBS/R

The TSF shall explicitly authorize access of subjects to objects based on the following additional rules: <u>none³⁵⁴</u>.

FDP_ACF.1.4/Supply DTBS/R

The TSF shall explicitly deny access of subjects to objects based on the following additional rules: none³⁵⁵.

FDP_ACC.1/Signing

(Subset access control)

Hierarchical to: No other components.

Dependencies: FDP_ACF.1 Security attribute based access control

FDP_ACC.1.1/Signing

The TSF shall enforce the Signing policy³⁵⁶ on

- 1. subjects: Signer,
- 2. <u>objects: R.Authorisation_Data, security attributes R.Signing_Key_Id and R.DTBS/R of R.Signer and R.Signature.</u>,
- 3. operations: Signing:

<u>The Signer instructs the SAM</u>³⁵⁷ to perform a signature operation containing the following steps:

- <u>The SAM³⁵⁸ establish R.Authorisation</u> Data for the R.Signing Key Id.
- <u>The SAM³⁵⁹ uses the R.Autorisation_Data and R.Signing_Key_Id to</u> activate a signing key in the CM and signs the R.DTBS/R resulting in <u>R.Signature.</u>
- <u>The SAM</u>³⁶⁰ <u>deactivates the signing key when the signature operation is</u> <u>completed</u>.³⁶¹

Application Note 55 (Application Note 53 from [EN 419241-2]: Applied)

³⁵³[rules governing access among controlled subjects and controlled objects using controlled operations on controlled objects]

³⁵⁴[assignment: rules, based on security attributes, that explicitly authorise access of subjects to objects]

³⁵⁵[assignment: rules, based on security attributes, that explicitly deny access of subjects to objects]

³⁵⁶[assignment: access control SFP]

³⁵⁷[refinement: TOE]

³⁵⁸[refinement: TOE]

³⁵⁹[refinement: TOE]

³⁶⁰[refinement: TOE]

³⁶¹[assignment: list of subjects, objects, and operations among subjects and objects covered by the SFP]

Signing key deactivating means that the signer shall authorise any subsequent use of it.

Application Note 56

[Trident-ARC] and [Trident-TDS] describe how R.Authorisation_Data is used to activate signing keys in the CM and how the DTBS/R(s) is supplied to the SAM.

FDP_ACF.1/Signing

(Security attribute based access control)

Hierarchical to: No other components.

Dependencies: FDP_ACC.1 Subset access control

FMT_MSA.3 Static attribute initialization

FDP_ACF.1.1/Signing

The TSF shall enforce the <u>Signing policy</u>³⁶² to objects based on the following:

1. Whether the subject is a Signer authorised to create a signature³⁶³.

FDP_ACF.1.2/Signing

The TSF shall enforce the following rules to determine if an operation among controlled subjects and controlled objects is allowed:

- 1. <u>The R.SAD is verified in integrity.</u>
- 2. <u>The R.SAD is verified that it binds together the Signer authentication, a set of R.DTBS/R</u> and R.Signing_Key_Id.
- 3. <u>The R.DTBS/R used for signature operations is bound to the R.SAD.</u>
- 4. <u>The Signer identified in the SAD is authenticated according to the rules specified in FIA_UAU.5/Signer.</u>
- 5. <u>Only an R.Signing_Key_Id as bound in the SAD, and which is part of the R.Signer security</u> attributes, can be used to create a signature³⁶⁴.

FDP_ACF.1.3/Signing

The TSF shall explicitly authorize access of subjects to objects based on the following additional rules:

1. <u>The Signer must be the owner of the R.Signer object used to generate the signature³⁶⁵</u>.

FDP_ACF.1.4/Signing

The TSF shall explicitly deny access of subjects to objects based on the following additional rules:

1. If the Signer does not own the R.Signer object, it can't be used to create a signature³⁶⁶.

(Subset access control)

FDP ACC.1/SAM Maintenance

³⁶²[assignment: access control SFP]

³⁶³[assignment: list of subjects and objects controlled under the indicated SFP, and for each, the SFP-relevant security attributes, or named groups of SFP-relevant security attributes]

³⁶⁴[assignment: rules governing access among controlled subjects and controlled objects using controlled operations on controlled objects

³⁶⁵[assignment: rules, based on security attributes, that explicitly authorise access of subjects to objects]

³⁶⁶[assignment: rules, based on security attributes, that explicitly deny access of subjects to objects]

Hierarchical to: No other components.

Dependencies: FDP_ACF.1 Security attribute based access control

FDP_ACC.1.1/SAM Maintenance

The TSF shall enforce the <u>SAM³⁶⁷ Maintenance SFP³⁶⁸</u> on

- 1. subjects: Privileged User,
- 2. objects: R.TSF_DATA,
- 3. operations: SAM_Maintenance:

<u>The Privileged User transmits information to the SAM³⁶⁹ to manage</u> <u>R.TSF_DATA³⁷⁰</u>.

FDP_ACF.1/SAM Maintenance

(Security attribute based access control)

Hierarchical to: No other components.

Dependencies: FDP_ACC.1 Subset access control

FMT_MSA.3 Static attribute initialization

FDP_ACF.1.1/SAM Maintenance

The TSF shall enforce the <u>SAM³⁷¹ Maintenance SFP³⁷²</u> to objects based on the following:

1. Whether the subject is a Privileged User authorised to maintain the SAM^{373} configuration <u>data.³⁷⁴</u>.

FDP_ACF.1.2/SAM Maintenance

The TSF shall enforce the following rules to determine if an operation among controlled subjects and controlled objects is allowed:

1. <u>Only a Privileged User who has been authorised to maintain the SAM³⁷⁵ can carry out the</u> <u>SAM³⁷⁶ Maintenance operation³⁷⁷.</u>

FDP_ACF.1.3/SAM Maintenance

The TSF shall explicitly authorize access of subjects to objects based on the following additional

³⁶⁹[refinement: TOE]

³⁷¹[refinement: TOE]

³⁷²[assignment: access control SFP]

³⁷³[refinement: TOE]

³⁷⁴[assignment: list of subjects and objects controlled under the indicated SFP, and for each, the SFP-relevant security attributes, or named groups of SFP-relevant security attributes]

³⁷⁵[refinement: TOE]

³⁷⁶[refinement: TOE]

³⁶⁷[refinement: TOE]

³⁶⁸[assignment: access control SFP]

³⁷⁰[assignment: list of subjects, objects, and operations among subjects and objects covered by the SFP]

³⁷⁷[assignment: rules governing access among controlled subjects and controlled objects using controlled operations on controlled objects]

rules: none³⁷⁸.

FDP_ACF.1.4/SAM Maintenance

The TSF shall explicitly deny access of subjects to objects based on the following additional rules: none³⁷⁹.

FDP_ACC.1/SAM_Backup

(Subset access control)

Hierarchical to: No other components.

Dependencies: FDP_ACF.1 Security attribute based access control

FDP_ACC.1.1/SAM_Backup

The TSF shall enforce the <u>Backup SFP³⁸⁰</u> on

- 1. subjects: all,
- 2. objects: keys,
- 3. <u>operations: backup, restore³⁸¹</u>.

FDP_ACF.1/SAM_Backup

(Security attribute based access control)

Hierarchical to: No other components.

Dependencies: FDP_ACC.1 Subset access control

FMT_MSA.3 Static attribute initialization

FDP_ACF.1.1/SAM_Backup

The TSF shall enforce the <u>Backup SFP³⁸²</u> to objects based on the following:

1. whether the subject is a Privileged User³⁸³.

FDP_ACF.1.2/SAM_Backup

The TSF shall enforce the following rules to determine if an operation among controlled subjects and controlled objects is allowed:

- 1. <u>Only authorised Privileged Users shall be able to perform any backup operation provided by</u> the TSF to create backups of the TSF state or to restore the TSF state from a backup.
- 2. <u>Any restore of the TSF shall only be possible under at least dual person control, with each person being a Privileged User,</u>
- 3. <u>Any backup and restore shall preserve the confidentiality and integrity of user's security</u> <u>attributes</u>³⁸⁴.

³⁷⁸[assignment: rules, based on security attributes, that explicitly authorise access of subjects to objects]

³⁷⁹[assignment: rules, based on security attributes, that explicitly deny access of subjects to objects]

³⁸⁰[assignment: access control SFP]

³⁸¹[assignment: list of subjects, objects, and operations among subjects and objects covered by the SFP]

³⁸²[assignment: access control SFP]

³⁸³[assignment: list of subjects and objects controlled under the indicated SFP, and for each, the SFP-relevant security attributes, or named groups of SFP-relevant security attributes]

³⁸⁴[assignment: rules governing access among controlled subjects and controlled objects using controlled operations on controlled objects]

FDP_ACF.1.3/SAM_Backup

The TSF shall explicitly authorize access of subjects to objects based on the following additional rules: none³⁸⁵.

FDP_ACF.1.4/SAM_Backup

The TSF shall explicitly deny access of subjects to objects based on the following additional rules: none³⁸⁶.

FDP ETC.2/Signer

(Export of user data with security attributes)

Hierarchical to: No other components.

Dependencies: [FDP_ACC.1 Subset access control, or FDP_IFC.1 Subset information flow control]

FDP_ETC.2.1/Signer

The TSF shall enforce the <u>Signer Creation SFP</u>, <u>Signer Key Pair Generation SFP</u>, <u>Signer Key Pair</u> <u>Deletion SFP</u>, <u>Signer Maintenance SFP</u>, <u>Supply DTBS/R SFP</u>, <u>Signing SFP</u>³⁸⁷ and **Backup SFP**^{388 389} when exporting user data, controlled under the SFP(s), outside of the TSF.

FDP_ETC.2.2/Signer

The TSF shall export the user data with the user data's associated security attributes.

FDP_ETC.2.3/Signer

The TSF shall ensure that the security attributes, when exported outside the TSF, are unambiguously associated with the exported user data.

FDP_ETC.2.4/Signer

The TSF shall enforce the following rules when user data is exported from the TSF: none³⁹⁰.

FDP_IFC.1/Signer

(Subset information flow control)

Hierarchical to: No other components.

Dependencies: FDP_IFF.1 Simple security attributes

FDP_IFC.1.1/Signer

The TSF shall enforce the Signer Flow SFP³⁹¹ on <u>Privileged User and Signer accessing</u> Signer <u>security attributes for all operations</u>³⁹².

FDP_IFF.1/Signer

(Simple security attributes)

³⁸⁵[assignment: rules, based on security attributes, that explicitly authorise access of subjects to objects]

³⁸⁶[assignment: rules, based on security attributes, that explicitly deny access of subjects to objects]

³⁸⁸[assignment: access control SFP(s) and/or information flow control SFP(s)]

³⁸⁹[refinement]

³⁸⁷[assignment: access control SFP(s) and/or information flow control SFP(s)]

³⁹⁰[assignment: additional exportation control rules]

³⁹¹ [assignment: information flow control SFP]

³⁹² [assignment: list of subjects, information, and operations that cause controlled information to flow to and from controlled subjects covered by the SFP]

Hierarchical to: No other components.

Dependencies: FDP_IFC.1 Subset information flow control

FMT_MSA.3 Static attribute initialisation

FDP_IFF.1.1/Signer

The TSF shall enforce the <u>Signer Flow SFP</u>³⁹³ based on the following types of subject and information security attributes:

1. <u>Privileged User and Signer accessing the Signer security attributes</u>³⁹⁴.

FDP_IFF.1.2/Signer

The TSF shall permit an information flow between a controlled subject and controlled information via a controlled operation if the following rules hold:

- 1. <u>The SAM³⁹⁵ shall be initialized with FDP_ACC.1/SAM Maintenance</u>,
- 2. <u>To allow a Signer to sign, the Signer shall be created in the SAM</u>³⁹⁶ by FDP_ACC.1/Signer <u>Creation followed by FDP_ACC.1/Signer key Pair Generation</u>,
- After Signer is created the following operations can be done: FDP_ACC.1/Signer Key Pair Generation, FDP_ACC.1/Signer Key Pair Deletion, FDP_ACC.1/Supply DTBS/R, FDP_ACC.1/Signer Maintenance, FDP_ACC.1/Signing³⁹⁷ and FDP_ACC.1/ SAM_Backup^{398 399}.

FDP_IFF.1.3/Signer

The TSF shall enforce the following additional information flow control rules⁴⁰⁰: none⁴⁰¹

FDP_IFF.1.4/Signer

The TSF shall explicitly authorise an information flow based on the following rules: <u>none⁴⁰²</u>

FDP IFF.1.5/Signer

The TSF shall explicitly deny an information flow based on the following rules: <u>none⁴⁰³</u>.

FDP_ETC.2/Privileged User

(Export of user data with security attributes)

Hierarchical to: No other components.

³⁹⁸ [assignment: for each operation, the security attribute-based relationship that must hold between subject and information security attributes]

³⁹³ [assignment: information flow control SFP]

³⁹⁴ [assignment: list of subjects and information controlled under the indicated SFP, and for each, the security attributes]

³⁹⁵ [refinement: TOE]

³⁹⁶ [refinement: TOE]

³⁹⁷ [assignment: for each operation, the security attribute-based relationship that must hold between subject and information security attributes]

³⁹⁹ [refinement]

⁴⁰⁰ [refinement]

⁴⁰¹ [assignment: additional information flow control SFP rules]

⁴⁰² [assignment: rules, based on security attributes, that explicitly authorise information flows]

⁴⁰³ [assignment: rules, based on security attributes, that explicitly deny information flows]

Dependencies: [FDP_ACC.1 Subset access control, or FDP_IFC.1 Subset information flow control]

FDP_ETC.2.1/Privileged User

The TSF shall enforce the <u>Privileged User Creation policy</u>⁴⁰⁴ when exporting user data, controlled under the SFP(s), outside of the TSF.

FDP_ETC.2.2/Privileged User

The TSF shall export the user data with the user data's associated security attributes.

FDP_ETC.2.3/Privileged User

The TSF shall ensure that the security attributes, when exported outside the TSF, are unambiguously associated with the exported user data.

FDP ETC.2.4/Privileged User

The TSF shall enforce the following rules when user data is exported from the TSF: <u>none⁴⁰⁵</u>.

FDP IFC.1/Privileged User

(Subset information flow control)

Hierarchical to: No other components.

Dependencies: FDP_IFF.1 Simple security attributes

FDP IFC.1.1/Privileged User

The TSF shall enforce the Privileged User Flow SFP⁴⁰⁶ on Privileged User,

1. <u>information: Privileged User accessing Privileged User security attributes for all</u> operations⁴⁰⁷.

FDP_IFF.1/Privileged User

(Simple security attributes)

Hierarchical to: No other components.

Dependencies: FDP_IFC.1 Subset information flow control

FMT_MSA.3 Static attribute initialisation

FDP_IFF.1.1/Privileged User

The TSF shall enforce the <u>Privileged User Flow SFP</u>⁴⁰⁸ based on the following types of subject and information security attributes:

1. <u>Privileged User accessing the Privileged User security attributes</u>⁴⁰⁹.

FDP IFF.1.2/Privileged User

The TSF shall permit an information flow between a controlled subject and controlled information via a controlled operation if the following rules hold:

⁴⁰⁴ [assignment: access control SFP(s) and/or information flow control SFP(s)]

⁴⁰⁵ [assignment: additional exportation control rules]

⁴⁰⁶ [assignment: information flow control SFP]

⁴⁰⁷ [assignment: list of subjects, information, and operations that cause controlled information to flow to and from controlled subjects covered by the SFP]

⁴⁰⁸ [assignment: information flow control SFP]

⁴⁰⁹ [assignment: list of subjects and information controlled under the indicated SFP, and for each, the security attributes]

1. The SAM⁴¹⁰ shall be initialized with FDP_ACC.1/SAM Maintenance⁴¹¹.

FDP IFF.1.3/Privileged User

The TSF shall enforce the: none⁴¹²

FDP_IFF.1.4/Privileged User

The TSF shall explicitly authorise an information flow based on the following rules: none⁴¹³

FDP_IFF.1.5/Privileged User

The TSF shall explicitly deny an information flow based on the following rules: none⁴¹⁴.

FDP_ITC.2/Signer

(Import of user data with security attributes)

Hierarchical to: No other components.

Dependencies: [FDP_ACC.1 Subset access control, or FDP_IFC.1 Subset information flow control] [FTP_ITC.1 Inter-TSF trusted channel, or FTP_TRP.1 Trusted path]

FPT_TDC.1 Inter-TSF basic TSF data consistency

FDP_ITC.2.1/Signer

The TSF shall enforce the <u>Signer Creation SFP</u>, <u>Signer Key Pair Generation SFP</u>, <u>Signer Key Pair</u> <u>Deletion SFP</u>, <u>Signer Maintenance SFP</u>, <u>Supply DTBS/R SFP</u>, <u>Signing SFP</u>⁴¹⁵ and **SAM_Backup SFP**⁴¹⁶ when importing user data, controlled under the SFP(s), outside of the TOE.

FDP_ITC.2.2/Signer

The TSF shall use the security attributes associated with the imported user data.

FDP_ITC.2.3/Signer

The TSF shall ensure that the protocol used provides for the unambiguous association between the security attributes and the user data received.

FDP_ITC.2.4/Signer

The TSF shall ensure that interpretation of the security attributes of the imported user data is as intended by the source of the user data.

FDP_ITC.2.5/Signer

The TSF shall enforce the following rules when user data is imported from the TSF: none⁴¹⁷.

FDP_ITC.2/Privileged User (Import of user data with security attributes)

⁴¹⁰[refinement: TOE]

⁴¹¹ [assignment: for each operation, the security attribute-based relationship that must hold between subject and information security attributes]

⁴¹² [assignment: additional information flow control SFP rules]

⁴¹³ [assignment: rules, based on security attributes, that explicitly authorise information flows]

⁴¹⁴ [assignment: rules, based on security attributes, that explicitly deny information flows]

⁴¹⁵ [assignment: access control SFP(s) and/or information flow control SFP(s)]

⁴¹⁶ [assignment: access control SFP(s) and/or information flow control SFP(s)]

⁴¹⁷ [assignment: additional importation control rules]

Hierarchical to: No other components.

Dependencies: [FDP_ACC.1 Subset access control, or FDP_IFC.1 Subset information flow control]

[FTP_ITC.1 Inter-TSF trusted channel, or FTP_TRP.1 Trusted path]

FPT_TDC.1 Inter-TSF basic TSF data consistency

FDP ITC.2.1/Privileged User

The TSF shall enforce the <u>Privileged User Creation policy</u>⁴¹⁸ when importing user data, controlled under the SFP(s), outside of the TOE.

FDP ITC.2.2/Privileged User

The TSF shall use the security attributes associated with the imported user data.

FDP_ITC.2.3/Privileged User

The TSF shall ensure that the protocol used provides for the unambiguous association between the security attributes and the user data received.

FDP_ITC.2.4/Privileged User

The TSF shall ensure that interpretation of the security attributes of the imported user data is as intended by the source of the user data.

FDP_ITC.2.5/Privileged User

The TSF shall enforce the following rules when user data is imported from the TSF: <u>none</u>⁴¹⁹.

FDP_UCT.1

(Basic data exchange confidentiality)

Hierarchical to: No other components.

Dependencies: [FTP ITC.1 Inter-TSF trusted channel, or FTP TRP.1 Trusted path]

[FDP ACC.1 Subset access control, or FDP IFC.1 Subset information flow control]

FDP UCT.1.1

The TSF shall enforce the Signer Flow SFP and Privileged User Flow SFP⁴²⁰ to be able to transmit and receive⁴²¹ user data in a manner protected from unauthorised disclosure.

FDP_UIT.1

(Data exchange integrity)

Hierarchical to: No other components.

Dependencies: [FTP_ITC.1 Inter-TSF trusted channel, or FTP_TRP.1 Trusted path]

[FDP_ACC.1 Subset access control, or FDP_IFC.1 Subset information flow control]

FDP_UIT.1.1

The TSF shall enforce the Signer Flow SFP and Privileged User Flow SFP⁴²² to transmit and

⁴¹⁸ [assignment: access control SFP(s) and/or information flow control SFP(s)]

⁴¹⁹ [assignment: additional importation control rules]

⁴²⁰ [assignment: access control SFP(s) and/or information flow control SFP(s)]

⁴²¹ [selection: transmit, receive]

⁴²² [assignment: access control SFP(s) and/or information flow control SFP(s)]

135 / 188

⁴²⁸ The TSF shall be able to determine on receipt of user data, whether [selection: modification, deletion, insertion, replay] has occurred.

⁴²⁵ The TSF shall enforce the [assignment: access control SFP(s) and/or information flow control SFP(s)] to [selection: transmit,

receive] user data in a manner protected from [selection: modification, deletion, insertion, replay] errors.

⁴²⁹ [selection: modification, deletion, insertion, replay]

⁴²⁶ [selection: modification, deletion, insertion, replay] ⁴²⁷ [selection: modification, deletion, insertion, replay]

⁴³⁰ [assignment: list of additional TSF-mediated actions]

⁴²³ [selection: transmit, receive] ⁴²⁴ [selection: modification, deletion, insertion, replay]

1. Identification of the Privileged User by means of TSF required by FIA UID.2

2. Establishing a trusted path between remote Signer and the TOE by means of TSF required by FTP TRP.1430

on behalf of the user to be performed before the user is authenticated.

FIA UAU.1.2/SAM

FIA UID.2/SAM

Hierarchical to: FIA UID.1 Timing of identification.

Dependencies: FIA UID.1 Timing of identification.

Dependencies: No dependencies.

Hierarchical to: No other components.

FIA UID.2.1/SAM

The TSF shall require each user to be successfully identified before allowing any other TSFmediated actions on behalf of that user.

FIA UAU.1/SAM

FIA UAU.1.1/SAM The TSF shall allow:

(Timing of authentication)

(User identification before any action)

receive⁴²³ user data in a manner protected from modification and insertion⁴²⁴ errors for R.Signer and R.Privileged User and for R.SAD also⁴²⁵ from modification and replay errors⁴²⁶.

FDP UIT.1.2

The TSF shall be able to determine on receipt of user data, whether modification, deletion and insertion⁴²⁷ for R.Signer and R.Privileged_User and for R.SAD⁴²⁸ whether modification and replay⁴²⁹ has occurred.

Application Note 57 (Application Note 59 from [EN 419241-2]: Applied)

Insertion of objects would mean that authorised creation of Signer and Privileged User could be possible.

6.1.3.4 Identification and authentication (FIA)

Trident-ST

The TSF shall require each user to be successfully authenticated before allowing any other TSFmediated actions on behalf of that user.

FIA_AFL.1/SAM

(Authentication failure handling)

Hierarchical to: No other components.

Dependencies: FIA_UAU.1 Timing of authentication

FIA_AFL.1.1/SAM

The TSF shall detect when a **TOE Maintenance**⁴³¹ <u>configurable positive integer within (3,20)</u> values⁴³² unsuccessful authentication occurs related to <u>Privileged User and Signer authentication</u>⁴³³.

FIA_AFL.1.2/SAM

When the defined number of unsuccessful authentication attempts has been \underline{met}^{434} , the TSF shall suspend the Privileged User and when it is a Signer, suspend the usage of R.Signing_Key_Id⁴³⁵.

FIA UAU.5/Signer

(Multiple authentication mechanisms)

Hierarchical to: No other components.

Dependencies: No dependencies.

FIA_UAU.5.1/Signer

The TSF shall provide <u>a password based authentication and a second authentication, based on Time-Based One-Time Password Algorithm according to [RFC 6238]</u>⁴³⁶ to support user authentication.

FIA_UAU.5.2/Signer

The TSF shall authenticate any Signer⁴³⁷'s claimed identity according to the following⁴³⁸:

- If the signer authentication is carried out directly by the SAM:
 - \circ <u>Signer provides his/her password (as the knowledge-based authentication factor) and the</u> <u>TOTP (as the possession-based authentication factor)</u>⁴³⁹.
- If the signer authentication is carried out indirectly by the SAM:
 - <u>Delegated party provides a JsonWebToken (JWT) according to [RFC 7519] as an</u> assertion that the Signer has been authenticated.

⁴³¹ [refinement: an administrator]

⁴³² [selection: [assignment: positive integer number], an administrator configurable positive integer within [assignment: range of acceptable values]]

⁴³³ [assignment: list of authentication events]

⁴³⁴ [selection: met, surpassed]

⁴³⁵ [assignment: list of actions]

⁴³⁶ CC: [assignment: list of multiple authentication mechanisms], PP: [selection: [assignment: list of direct authentication mechanisms conformant to [EN 419 241-1] SRA_SAP.1.1, [assignment: list of delegated authentication mechanisms conformant to [EN 419 241-1] SRA_SAP.1.1]]

⁴³⁷ [refinement: user]

^{438 [}refinement]

⁴³⁹ CC: [assignment: rules describing how the multiple authentication mechanisms provide authentication], PP: • [assignment: If the TOE supports delegated authentication then: the rules describing how this is verified by TSF], • [assignment: If the TOE is supports direct authentication of the Signer, rules describing how the direct authentication mechanisms provide authentication].

- If the signer authentication is carried out partly indirectly by the SAM:
 - <u>Signer provides his/her password, and delegated party provides a JsonWebToken (JWT)</u> <u>according to [RFC 7519] as an assertion that the Signer has been authenticated.</u>

Application Note 58 (Application Note 62 from [EN 419241-2]: Applied) This SFR only apply for Signer authentication for maintaining signer (FDP_ACC.1/Signer Maintenance) and for signing (FDP_ACC.1/Signing).

Application Note 59

The Trident supports delegated authentication, when a delegated party verifies one or two of the signer's authentication factor.

FIA_UAU.5/Privileged user

(Multiple authentication mechanisms)

Hierarchical to: No other components.

Dependencies: No dependencies.

FIA_UAU.5.1/Privileged User

The TSF shall provide <u>a password based authentication and a second authentication</u>, <u>based on Time-Based One-Time Password Algorithm according to [RFC 6238]</u>⁴⁴⁰ to support **Privileged user**⁴⁴¹ authentication.

FIA_UAU.5.2/Privileged User

The TSF shall authenticate any **Privileged User**⁴⁴²'s claimed identity according to the **following**⁴⁴³:

- Privileged User provides his/her password (as the knowledge-based authentication factor),
- <u>Privileged User provides the TOTP (as the possession-based authentication factor)</u>⁴⁴⁴.

FIA_ATD.1

(User attribute definition)

Hierarchical to: No other components.

Dependencies: No dependencies.

FIA_ATD.1.1

The TSF shall maintain the following list of security attributes belonging to individual users: the security attribute as defined in FIA_USB.1⁴⁴⁵.

FIA_USB.1

(User-subject binding)

Hierarchical to: No other components.

Dependencies: FIA_ATD.1 User attribute definition.

FIA_USB.1.1

⁴⁴⁵ [assignment: list of security attributes]

⁴⁴⁰ [assignment: list of multiple authentication mechanisms]

⁴⁴¹ [refinement: user]

⁴⁴² [refinement: user]

⁴⁴³ [refinement]

⁴⁴⁴ [assignment: rules describing how the multiple authentication mechanisms provide authentication]

The TSF shall associate the following user security attributes with subjects acting on the behalf of that user:

- 1. <u>R.Reference_Signer_Authentication_Data</u>
- 2. <u>R.Signing_Key_Id</u>
- 3. <u>R.SVD</u>
- 4. <u>R.Signer</u>
- 5. <u>Role</u>
- 6. <u>EntityType</u>

to Signer

- 1. R.Reference Privileged User Authentication Data
- 2. <u>R.Privileged User</u>
- 3. <u>Role</u>

to Privileged User.446.

FIA USB.1.2

The TSF shall enforce the following rules on the initial association of user security attributes with subjects acting on the behalf of users:

- 1. Whether the subject is a Privileged User authorized to create a new Signer.
- 2. Whether the subject is a Privileged User authorized to create a new Privileged User
- 3. none⁴⁴⁷.

FIA_USB.1.3

The TSF shall enforce the following rules governing changes to the user security attributes associated with subjects acting on the behalf of users:

- 1. Whether the subject is a Privileged User authorized to modify an R.Signer object.
- 2. Whether the subject is a Signer authorized to modify his own R.Signer object,
- 3. <u>none</u>.⁴⁴⁸

Application Note 60 (Application Note 63 from [EN 419241-2]: Applied)

In FIA_USB.1.1 several attributes including R.Signing_Key_ID and R.SVD may initially be empty.

6.1.3.5 Security management (FMT)

FMT_MSA.1/Signer

(Management of security attributes)

Hierarchical to: No other components.

Dependencies: [FDP_ACC.1 Subset access control, or FDP_IFC.1 Subset information flow control]

⁴⁴⁶ [assignment: list of user security attributes]

⁴⁴⁷ [assignment: rules for the initial association of attributes]

⁴⁴⁸ [assignment: rules for the changing of attributes]

FMT_SMR.1 Security roles

FMT_SMF.1 Specification of Management Functions

FMT_MSA.1.1/Signer

The TSF shall enforce:

- 1. <u>Signer Creation SFP⁴⁴⁹</u> to restrict the ability to <u>create⁴⁵⁰</u> the security attributes <u>listed in</u> <u>FIA_USB.1 for Signer⁴⁵¹</u> to <u>authorised Privileged User⁴⁵²</u>.
- 2. <u>Generate Signer Key Pair SFP⁴⁵³</u> to restrict the ability to <u>generate⁴⁵⁴</u> the security attributes <u>R.SVD and R.Signing_Key_Id⁴⁵⁵</u> to <u>authorised Privileged User and Signer⁴⁵⁶</u>.
- 3. <u>Signer Key Pair Deletion SFP</u>⁴⁵⁷ to restrict the ability to <u>destruct</u>⁴⁵⁸ the security attributes <u>R.SVD and R.Signing_Key_Id</u>⁴⁵⁹ as part of <u>R.Signer</u> to <u>authorised Signer</u>⁴⁶⁰.
- 4. <u>Supply DTBS/R SFP⁴⁶¹</u> to restrict the ability to <u>create⁴⁶²</u> the security attribute <u>R.DTBS/R as</u> part of R.Signer⁴⁶³ to <u>Privileged User⁴⁶⁴</u>.
- 5. <u>Signing SFP⁴⁶⁵</u> to restrict the ability to <u>create⁴⁶⁶</u> the security attribute R.DTBS/R as part of <u>R.Signer⁴⁶⁷</u> to <u>authorised Signer⁴⁶⁸</u>.
- 6. <u>Signing SFP⁴⁶⁹</u> to restrict the ability to <u>query⁴⁷⁰</u> the security attributes <u>listed in</u>

⁴⁴⁹[assignment: access control SFP(s), information flow control SFP(s)]

⁴⁵⁰[selection: change default, query, modify, delete, [assignment: other operations]]

⁴⁵¹[assignment: list of security attributes]

⁴⁵²[assignment: the authorized identified roles]

⁴⁵³[assignment: access control SFP(s), information flow control SFP(s)]

⁴⁵⁴[selection: change default, query, modify, delete, [assignment: other operations]]

⁴⁵⁵[assignment: list of security attributes]

⁴⁵⁶[assignment: the authorized identified roles]

⁴⁵⁷[assignment: access control SFP(s), information flow control SFP(s)]

⁴⁵⁸[selection: change default, query, modify, delete, [assignment: other operations]]

⁴⁵⁹[assignment: list of security attributes]

⁴⁶⁰[assignment: the authorized identified roles]

⁴⁶¹[assignment: access control SFP(s), information flow control SFP(s)]

⁴⁶²[selection: change default, query, modify, delete, [assignment: other operations]]

⁴⁶³[assignment: list of security attributes]

⁴⁶⁴[assignment: the authorized identified roles]

⁴⁶⁵[assignment: access control SFP(s), information flow control SFP(s)]

⁴⁶⁶[selection: change default, query, modify, delete, [assignment: other operations]]

⁴⁶⁷[assignment: list of security attributes]

⁴⁶⁸[assignment: the authorized identified roles]

⁴⁶⁹[assignment: access control SFP(s), information flow control SFP(s)]

⁴⁷⁰[selection: change default, query, modify, delete, [assignment: other operations]]

FIA USB.1⁴⁷¹ to authorised Signer⁴⁷².

 Signer Maintenance SFP⁴⁷³ to restrict the ability to <u>change</u>⁴⁷⁴ the security attributes <u>R.Reference_Signer_Authentication_Data as part of R.Signer</u>⁴⁷⁵ to <u>authorised Privileged</u> <u>User and Signer</u>⁴⁷⁶.

FMT_MSA.1/Privileged User

Hierarchical to: No other components.

Dependencies: [FDP_ACC.1 Subset access control, or FDP_IFC.1 Subset information flow control]

FMT_SMR.1 Security roles

FMT_SMF.1 Specification of Management Functions

FMT_MSA.1.1/Privileged User

The TSF shall enforce:

1. <u>Privileged User Creation SFP</u>⁴⁷⁷ to restrict the ability to <u>create and query</u>⁴⁷⁸ the security attributes <u>listed in FIA_USB.1 for Privileged User</u>⁴⁷⁹ to <u>authorised Privileged User</u>⁴⁸⁰.

FMT_MSA.2

(Secure security attributes)

(Management of security attributes)

Hierarchical to: No other components.

Dependencies: [FDP_ACC.1 Subset access control, or FDP_IFC.1 Subset information flow control]

FMT_MSA.1 Management of security attributes

FMT_SMR.1 Security roles

FMT_MSA.2.1

The TSF shall ensure that only secure values are accepted for <u>all security attributes listed in</u> <u>FIA_USB.1</u>⁴⁸¹.

FMT_MSA.3/Signer

(Static attribute initialization)

Hierarchical to: No other components.

Dependencies: FMT_MSA.1 Management of security attributes

FMT_SMR.1 Security roles

FMT_MSA.3.1/Signer

⁴⁷²[assignment: the authorized identified roles]

⁴⁷¹[assignment: list of security attributes]

⁴⁷³[assignment: access control SFP(s), information flow control SFP(s)]

⁴⁷⁴[selection: change default, query, modify, delete, [assignment: other operations]]

⁴⁷⁵[assignment: list of security attributes]

⁴⁷⁶[assignment: the authorized identified roles]

⁴⁷⁷[assignment: access control SFP(s), information flow control SFP(s)]

⁴⁷⁸[selection: change default, query, modify, delete, [assignment: other operations]]

⁴⁷⁹[assignment: list of security attributes]

⁴⁸⁰[assignment: the authorized identified roles]

⁴⁸¹[assignment: list of security attributes]

The TSF shall enforce <u>Signer Creation SFP</u>⁴⁸² to provide <u>restrictive</u>⁴⁸³ default values for security attributes that are used to enforce the SFP.

FMT_MSA.3.2/Signer

The TSF shall allow the <u>Privileged User⁴⁸⁴</u> to specify alternative initial values to override the default values when an object or information is created.

Application Note 61

The Privileged User can specify alternative initial values for the following security attributes:

- 1. <u>for R.Reference_Signer_Authentication_Data:</u>
 - <u>authfactor ("PWD + TOTP")</u>
 - Initial userPWD (a string to be changed by the Signer)
 - <u>salt for one-way transformation of the userPW (320 random bits)</u>
 - <u>TOTP secret (256 random bits)</u>
- 2. for R.Signer:
 - <u>uid (user name in the SAM)</u>
- 3. <u>Role ("Signer")</u>
- 4. <u>EntityType ("User" or "Org")</u>

FMT_MSA.3/Privileged User

Hierarchical to: No other components.

Dependencies: FMT_MSA.1 Management of security attributes

FMT_SMR.1 Security roles

FMT_MSA.3.1/Privileged User

The TSF shall enforce <u>Privileged User Creation SFP</u>⁴⁸⁵ to provide <u>restrictive</u>⁴⁸⁶ default values for security attributes that are used to enforce the SFP.

(Static attribute initialization)

FMT_MSA.3.2/Privileged User

The TSF shall allow the <u>Privileged User⁴⁸⁷</u> to specify alternative initial values to override the default values when an object or information is created.

Application Note 62

The Privileged User can specify alternative initial values for the following security attributes:

1. for R.Reference Privileged User Authentication Data

⁴⁸²[assignment: access control SFP, information flow control SFP]

⁴⁸³[selection, choose one of: restrictive, permissive, [assignment: other property]]

⁴⁸⁴[assignment: the authorized identified roles]

⁴⁸⁵[assignment: access control SFP, information flow control SFP]

⁴⁸⁶[selection, choose one of: restrictive, permissive, [assignment: other property]]

⁴⁸⁷[assignment: the authorized identified roles]

- <u>authfactor ("PWD+TOTP")</u>
- Initial userPWD (a string to be changed by the Privileged User)
- salt for one-way transformation of the userPW (320 random bits)
- <u>TOTP secret (256 random bits)</u>
- 2. <u>for R.Privileged_User</u>
 - <u>uid (user name in the SAM)</u>
- 3. Role ("SAMadmin")

FMT MTD.1/SAM

Hierarchical to: No other components.

Dependencies: FMT_SMR.1 Security roles

FMT_SMF.1 Specification of Management Functions

FMT_MTD.1.1/SAM

The TSF shall restrict the ability to $\underline{\text{modify}}^{488}$ the <u>R.TSF_DATA</u>⁴⁸⁹ to <u>Privileged User</u>⁴⁹⁰.

FMT_SMF.1/SAM

Hierarchical to: No other components.

Dependencies: No dependencies.

FMT_SMF.1.1/SAM

The TSF shall be capable of performing the following management functions:

- 1. Signer management,
- 2. Privileged User management,
- 3. <u>Configuration management⁴⁹¹</u>,
- 4. <u>Backup and restore functions</u>⁴⁹².

FMT_SMR.2/SAM

Hierarchical to: FMT SMR.1 Security roles

Dependencies: FIA_UID.1 Timing of identification.

FMT_SMR.2.1/SAM

The TSF shall maintain the roles Signer and Privileged User, none⁴⁹³.

FMT_SMR.2.2/SAM

⁴⁸⁹[assignment: list of TSF data]

(Restrictions on security roles)

(Management of TSF data)

(Security management functions)

⁴⁸⁸[selection: change default, query, modify, delete, clear, [assignment: other operations]]

⁴⁹⁰[assignment: the authorized identified roles]

⁴⁹¹[assignment: list of security management functions to be provided by the TSF]

⁴⁹²[assignment: additional list of management functions to be provided by the TSF]

⁴⁹³ CC: [assignment: authorised identified roles], PP: Signer and Privileged User, [assignment: authorised identified roles

The TSF shall be able to associate users with roles.

FMT SMR.2.3/SAM

The TSF shall ensure that the conditions <u>Signer can't be a Privileged User</u>⁴⁹⁴ are satisfied.

6.1.3.6 Protection of the TSF (FPT)

FPT_RPL.1

(Replay detection)

Hierarchical to: No other components.

Dependencies: No dependencies.

FPT_RPL.1.1

The TSF shall detect replay for the following entities: $\underline{R.SAD}^{495}$.

FPT_RPL.1.2

The TSF shall perform reject the signature operation⁴⁹⁶ when replay is detected.

FPT_STM.1/SAM

(Reliable time stamps)

Hierarchical to: No other components.

Dependencies: No dependencies.

FPT_STM.1.1/SAM

The TSF shall be able to provide reliable time stamps.

Application Note 63

The SAM receives a reliable time source from its environment (from the CM, through the OS).

Application Note 64

Since the SAM is implemented as a local application within the same physical boundary as the CM,

FPT_PHP.1 and FPT_PHP.3 do not apply for the SAM, because the FPT_PHP.1 and FPT_PHP.3 defined in [EN 419221-5] for the CM already provide a tamper-resistant environment.

FPT_TDC.1

(Inter-TSF basic TSF data consistency)

Hierarchical to: No other components.

Dependencies: No dependencies.

FPT_TDC.1.1

The TSF shall provide the capability to consistently interpret

- 1. <u>R.Signer</u>,
- 2. <u>R.Reference_Signer_Authentication_Data</u>,
- 3. <u>R.SAD</u>,
- 4. <u>R.DTBS/R</u>,

⁴⁹⁴[assignment: conditions for the different roles]

⁴⁹⁵[assignment: list of identified entities]

⁴⁹⁶[assignment: list of specific actions]

- 5. <u>R.SVD</u>
- 6. <u>R.Privileged_User</u>
- 7. <u>R.Reference_Privileged_User_Authentication_Data</u>
- 8. <u>R.TSF DATA 497</u>

when shared between the TSF and another trusted IT product.

FPT_TDC.1.2

The TSF shall use <u>data integrity either on data or on communication channel</u>⁴⁹⁸ when interpreting the TSF data from another trusted IT product.

Application Note 65

Since the Trident does not store data outside its physical boundary, then FPT_TDC.1 is trivially satisfied.

6.1.3.7 Trusted path/channels (FTP)

FTP_ITC.1/CM

(Inter-TSF trusted channel)

Hierarchical to: No other components.

Dependencies: No dependencies.

FTP_ITC.1.1/CM

The TSF shall provide a communication channel between itself and **cryptographic module certified according to [EN 419 221-5]**⁴⁹⁹ that is logically distinct from other communication channels and provides assured identification of its end points and protection of the channel data from modification or disclosure.

FTP_ITC.1.2/CM

The TSF shall permit <u>TSF and a cryptographic module certified according to [EN 419 221-5]</u>⁵⁰⁰ to initiate communication via the trusted channel.

FTP_ITC.1.3/CM

The TSF shall initiate communication via the trusted channel for:

1. Management functions, as specified in FMT_SMF.1⁵⁰¹

Application Note 66

Since the SAM is implemented as a local application within the same physical boundary as the CM, and the CM already provides a tamper-resistant environment, then FTP_ITC.1/CM is trivially satisfied.

FTP_TRP.1/SSA

(Inter-TSF Trusted Path)

⁴⁹⁷[assignment: list of TSF data types]

⁴⁹⁸[assignment: list of interpretation rules to be applied by the TSF]

⁴⁹⁹[refinement: another trusted IT product]

⁵⁰⁰[selection: the TSF, another trusted IT product]

⁵⁰¹[assignment: list of functions for which a trusted channel is required]

Hierarchical to: No other components.

Dependencies: No dependencies.

FTP_TRP.1.1/SSA

The TSF shall provide a communication path between itself and <u>local⁵⁰²</u> **Privileged Users through SSA**⁵⁰³ that is logically distinct from other communication paths and provides assured identification of its end points and protection of the communicated data from <u>modification</u>⁵⁰⁴.

FTP_TRP.1.2/SSA

The TSF shall permit <u>local⁵⁰⁵</u> **Privileged User through a trusted IT product⁵⁰⁶** to initiate communication via the trusted path.

FTP_TRP.1.3/SSA

The TSF shall require the use of the trusted path for:

- 1. FDP_ACC.1/Privileged User Creation,
- 2. FDP_ACC.1/Signer Creation,
- 3. FDP_ACC.1/Signer Maintenance
- 4. FDP_ACC.1/Signer Key Pair Generation,
- 5. FDP_ACC.1/Signer Key Pair Deletion,
- 6. <u>FDP_ACC.1/Supply DTBS/R</u>,
- 7. FDP_ACC.1/SAM Maintenance,
- 8. FDP_ACC.1/SAM Backup⁵⁰⁷.

Application Note 67

Since the Trident does not support "Supply DTBS/R by the Privileged User" then (6) in

FTP TRP.1.3/SSA is trivially satisfied.

FTP_TRP.1/SIC

(Inter-TSF Trusted Path)

Hierarchical to: No other components.

Dependencies: No dependencies.

FTP_TRP.1.1/SIC

The TSF shall provide a communication path between itself and $\underline{\text{remote}}^{508}$ Signers through the SIC⁵⁰⁹ that is logically distinct from other communication paths and provides assured identification

⁵⁰² [selection: remote, local]

⁵⁰³[refinement: users]

⁵⁰⁴[selection: modification, disclosure, [assignment: other types of integrity or confidentiality violation]]

⁵⁰⁵[selection: the TSF, local users, remote users]

⁵⁰⁶ [refinement: SSA]

⁵⁰⁷ [selection: initial user authentication, [assignment: other services for which trusted path is required]].

⁵⁰⁸ [selection: remote, local]

⁵⁰⁹ [refinement: users]

of its end points and protection of the communicated data from modification⁵¹⁰.

FTP_TRP.1.2/SIC

The TSF shall permit <u>remote⁵¹¹</u> Signers through the SIC⁵¹² to initiate communication via the trusted path.

FTP_TRP.1.3/SIC

The TSF shall require the use of the trusted path for:

- 1. FDP_ACC.1/Signer Maintenance
- 2. FDP_ACC.1/Signer Key Pair Generation
- 3. FDP_ACC.1/Signer Key Pair Deletion
- 4. <u>FDP_ACC.1/Signing</u>⁵¹³.

Application Note 68 (Application Note 74 from [EN 419241-2]: Applied)

The SAM is not expected to verify the SIC as a communication end point and it may rely on the signer authentication.

6.1.4 Additional SFRs

In case of distributed configuration, there are a few additional SFRs in relation to the distributed structure of the TOE: FPT_ITT.1, FPT_SSP.2, FPT_TRC.1, and FRU_FLT.1.

In case of High Availability configuration, there is an additional SFR in relation to the active/passive (primary/secondary) node structure of the TOE: FRU_FLT.2.

There are three additional SFRs for trusted updates: FPT_TUD_EXT.1, FTP_TRP.1/Trusted Update and FMT_MOF.1/ManualUpdate.

Finally, there is an additional SFR for cryptographic key distribution (FCS_CKM.2)

6.1.4.1 Protection of the TSF (FPT)

FPT_ITT.1

(Basic Internal TSF Data Transfer Protection)

Hierarchical to: No other components.

Dependencies: No dependencies.

FPT_ITT.1.1

The TSF shall protect TSF data from <u>disclosure and modification</u>⁵¹⁴ when it is transmitted between separate parts of the TOE, **using the following mechanisms: TLS as defined in [RFC 5246].**

FPT_SSP.2

(Mutual trusted acknowledgement)

⁵¹⁰ [selection: modification, disclosure, [assignment: other types of integrity or confidentiality violation]]

⁵¹¹ [selection: the TSF, local users, remote users]

⁵¹² [refinement: users]

⁵¹³ CC: [selection: initial user authentication, [assignment: other services for which trusted path is required]], PP: [selection: (1) FDP_ACC.1/Signer Key Pair Generation (2) FDP_ACC.1/Signer Maintenance (3) FDP_ACC.1/Signing (4) [assignment: other services for which trusted path is required]].

⁵¹⁴ [selection: disclosure, modification]

Hierarchical to: FPT_SSP.1 Simple trusted acknowledgement

Dependencies: FPT_ITT.1 Basic internal TSF data transfer protection

FPT_SSP.2.1

The TSF shall acknowledge, when requested by another part of the TSF, the receipt of an unmodified TSF data transmission.

FPT_SSP.2.2 The TSF shall ensure that the relevant parts of the TSF know the correct status of transmitted data among its different parts, using acknowledgements.

FPT_TRC.1

(Internal TSF consistency)

Hierarchical to: No other components.

Dependencies: FPT_ITT.1 Basic internal TSF data transfer protection

FPT_TRC.1.1

The TSF shall ensure that TSF data is consistent when replicated between parts of the TOE.

FPT_TRC.1.2

When parts of the TOE containing replicated TSF data are disconnected, the TSF shall ensure the consistency of the replicated TSF data upon reconnection before processing any requests for⁵¹⁵:

- 1. <u>The following management functions from FMT_SMF.1/CM:</u>
 - o <u>Unblock of access due to authentication or authorisation failures</u>,
 - o <u>User management</u>,
 - Configuration management.
- 2. The following management functions in FMT_SMF.1/SAM,
 - o Signer management,
 - o <u>Privileged User management</u>,
 - o <u>Configuration management</u>,
- 3. <u>All cryptographic operations.</u>

FPT_TUD_EXT.1

(Trusted Update)

Hierarchical to: No other components

Dependencies: FCS_COP.1/SigGen Cryptographic operation (for cryptographic verification), or FCS_COP.1/hash Cryptographic operation (for cryptographic hashing)

FPT_TUD_EXT.1.1

The TSF shall provide <u>Administrators⁵¹⁶</u> the ability to query the currently executing version of the TOE firmware/software and <u>no other TOE firmware/software version⁵¹⁷</u>.

FPT_TUD_EXT.1.2

⁵¹⁵ [assignment: list of functions dependent on TSF data replication consistency]

⁵¹⁶ [assignment: Administrators]

⁵¹⁷ [selection: the most recently installed version of the TOE firmware/software; no other TOE firmware/software version]

The TSF shall provide <u>Administrators⁵¹⁸</u> the ability to manually initiate updates to TOE firmware/software and <u>no other update mechanism⁵¹⁹</u>.

FPT_TUD_EXT.1.3

The TSF shall provide means to authenticate firmware/software updates to the TOE using a <u>published hash⁵²⁰</u> prior to installing those updates.

6.1.4.2 Resource utilisation (FRU)

FRU_FLT.1

(Degraded fault tolerance)

Hierarchical to: No other components.

Dependencies: FPT_FLS.1 Failure with preservation of secure state

FRU_FLT.1.1 The TSF shall ensure the operation of <u>the cryptographic services</u>, listed in the <u>following table</u>⁵²¹ when the following failures occur:

• <u>in case of distributed configuration: fatal error or a long-term network unavailability in k</u> out of the n MPCAs /with possible (k,n) values in the following table/ 522 :

	non-distributed crypto	graphic services	
services	related SFRs of the CM functionality	related SFRs of the SAM functionality	<u>(k,n)</u>
signature/seal creation	FCS_COP.1/RSA_nd_digsig,	FCS_COP.1/invoke_CM:RSA_nd_digsig,	
	FCS_COP.1/SPHINCS+_nd_digsig	FCS_COP.1/invoke_CM:SPHINCS+_nd_digsig	
signature/seal verification	FCS COP.1/RSA validate digsig,	FCS_COP.1/SAM_RSA_validate_digsig,	-
<u>orginature/sear vermeation</u>	FCS_COP.1/SPHINCS+_validate_digsig	<u>FCS_COP.1/invoke_CM:SPHINCS+_validate_digsig</u>	<u>(1,2)</u>
signature/seal creation	FCS_COP.1/nd_ECDSA,	FCS_COP.1/invoke_CM:nd_ECDSA,	
and verification	FCS COP.1/nd Schnorr	FCS COP.1/invoke CM:nd Schnorr	<u>(1,3)</u>
RSA decryption	FCS_COP.1/RSA_nd_dec	=	
Infrastructural RSA	FCS COP.1/RSA nd enc.	=	<u>(1,4)</u>
encryption/decryption	FCS_COP.1/RSA_nd_dec		
Random number generation	FCS_RNG.1	=	<u>(2,3)</u>
AES/3DES/ARIA/SEED	FCS_COP.1/AES_enc_dec		(2,4)
encryption/decryption	FCS_COP.1/3DES_enc_dec		<u>, _, .,</u>
	FCS_COP.1/ARIA_enc_dec		<u>(3,4)</u>
	FCS COP.1/SEED enc dec		<u>+=, .,</u>

⁵¹⁸ [assignment: Administrators]

⁵¹⁹ [selection: support automatic checking for updates, support automatic updates, no other update mechanism]

⁵²⁰ [selection: digital signature mechanism, published hash]

⁵²¹ [assignment: list of TOE capabilities]

⁵²² [assignment: list of type of failures]

Hybrid (RSA+AES)	FCS_COP.1/RSA_nd_enc.		
encryption/decryption	FCS_COP.1/RSA_nd_dec, FCS_COP.1/AES_enc_dec,		
Hybrid (RSA+3DES)	FCS_COP.1/RSA_nd_enc,	=	
encryption/decryption	FCS_COP.1/RSA_nd_dec, FCS_COP.1/3DES_enc_dec		
<u>Cryptographic hash</u> <u>function</u>	<u>FCS_COP.1/hash</u>	FCS_COP.1/SAM_hash	
Keyed-hash	FCS_COP.1/keyed_hash		
Key derivation	FCS_COP.1/key_derivation	FCS_COP.1/SAM_key_derivation	
TOTP verification	FCS COP.1/TOTP verification	FCS COP.1/SAM TOTP verification	
Cipher-based message authentication code operation	<u>FCS_COP.1/cmac operation</u>	=	
Key exchange	FCS_COP.1/nd ECDH	=	
Identification and	<u>FIA_UID.1/CM,</u>	<u>FIA_UID.2/SAM,</u>	
<u>authentication</u>	<u>FIA_UAU.1/CM,</u>	<u>FIA_UAU.1/SAM,</u>	
	FIA_AFL.1/CM_authentication,	<u>FIA_AFL.1/SAM,</u>	
	FIA_AFL.1/CM_authorisation,	<u>FIA_UAU.5/Signer,</u>	
	FIA_UAU.6/AKeyAuth,	FIA_UAU.5/Privileged user	
	FIA_UAU.6/GenKeyAuth		
Audit record protection	FAU_STG.2	=	
	distributed (RSA related)	cryptographic services	
<u>services</u>	SFRs of the CM	SFRs of the SAM	<u>(k,n)</u>
RSA signature/seal creation	FCS_COP.1/RSA_d_digsig	FCS_COP.1/invoke_CM:RSA_d_digsig	<u>(2,3)</u> (2,4)
RSA decryption	FCS_COP.1/RSA_d_dec		<u>(3,4)</u>
	distributed (ECC related)	cryptographic services	
<u>services</u>	SFRs of the CM	SFRs of the SAM	<u>(k,n)</u>
ECDSA signature/seal	FCS COP.1/d ECDSA	FCS COP.1/invoke CM:d ECDSA	<u>(2,3)</u>
<u>creation</u>			<u>(2,4)</u>
			<u>(3,4)</u>
L			1

FRU_FLT.2

(Limited fault tolerance)

Hierarchical to: FRU_FLT.1 Degraded fault tolerance

Dependencies: FPT_FLS.1 Failure with preservation of secure state

FRU_FLT.2.1 The TSF shall ensure the operation of <u>all the TOE's capabilities</u> when the following failures occur:

in case of High Availability configuration: fatal error in the active (online) MPCA node⁵²³

⁵²³ [assignment: list of type of failures]

6.1.4.3 Trusted path/channels (FTP)

FTP_TRP.1/Trusted Update

(Trusted Path)

Hierarchical to: No other components.

Dependencies: No dependencies.

FTP_TRP.1.1/Trusted Update

The TSF shall provide a communication path between itself and $\underline{\text{remote}}^{524}$ **supplier** (developer/manufacturer)⁵²⁵ that is logically distinct from other communication paths and provides assured identification of its end points and protection of the communicated data from modification and disclosure⁵²⁶.

FTP TRP.1.2/Trusted Update

The TSF shall permit <u>the TSF⁵²⁷</u> to initiate communication via the trusted path.

FTP TRP.1.3/Trusted Update

The TSF shall require the use of the trusted path for trusted software/firmware update⁵²⁸

6.1.4.4 Security management (FMT)

FMT_MOF.1 /ManualUpdate (Management of security functions behaviour)

Hierarchical to: No other components.

Dependencies: FMT_SMR.1 Security roles

FMT_SMF.1 Specification of Management Functions

FMT_MOF.1.1/ManualUpdate

The TSF shall restrict the ability to <u>enable⁵²⁹</u> the functions <u>perform manual updates⁵³⁰</u> to <u>Administrator⁵³¹</u>.

6.1.4.5 Cryptographic support (FCS)

FCS_CKM.2

Cryptographic key distribution

Hierarchical to: No other components.

Dependencies: [FDP_ITC.1 Import of user data without security attributes, or FDP_ITC.2 Import of user data with security attributes, or FCS_CKM.1 Cryptographic key generation]

⁵²⁴ [selection: remote, local]

⁵²⁵ [refinement: users]

⁵²⁶ [selection: modification, disclosure, [assignment: other types of integrity or confidentiality violation]]

⁵²⁷ [selection: the TSF, local users, remote users]

⁵²⁸ [selection: initial user authentication, [assignment: other services for which trusted path is required]].

⁵²⁹ [selection: determine the behaviour of, disable, enable, modify the behaviour of]

⁵³⁰ [assignment: list of functions]

⁵³¹ [assignment: the authorised identified roles]

FCS_CKM.4 Cryptographic key destruction

FCS_CKM.2.1

The TSF shall distribute cryptographic keys in accordance with a specified cryptographic key distribution method <u>Key-Encapsulation Mechanism</u> that meets the following: [Kyber], and [NIST IR 8413].

6.2 Security assurance requirements

Class Assurance	Assurance components
ADV:	ADV_ARC.1 Architectural Design with domain separation and non-bypassability
Development	ADV_FSP.4 Complete functional specification
	ADV_IMP.1 Implementation representation of the TSF
	ADV_TDS.3 Basic modular design
AGD:	AGD_OPE.1 Operational user guidance
Guidance documents	AGD_PRE.1 Preparative procedures
ALC:	ALC_CMC.4 Production support, acceptance procedures and automation
Life-cycle support	ALC_CMS.4 Problem tracking CM coverage
	ALC_DEL.1 Delivery procedures
	ALC_DVS.1 Identification of security measures
	ALC_LCD.1 Developer defined life-cycle model
	ALC_TAT.1 Well-defined development tools
	ALC_FLR.3 Systematic flaw remediation
ASE:	ASE_CCL.1 Conformance claims
Security Target evaluation	ASE_ECD.1 Extended components definition
	ASE_INT.1 ST introduction
	ASE_OBJ.2 Security objectives
	ASE_REQ.2 Derived security requirements
	ASE_SPD.1 Security problem definition
	ASE_TSS.1 TOE summary specification
ATE:	ATE_COV.2 Analysis of coverage
Tests	ATE_DPT.1 Testing: basic design
	ATE_FUN.1 Functional testing
	ATE_IND.2 Independent testing – sample
AVA:	AVA_VAN.5 Advanced methodical vulnerability analysis
Vulnerability	

Class Assurance	Assurance components
assessment	

Table 6.8 Assurance requirements: EAL4 augmented by AVA_VAN.5 and ALC_FLR.3

6.3 Security requirements rationale

6.3.1 Security requirements coverage

6.3.1.1 Coverage for the Cryptography Module (CM)

	OT.PlainKeyConf	OT.Algorithms	OT.KeyIntegrity	OT.Auth	OT.KeyUseConstraint	OT.KeyUseScope	OT.DataConf	OT.DataMod	OT.ImportExport	OT.Backup	OT.RNG	OT.TamperDetect	OT.FailureDetect	OT.Audit
FCS_CKM.1/* ⁵³²		X												
FCS_CKM.2		X												
FCS_CKM.4/CM	X													
FCS_COP.1/*533		X												
FCS_RNG.1											X			
FIA_UID.1/CM				X										
FIA_UAU.1/CM				X										
FIA_AFL.1/CM_authentication				X										
FIA_AFL.1/CM_authorisation				X										
FIA_UAU.6/AKeyAuth				X		X								
FIA_UAU.6/GenKeyAuth				X		X								
FDP_IFC.1/KeyBasics	X				X				X					
FDP_IFF.1/KeyBasics	X		X		X				X					
FDP_ACC.1/KeyUsage					X	X								
FDP_ACF.1/KeyUsage					X	X								

⁵³² FCS_CKM.1/* : FCS_CKM.1/RSA_d_key_gen, FCS_CKM.1/RSA_dtd_key_gen, FCS_CKM.1/RSA_mp_key_gen, FCS_CKM.1/RSA_nd_key_gen, FCS_CKM.1/EC_d_key_gen, FCS_CKM.1/EC_nd_key_gen, FCS_CKM.1/AES_key_gen, FCS_CKM.1/3DES_key_gen, FCS_CKM.1/ARIA_key_gen, FCS_CKM.1/SEED_key_gen, FCS_CKM.1/TOTP_shared_secret, FCS_CKM.1/SPHINCS+_key_gen, FCS_CKM.1/TLS_key_gen, FCS_CKM.1/Kyber

⁵³³ FCS_COP.1/* : FCS_COP.1/RSA_d_digsig, FCS_COP.1/RSA_nd_digsig, FCS_COP.1/SPHINCS+_nd_digsig, FCS_COP.1/RSA_validate_digsig, FCS_COP.1/SPHINCS+_validate_digsig, FCS_COP.1/nd_ECDSA, FCS_COP.1/nd_Schnorr, FCS_COP.1/d_ECDSA, FCS_COP.1/nd_ECDH, FCS_COP.1/d_ECDH, FCS_COP.1/hash, FCS_COP.1/keyed-hash, FCS_COP.1/AES_enc_dec, FCS_COP.1/3DES_enc_dec, FCS_COP.1/ARIA_enc_dec, FCS_COP.1/SEED_enc_dec, FCS_COP.1/RSA_d_dec, FCS_COP.1/RSA_nd_dec, FCS_COP.1/RSA_nd_enc, FCS_COP.1/key_derivation, FCS_COP.1/TOTP_verification, FCS_COP.1/cmac operation

	OT.PlainKeyConf	OT.Algorithms	OT.KeyIntegrity	OT.Auth	OT.KeyUseConstraint	OT.KeyUseScope	OT.DataConf	OT.DataMod	OT.ImportExport	OT.Backup	OT.RNG	OT.TamperDetect	OT.FailureDetect	OT.Audit
FDP_ACC.1/CM_Backup										X				
FDP_ACF.1/CM_Backup										X				
FDP_SDI.2			X											
FDP_RIP.1	X				X									
FTP_TRP.1/Local			X	X			X	X	X					
FTP_TRP.1/Admin			X	X			X	X	X					
FTP_TRP.1/External			X	X			X	X	X					
FPT_STM.1/CM														X
FPT_TST_EXT.1													X	
FPT_PHP.1												X		
FPT_PHP.3												X		
FPT_FLS.1													X	
FMT_SMR.1/CM				X										X
FMT_SMF.1/CM				X										X
FMT_MTD.1/Unblock				X										
FMT_MTD.1/AuditLog														X
FMT_MSA.1/GenKeys					X									
FMT_MSA.1/AKeys					X									
FMT_MSA.3/Keys					X									
FAU_GEN.1/CM														X
FAU_GEN.2/CM														X
FAU_STG.2														X

Table 6.9 CM Security Objectives mapping to SFRs

OT.PlainKeyConf is addressed by the requirements in the Key Basics SFP defined in

FDP_IFC.1/KeyBasics and FDP_IFF.1/KeyBasics (especially FDP_IFF.1.5/KeyBasics). Secure destruction of keys according to FCS_CKM.4/CM protects the key value at the end of its lifetime. FDP_RIP.1 protects secret keys from being accessed after they have been deallocated.

OT.Algorithms is addressed by the need to use endorsed standards for FCS_COP.1/*, FCS_CKM.1/* and FCS_CKM.2 (as a dependency of FCS_CKM.1/Kyber)

OT.KeyIntegrity is addressed primarily by FDP_SDI.2 which requires integrity protection of keys and their attributes by the CM. FDP_IFF.1/KeyBasics requires that any importing or exporting of keys requires the use of secure channels and integrity protection (cf. the requirement for an integrityprotected channel as part of FTP_TRP.1/Local, FTP_TRP.1/Admin and FTP_TRP.1/External.

OT.Auth is addressed by FIA_UID.1, FIA_UAU.1 and FIA_AFL.1/* for administrator authentication (with FMT_MTD.1/Unblock and its dependencies on FMT_SMR.1 and FMT_SMF.1 ensuring that appropriate roles and unblocking for authorisation and authentication failures are also provided). Authorisation for external client applications is provided by the requirements for authentication of endpoints in FTP_TRP.1/Local, FTP_TRP.1/Admin and FTP_TRP.1/External. Authorisation for the use of secret keys is addressed by FIA_UAU.6/AKeyAuth and FIA_UAU.6/GenKeyAuth.

OT.KeyUseConstraint is addressed by the requirements for well-defined (and securely initialised) key attributes in FMT_MSA.1/GenKeys, FMT_MSA.1/AKeys, and FMT_MSA.3/Keys, and the application of the attributes to operate constraints on the use of keys in FDP_IFC.1/KeyBasics, FDP_IFF.1/KeyBasics, FDP_ACC.1/KeyUsage and FDP_ACF.1/KeyUsage. FDP_RIP.1 protects authorisation data (which enables a key to be used) from being accessed after it has been deallocated.

OT.KeyUseScope is addressed by the Key Usage SFP in FDP_ACC.1/KeyUsage and FDP_ACF.1/KeyUsage and by the re-authorisation conditions for use of a secret key specified in FIA_UAU.6/AKeyAuth and FIA_UAU.6/GenKeyAuth.

OT.DataConf is addressed by the authentication and confidentiality requirements for secure channels in FTP_TRP.1/Local, FTP_TRP.1/Admin and FTP_TRP.1/External.

OT.DataMod is addressed by the authentication and integrity requirements for secure channels in FTP_TRP.1/Local, FTP_TRP.1/Admin and FTP_TRP.1/External.

OT.ImportExport is addressed by the requirements for the use of secure import/export through a secure channel and restrictions on how keys are imported and exported to protect confidentiality and integrity in the Key Basics SFP in FDP_IFC.1/KeyBasics and FDP_IFF.1/KeyBasics, and by the requirements on the secure channels themselves in FTP_TRP.1/Local, FTP_TRP.1/Admin and FTP_TRP.1/External.

OT.Backup separates out the requirements for any backup and restore properties that the CM may provide and is addressed directly by the Backup SFP in FDP_ACC.1/CM_Backup and FDP_ACF.1/CM_Backup.

OT.RNG is addressed by the requirement in FCS_RNG.1 for a random number generator of an appropriate type, which meets appropriate randomness metrics.

OT.TamperDetect is addressed by the requirement for passive tamper detection in FPT_PHP.1 and the tamper response mechanisms in FPT_PHP.3.

OT.FailureDetect is addressed by the self-test requirements of FPT_TST_EXT.1 and secure failure requirements of FPT_FLS.1.

OT.Audit is addressed in terms of basic creation of audit records by the requirements for audit record generation in FAU_GEN.1 and FAU_GEN.2 and provision of time stamps for use in audit records in FPT_STM.1. Protection of the audit trail is ensured by FAU_STG.2,

FMT_MTD.1/AuditLog and FMT_SMF.1. Support for the Administrator role that controls export and deletion of audit records from the CM is required by FMT_SMR.1.

6.3.1.2 Coverage for the Signature Activation Module (SAM)

	OT.SIGNER_PROTECTION	OT.REF-SIG_AUTH_DATA	OT.SIG_KEY_GEN	OT.SVD	OT.PRIV_U_MANAGEMENT	OT.PRIV-U-AUTH	OT.PRIV_U_PROT	OT.SIGNER-MANAGEMENT	OT.SYSTEM-PROTECTION	OT.AUDIT_PROTECTION	OT.SAD_VERIFICATION	OT.SAP	OT.SIG_AUTH_DATA_PROT	OT.DTBSR_INTEGRITY	OT.SIGN_INTEGRITY	OT.CRYPTO	OT.RANDOM	OT.SAM_BACKUP
FAU_GEN.1/SAM										X								
FAU_GEN.2/SAM										X								
FCS_CKM.1/* ⁵³⁴			X													X		
FCS_CKM.1/** ⁵³⁵																X		
FCS_CKM.4/SAM			x															
FCS_COP.1/* ⁵³⁶																x		
FCS_COP.1/** ⁵³⁷															X	X		
FCS_RNG.1 ⁵³⁸			X															

⁵³⁴ FCS_CKM.1/* : FCS_CKM.1/invoke_CM:RSA_d_key_gen, FCS_CKM.1/invoke_CM:RSA_dtd_key_gen, FCS_CKM.1/invoke_CM:RSA_mp_key_gen, FCS_CKM.1/invoke_CM:RSA_nd_key_gen, FCS_CKM.1/invoke_CM:EC_d_key_gen, FCS_CKM.1/invoke_CM:EC_nd_key_gen, FCS_CKM.1/invoke_CM:SPHINCS+_key_gen

⁵³⁵ FCS_CKM.1/** : FCS_CKM.1/invoke_CM:TOTP_shared_secret,

⁵³⁶ FCS_COP.1/* : FCS_COP.1/invoke_CM:SPHINCS+_validate_digsig, FCS_COP.1/SAM_RSA_validate_digsig, FCS_COP.1/SAM_hash, FCS_COP.1/SAM_key_derivation, FCS_COP.1/SAM_TOTP_verification

⁵³⁷ FCS_COP.1/** : FCS_COP.1/invoke_CM:RSA_d_digsig, FCS_COP.1/invoke_CM:RSA_nd_digsig, FCS_COP.1/invoke_CM:SPHINCS+_nd_digsig, FCS_COP.1/invoke_CM:nd_ECDSA, FCS_COP.1/invoke_CM:nd_Schnorr, FCS_COP.1/invoke_CM:d_ECDSA

⁵³⁸ FCS_RNG.1 is a SFR of the CM functionality. /According to Application Note 39 in [EN 419241-2], the SFR FCS_RNG.1 only apply for SAM functionality, if the SAM is not implemented as a local application within the same physical boundary as the cryptographic module./

	OT.SIGNER_PROTECTION	OT.REF-SIG_AUTH_DATA	OT.SIG_KEY_GEN	OT.SVD	OT.PRIV_U_MANAGEMENT	OT.PRIV-U-AUTH	OT.PRIV_U_PROT	OT.SIGNER-MANAGEMENT	OT.SYSTEM-PROTECTION	OT.AUDIT_PROTECTION	OT.SAD_VERIFICATION	OT.SAP	OT.SIG_AUTH_DATA_PROT	OT.DTBSR_INTEGRITY	OT.SIGN_INTEGRITY	OT.CRYPTO	OT.RANDOM	OT.SAM_BACKUP
FDP_ACC.1/Privileged User Creation					X													
FDP_ACF.1/Privileged User Creation					X													
FDP_ACC.1/Signer Creation		x						X										
FDP_ACF.1/Signer Creation		x						X										
FDP_ACC.1/Signer Maintenance		X																
FDP_ACF.1/Signer Maintenance		x																
FDP_ACC.1/Signer Key Pair Generation			x	x														
FDP_ACF.1/Signer Key Pair Generation			x	x														
FDP_ACC.1/Signer Key Pair Deletion								X										
FDP_ACF.1/Signer Key Pair Deletion								X										
FDP_ACC.1/Supply DTBS/R														X				
FDP_ACF.1/Supply DTBS/R														X				
FDP_ACC.1/Signing											X				X			
FDP_ACF.1/Signing											x				X			
FDP_ACC.1/SAM Maintenance									x									
FDP_ACF.1/SAM Maintenance									X									
FDP_ACC.1/SAM Backup																		X
FDP_ACF.1/SAM Backup																		X
FDP_ETC.2/Signer	X																	
FDP_IFC.1/Signer	X																	
FDP_IFF.1/Signer	X																	
FDP_ETC.2/Privileged User					X		X											
FDP_IFC.1/Privileged User					X		x											

	OT.SIGNER_PROTECTION	OT.REF-SIG_AUTH_DATA	OT.SIG_KEY_GEN	OT.SVD	OT.PRIV_U_MANAGEMENT	OT.PRIV-U-AUTH	OT.PRIV_U_PROT	OT.SIGNER-MANAGEMENT	OT.SYSTEM-PROTECTION	OT.AUDIT_PROTECTION	OT.SAD_VERIFICATION	OT.SAP	OT.SIG_AUTH_DATA_PROT	OT.DTBSR_INTEGRITY	OT.SIGN_INTEGRITY	OT.CRYPTO	OT.RANDOM	OT.SAM_BACKUP
FDP_IFF.1/Privileged User					X		x											
FDP_ITC.2/Signer	X																	
FDP_ITC.2/Privileged User					X		x											
FDP_UCT.1	X																	
FDP_UIT.1	X																	
FIA_AFL.1/SAM						X					x							
FIA_ATD.1	x				X		x											
FIA_UAU.1/SAM						X					x							
FIA_UAU.5/Signer											X							
FIA_UAU.5/Privileged User						X												
FIA_UID.2/SAM					X		x	x										
FIA_USB.1	X		x		X		x											
FMT_MSA.1/Signer								x										
FMT_MSA.1/Privileged User					X			x										
FMT_MSA.2					X			x										
FMT_MSA.3/Signer								x										
FMT_MSA.3/Privileged User					X			x										
FMT_MTD.1/SAM									X									
FMT_SMF.1/SAM									X									
FMT_SMR.2/SAM									X									
FPT_RPL.1												X						
FPT_STM.1/SAM										x								
FPT_TDC.1	X				X													

	OT.SIGNER_PROTECTION	OT.REF-SIG_AUTH_DATA	OT.SIG_KEY_GEN	OT.SVD	OT.PRIV_U_MANAGEMENT	OT.PRIV-U-AUTH	OT.PRIV_U_PROT	OT.SIGNER-MANAGEMENT	OT.SYSTEM-PROTECTION	OT.AUDIT_PROTECTION	OT.SAD_VERIFICATION	OT.SAP	OT.SIG_AUTH_DATA_PROT	OT.DTBSR_INTEGRITY	OT.SIGN_INTEGRITY	OT.CRYPTO	OT.RANDOM	OT.SAM_BACKUP
FTP_TRP.1/SSA									х					X				
FTP_TRP.1/SIC												X	X	X				
FTP_ITC.1/CM			X												X			

Table 6.10 SAM Security Objectives mapping to SFRs

OT.SIGNER_PROTECTION is handled by requirements export and import of R.Signer in a secure way. (FDP_ETC.2/Signer, FDP_IFC.1/Signer, FDP_IFF.1/Signer, FDP_ITC.2/Signer, FDP_UCT.1 FDP_UIT.1 and FPT_TDC.1). The actual description of the data is described in FIA_ATD.1 and FIA_USB.1.

OT.REFERENCE_SIGNER_AUTHENTICATION_DATA is handled by FDP_ACC.1/Signer Creation, FDP_ACF.1/Signer Creation, FDP_ACC.1/Signer Maintenance and FDP_ACF.1/Signer, which describes access control for creating and updating R.Signer and R.Reference Signer Authenticaton Data

OT.SIGNER_KEY_PAIR_GENERATION is handled by the requirements for key generation and cryptographic algorithms in FCS_CKM.1 and FCS_COP.1. FCS_RNG.1 provides a random source for key generation. FCS_CKM.4 describes the requirements for key destruction. FDP_ACC.1/Signer Key Pair Generation and FDP_ACF.1/Signer Key Pair Generation describes access control for creating a key pair. FIA_USB.1 describes that R.Signing_Key_Id is associated with Signer. FTP_ITC.1/CM can be used to communicate securely with a CM.

OT.SVD is handled by the requirements in FDP_ACC.1/Signer Key Pair Generation and FDP_ACF.1/Signer Key Pair Generation.

OT.PRIVILEGED_USER_MANAGEMENT is handled by requirements for export and import of R.Privileged User in a secure way (FDP_ETC.2/Privileged User, FDP_IFC.1/Privileged User, FDP_IFF.1/privileged User, FDP_ITC.2/Privileged User and FPT_TDC.1). The actual description of the data is described in FIA_ATD.1 and FIA_USB.1. Authentication of Privileged User is handled by FIA_UID.2/SAM, FMT_MSA.1/Privileged User, FMT_MSA.2 and FMT_MSA.3/Privileged User. FDP_ACC.1/Privileged User Creation and FDP_ACF.1/Privileged User Creation describes access controls for creating Privileged Users..

OT.PRIVILEGED_USER_AUTHENTICATION is handled by FIA_AFL.1/SAM, FIA_UAU.1/SAM and FIA_UAU.5/Privileged User.

OT.PRIVILEGED_USER_PROTECTION is handled by FDP_ETC.2/Privileged User, FDP_IFC.1/Privileged User, FDP_IFF.1/Privileged User, FDP_ITC.2/Privileged User, FDP_UCT.1, FDP_UIT.1 and FPT_TDC.1. The actual description of the data is described in FIA_ATD.1 and FIA_USB.1.

OT.SIGNER_MANAGEMENT is handled by the requirements for access control in FDP_ACC.1/Signer Creation, FDP_ACF.1/Signer Creation, FDP_ACC.1/ Signer Maintenance and FDP_ACF.1/ Signer Maintenance. Authentication of Signers and Privileged Users are handled by FIA_UID.2, FMT_MSA.1/Signer, FMT_MSA.1/Privileged User, FMT_MSA.2, FMT_MSA.3/Signer and FMT_MSA.3/Privileged User.

OT.SYSTEM_PROTECTION is handled by FMT_MTD.1/SAM, FMT_SMF.1/SAM and FMT_SMR.2/SAM. FDP_ACC.1/SAM Maintenance and FDP_ACF.1/SAM Maintenance describes access control rules for managing TSF data. FPT_PHP.1 and FPT_PHP.3 describes requirements for TSF protection. FTP_TRP.1/SSA describes that only a Privileged User can maintain the SAM.

OT.AUDIT_PROTECTION is handled by the requirements for audit record generation FAU_GEN.1/SAM and FAU_GEN.2/SAM using reliable time stamps in FPT_STM.1/SAM.

OT.SAD_VERIFICATION is handled by the FIA_AFL.1/SAM, FIA_UAU.1/SAM and FIA_UAU.5/Signer. FDP_ACC.1/Signing and FDP_ACF.1/Signing describes access control rules for the signature operation and well as for SAP verification.

OT.SAP is covered by the requirements FTP_TRP.1/SIC and FPT_RPL.1 the protocol between the SIC and TSF.

OT.SIGNATURE_AUTHENTICATION_DATA_PROTECTION is covered by FTP_TRP.1/SIC, which describes the requirements for data transmitted to the SAM, is protected in integrity

OT.DTBSR_INTEGRITY is covered by FTP_TRP.1/SSA and FTP_TRP.1/SIC requiring data transmission to be protected in integrity.

OT.SIGNATURE_INTEGRITY is handled by FCS_COP.1, which describes requirements on the algorithms. FTP_ITC.1/CM may be used to transmit data securely between the SAM and the CM. Access control for the signature operation is ensured by FDP_ACC.1/Signing and FDP_ACF.1/Signing.

OT.CRYPTO is covered by FCS_CKM.1 and FCS_COP.1, which describes requirements for key generation and algorithms.

OT.RANDOM is covered by OT.RNG (security objective for CM).

OT.SAM_BACKUP is handled by FDP_ACC.1/SAM_Backup and FDP_ACF.1/SAM_Backup.

6.3.1.3 Coverage for the additional Security Objectives

	OT.TSF_ Consistency	OT.PROT_ Comm	OT.Availability	OT.Updates
FPT SSP.2	v	Comm		
FPT_TRC.1	Х			
FPT_ITT.1		Х		

	OT.TSF_	OT.PROT_	OT.Availability	OT.Updates
	Consistency	Comm		
FRU_FLT.1			Х	
FRU_FLT.2			Х	
FPT_TUD_EXT.1				Х
FTP_TRP.1/Trusted Update				Х
FMT_MOF.1/ManualUpdate				Х

Table 6.11 Additional Security Objectives mapping to SFRs

OT.TSF_Consistency is addressed by FPT_SSP.2, which requires mutual trusted acknowledgement

during the communication between separate TOE parts and FPT_TRC.1 which requires the consistency of the TSF data when they are replicated between separate TOE parts.

OT.PROT_Comm is addressed by FPT_ITT.1 which requires protection of user and TSF data protection against disclosure and modification when they are transmitted between separate parts of the TOE.

OT.Availability

- in case of distributed configuration is addressed by FRU_FLT.1 which requires operation of core security function and ensures minimum service provision even during a breakdown of some TOE parts.
- in case of High Availability configuration is addressed by FRU_FLT.2 which requires operation of all security function and ensures complete service provision even during a breakdown of a TOE part (the active MPCA node).

OT.Updates is addressed by FPT_TUD_EXT.1, which requires means to authenticate firmware/software updates, FTP_TRP.1/Trusted Update. which requires trusted path for software/firmware update, and FMT_MOF.1/ManualUpdate, which restricts the ability to enable the functions to perform manual updates to Administrator.

6.3.2 Satisfaction of SFR dependencies

6.3.2.1 Satisfaction of dependencies for the Cryptographic Module (CM)

The dependencies between SFRs are addressed as shown in Table 6.9 Where a dependency is not met in the manner defined in [CC2] then a rationale is provided for why the dependency is unnecessary or else met in some other way.

SFR	Dependencies	Fulfilled by
FCS_CKM.1/*	[FCS_CKM.2 or FCS_COP.1]	FCS_COP.1/*
	FCS_CKM.4	FCS_CKM.4/CM
FCS_CKM.2	[FDP_ITC.1 or FDP_ITC.2, or	

SFR	Dependencies	Fulfilled by
	FCS_CKM.1] FCS_CKM.4	FCS_CKM.1 FCS_CKM.4
FCS_CKM.4/CM	[FDP_ITC.1 or FDP_ITC.2 or FCS_CKM.1]	FCS_CKM.1/*
FCS_COP.1/*	[FDP_ITC.1 or FDP_ITC.2 or FCS_CKM.1] FCS_CKM.4	FCS_CKM.1/* FCS_CKM.4/CM
FCS_RNG.1	No dependencies	n/a
FIA_UID.1/CM	No dependencies	n/a
FIA_UAU.1/CM	FIA_UID.1	FIA_UID.1/CM
FIA_AFL.1/*	FIA_UAU.1	FIA_UAU.1/CM
FIA_UAU.6/AKeyAuth	No dependencies	n/a
FIA_UAU.6/GenKeyAuth	No dependencies	n/a
FDP_IFC.1/KeyBasics	FDP_IFF.1	FDP_IFF.1/KeyBasics
FDP_IFF.1/KeyBasics	FDP_IFC.1	FDP_IFC.1/KeyBasics
	FMT_MSA.3	FMT_MSA.3/Keys
FDP_ACC.1/KeyUsage	FDP_ACF.1	FDP_ACF.1/KeyUsage
FDP_ACF.1/KeyUsage	FDP_ACC.1	FDP_ACC.1/KeyUsage
	FMT_MSA.3	FMT_MSA.3/Keys
FDP_ACC.1/CM_Backup	FDP_ACF.1	FDP_ACF.1/CM_Backup
FDP_ACF.1/CM_Backup	FDP_ACC.1	FDP_ACC.1/CM_Backup
	FMT_MSA.3	The dependency on FMT_MSA.3 is not relevant in this case since the attribute used in FDP_ACF.1/CM_Backup is determined by the ability of the user to authenticate as an administrator according to FIA_UAU.1.
FDP_SDI.2	No dependencies	n/a
FDP_RIP.1	No dependencies	n/a
FTP_TRP.1/Local	No dependencies	n/a
FTP_TRP.1/Admin	No dependencies	n/a

SFR	Dependencies	Fulfilled by
FTP_TRP.1/External	No dependencies	n/a
FPT_STM.1/CM	No dependencies	n/a
FPT_TST_EXT.1	No dependencies	n/a
FPT_FLS.1	No dependencies	n/a
FPT_PHP.1	No dependencies	n/a
FPT_PHP.3	No dependencies	n/a
FMT_SMR.1/CM	FIA_UID.1	FIA_UID.1/CM
FMT_SMF.1/CM	No dependencies	n/a
FMT_MTD.1/Unblock	FMT_SMR.1	FMT_SMR.1/CM
	FMT_SMF.1	FMT_SMF.1/CM
FMT_MTD.1/AuditLog	FMT_SMR.1	FMT_SMR.1/CM
	FMT_SMF.1	FMT_SMF.1/CM
FMT_MSA.1/GenKeys	[FDP_ACC.1 or FDP_IFC.1]	FDP_ACC.1/KeyUsage and
		FDP_IFC.1/KeyBasics
	FMT_SMR.1	FMT_SMR.1/CM
	FMT_SMF.1	FMT_SMF.1/CM
FMT_MSA.1/AKeys	[FDP_ACC.1 or FDP_IFC.1]	FDP_ACC.1/KeyUsage and FDP_IFC.1/KeyBasics
	FMT_SMR.1	FMT_SMR.1/CM
	FMT_SMF.1	FMT_SMF.1/CM
FMT_MSA.3/Keys	FMT_MSA.1	FMT_MSA.1/GenKeys and FMT_MSA.1/AKeys
	FMT_SMR.1	FMT_SMR.1/CM
FAU_GEN.1/CM	FPT_STM.1	FPT_STM.1/CM
FAU_GEN.2/CM	FAU_GEN.1	FAU_GEN.1/CM
	FIA_UID.1	FIA_UID.1/CM
FAU_STG.2	FAU_GEN.1	FAU_GEN.1/CM

Table 6.12 Satisfaction of dependencies for CM

6.3.2.2 Satisfaction of dependencies for the Signature Activation Module (SAM)

SFR	Dependencies	Fulfilled by
FAU_GEN.1/SAM	FPT_STM.1	FPT_STM.1/SAM
FAU_GEN.2/SAM	FAU_GEN.1	FAU_GEN.1/SAM
	FIA_UID.1	FIA_UID.2/SAM
FCS_CKM.1/*	[FCS_CKM.2 or FCS_COP.1]	FCS_COP.1/*
	FCS_CKM.4	FCS_CKM.4/SAM
FCS_CKM.4/SAM	[FDP_ITC.1 or FDP_ITC.2 or FCS_CKM.1]	FCS_CKM.1/invoke_CM :*_key_gen
FCS_COP.1/*	[FDP_ITC.1 or FDP_ITC.2 or FCS_CKM.1]	FCS_CKM.1/*
	FCS_CKM.4	FCS_CKM.4/SAM
FDP_ACC.1/Privileged User Creation	FDP_ACF.1	FDP_ACF.1/Privileged User Creation
FDP_ACF.1/Privileged User	FDP_ACC.1	FDP_ACC.1/Privileged User Creation
Creation	FMT_MSA.3	FMT_MSA.3/Privileged User
FDP_ACC.1/Signer Creation	FDP_ACF.1	FDP_ACF.1/Signer Creation
FDP_ACF.1/Signer Creation	FDP_ACC.1	FDP_ACC.1/Signer Creation
	FMT_MSA.3	FMT_MSA.3/Signer
FDP_ACC.1/Signer Maintenance	FDP_ACF.1	FDP_ACF.1/Signer Maintenance
FDP_ACF.1/Signer	FDP_ACC.1	FDP_ACC.1/Signer Maintenance
Maintenance	FMT_MSA.3	FMT_MSA.3/Signer
FDP_ACC.1/Signer Key Pair Generation	FDP_ACF.1	FDP_ACF.1/Signer Key Pair Generation
FDP_ACF.1/ Signer Key Pair	FDP_ACC.1	FDP_ACC.1/Signer Key Pair Generation
Generation	FMT_MSA.3	FMT_MSA.3/Signer
FDP_ACC.1/Signer Key Pair Deletion	FDP_ACF.1	FDP_ACF.1/Signer Key Pair Deletion
FDP_ACF.1/Signer Key Pair	FDP_ACC.1	FDP_ACC.1/Signer Key Pair Deletion
Deletion	FMT_MSA.3	FMT_MSA.3/Signer
FDP_ACC.1/Supply DTBS/R	FDP_ACF.1	FDP_ACF.1/Supply DTBS/R
FDP_ACF.1/Supply DTBS/R	FDP_ACC.1	FDP_ACC.1/Supply DTBS/R
	FMT_MSA.3	FMT_MSA.3/Privileged User
FDP_ACC.1/Signing	FDP_ACF.1	FDP_ACF.1/Signing

SFR	Dependencies	Fulfilled by
FDP_ACF.1/Signing	FDP_ACC.1	FDP_ACC.1/Signing
	FMT_MSA.3	FMT_MSA.3/Signer
FDP_ACC.1/SAM Maintenance	FDP_ACF.1	FDP_ACF.1/SAM Maintenance
FDP_ACF.1/SAM Maintenance	FDP_ACC.1	FDP_ACC.1/SAM Maintenance
	FMT_MSA.3	FMT_MSA.3/Privileged User
FDP_ACC.1/SAM Backup	FDP_ACF.1	FDP_ACF.1/SAM Backup
FDP_ACF.1/SAM Backup	FDP_ACC.1	FDP_ACC.1/SAM Backup
	FMT_MSA.3	FMT_MSA.3/Privileged User
FDP_IFC.1/Signer	FDP_IFF.1	FDP_IFF.1/Signer
FDP_IFF.1/Signer	FDP_IFC.1	FDP_IFC.1/Signer
	FMT_MSA.3	FMT_MSA.3/Signer
FDP_IFC.1/Privileged User	FDP_IFF.1	FDP_IFF.1/Privileged User
FDP_IFF.1/Privileged User	FDP_IFC.1	FDP_IFC.1/Privileged User
	FMT_MSA.3	FMT_MSA.3/Privileged User
FDP_ETC.2/Signer	[FDP_ACC.1 or FDP_IFC.1]	FDP_IFC.1/Signer
FDP_ETC.2/Privileged User	[FDP_ACC.1 or FDP_IFC.1]	FDP_IFC.1/Privileged User
FDP_ITC.2/Signer	[FDP_ACC.1 or FDP_IFC.1]	FDP_IFC.1/Signer
	[FTP_ITC.1 or FTP_TRP.1]	FTP_TRP.1/SSA and FTP_TRP.1/SIC
	FPT_TDC.1	FPT_TDC.1
FDP_ITC.2/Privileged User	[FDP_ACC.1 or FDP_IFC.1]	FDP_IFC.1/Privileged User
	[FTP_ITC.1 or FTP_TRP.1]	FTP_TRP.1/SSA
	FPT_TDC.1	FPT_TDC.1
FDP_UCT.1	[FTP_ITC.1 or FTP_TRP.1]	FTP_TRP.1/SIC and FTP_TRP.1/SSA
	[FDP_ACC.1 or FDP_IFC.1]	FDP_IFC.1/Signer and FDP_IFC.1/Privileged User
FDP_UIT.1	[FTP_ITC.1 or FTP_TRP.1]	FTP_TRP.1/SIC and FTP_TRP.1/SSA
	[FDP_ACC.1 or FDP_IFC.1]	FDP_IFC.1/Signer and FDP_IFC.1/Privileged User
FIA_ATD.1	No dependencies	n/a
I		

SFR	Dependencies	Fulfilled by
FIA_UID.2/SAM	No dependencies	n/a
FIA_UAU.1/SAM	FIA_UID.1	FIA_UID.2/SAM
FIA_AFL.1/SAM	FIA_UAU.1	FIA_UAU.1/SAM
FIA_UAU.5/Signer	No dependencies	n/a
FIA_UAU.5/Privileged User	No dependencies	n/a
FMT_MSA.1/Signer	[FDP_ACC.1 or FDP_IFC.1] FMT_SMR.1	FDP_ACF.1/Signer Creation, FDP_ACF.1/Signer Key Pair Generation, FDP_ACF.1/Signer Maintenance, FDP_ACF.1/Supply DTBS/R and FDP_ACF.1/Signing FMT_SMR.1/SAM
	FMT_SMF.1	FMT_SMF.1/SAM
FMT_MSA.1/Privileged User	[FDP_ACC.1 or FDP_IFC.1] FMT_SMR.1 FMT_SMF.1	FDP_ACF.1/Privileged User Creation FMT_SMR.1/SAM FMT_SMF.1/SAM
FMT_MSA.2	[FDP_ACC.1 or FDP_IFC.1] FMT_MSA.1 FMT_SMR.1	FDP_ACF.1/Signer Creation,FDP_ACF.1/Signer Key Pair Generation,FDP_ACF.1/Signer Maintenance,FDP_ACF.1/Signer Maintenance,FDP_ACF.1/Supply DTBS/R,FDP_ACF.1/Signing,FDP_ACF.1/Signing,FDP_ACF.1/Privileged User Creation,FDP_IFC.1/Signer andFDP_IFC.1/Privileged UserFMT_MSA.1 /Signer andFMT_MSA.1/Privileged UserFMT_SMR.1/SAM
FMT_MSA.3/Signer	FMT_MSA.1	FMT_MSA.1/Signer
	FMT_SMR.1	FMT_SMR.1/SAM
FMT_MSA.3/Privileged User FMT_MTD.1/SAM	FMT_MSA.1 FMT_SMR.1 FMT_SMR.1	FMT_MSA.1/Privileged User FMT_SMR.1/SAM FMT_SMR.1/SAM
	FMT_SMF.1	FMT_SMF.1/SAM
FMT_SMR.2/SAM	FIA_UID.1	FIA_UID.2/SAM

SFR	Dependencies	Fulfilled by
FMT_SMF.1/SAM	No dependencies	n/a
FPT_STM.1/SAM	No dependencies	n/a
FPT_RPL.1	No dependencies	n/a
FPT_TDC.1	No dependencies	n/a
FTP_ITC.1/CM	No dependencies	n/a
FTP_TRP.1/SSA	No dependencies	n/a
FTP_TRP.1/SIC	No dependencies	n/a

Table 6.13 Satisfaction of dependencies for SAM

6.3.2.3 Satisfaction of dependencies for the additional SFRs

SFR	Dependencies	Satisfied by
FPT_SSP.2	FPT_ITT.1	FPT_ITT.1
FPT_TRC.1	FPT_ITT.1	FPT_ITT.1
FPT_ITT.1	No dependencies	n/a
FRU_FLT.1	FPT_FLS.1	FPT_FLS.1
FRU_FLT.2	FPT_FLS.1	FPT_FLS.1
FMT_MOF.1/ManualUpdate	FMT_SMR.1,	FMT_SMR.1,
	FMT_SMF.1	FMT_SMF.1
FPT_TUD_EXT.1	FCS_COP.1/SigGen or FCS_COP.1/hash	FCS_COP.1/hash
FTP_TRP.1/Trusted Update	No dependencies	n/a

Table 6.14 Satisfaction of dependencies for additional SFRs

6.3.3 Satisfaction of SAR dependencies

SAR	Dependencies	Satisfied by
EAL4 package	(dependencies of EAL4 package are not reproduced here)	By construction, all dependencies are satisfied in a CC EAL package
ALC_FLR.3	No dependencies	n/a

AVA_VAN.5	ADV_ARC.1	ADV_ARC.1
	ADV_FSP.4	ADV_FSP.4
	ADV_TDS.3	ADV_TDS.3
	ADV_IMP.1	ADV_IMP.1
	AGD_OPE.1	AGD_OPE.1
	AGD_PRE.1	AGD_PRE.1
	ATE_DPT.1	ATE_DPT.1
		(all are included in EAL4 package)

Table 6.15 Satisfaction of dependencies for assurance requirements

6.3.4 Rationale for chosen security assurance requirements

The assurance level for this ST is EAL4 augmented by AVA_VAN.5 and ALC_FLR.3. This ST conforms to Protection Profiles [EN 419221-5] and [EN 419241-2]. Both PPs [EN 419221-5] and [EN 419241-2] require strict conformance of the ST claiming conformance to these PPs. The assurance level for the PPs above is EAL4 augmented by AVA_VAN.5. Additional SAR of this ST is ALC_FLR.3.

EAL4 allows a developer to attain a reasonably high assurance level without the need for highly specialized processes and practices. It is considered to be the highest level that could be applied to an existing product line without undue expense and complexity. As such, EAL4 is appropriate for commercial products that can be applied to moderate to high security functions. The TOE described in this ST is just such a product.

ALC_FLR.3 has been included in addition to EAL4 to cause the evaluation of the TOE's flaw remediation procedures which Trident users can rely on following the release of the TOE.

Augmentation results from the selection of AVA_VAN.5: All the dependencies of AVA_VAN.5 are satisfied by other assurance components in the EAL4 assurance package.

The TOE generates uses and manages the highly sensitive data in the form of secret keys, at least some of which may be used as signature creation data. The protection of these keys and associated security of their attributes and use in cryptographic operations can only be ensured by the TOE itself. While the TOE environment is intended to protect against physical attacks, a high level of protection against logical attacks (especially those that might be carried out remotely) is also necessary, and is therefore addressed by augmenting vulnerability analysis to deal with High attack potential.

7 TOE summary specification

To fulfill the Security Functional Requirements, the Trident comprises the following Security Functions (SFs):

- 1. User Roles and Authentication (SF_IA_CM and SF_IA_SAM)
- 2. Security management (SF_Management_CM and SF_Management_SAM)
- 3. Key Security (SF_Crypto_CM and SF_Crypto_SAM)
- 4. Access and information flow control (SF_Control_CM and SF_Control_SAM)

- 5. TSF data protection (SF_FPT_CM and SF_FPT_SAM)
- 6. Audit (SF_Audit_CM and SF_Audit_SAM)
- 7. Communication protection (SF_Comm_CM and SF_Comm_SAM)
- 8. Distributed structure (SF_Distributed_TOE)

In SF1-SF7 (named SF_*_CM) is related to the CM functionality, while the SF_*_SAM named SFs are related to the SAM functionality. SF8 details the special TOE capabilities based on its distributed structure.

7.1 Security Functionality

7.1.1 Roles, Authentication and Authorisation (SF_IA_CM and SF_IA_SAM)

SF_IA_CM

Roles

The CM maintains the Administrator, Key User, LCA and ECA roles, associating users with roles.

Application Note 36 from [EN 419221-5]:

The Local Client Application role represents an identifiable subject that communicates locally with the TOE, i.e. within the same hardware appliance.

The External Client Application role represents an identifiable subject that communicates remotely with the TOE over a secure channel. A TOE can support one or both types of Client Applications.

The Key User role represents a normal, unprivileged subject who can invoke operations on a key according to the other authorisation requirements for the key – this role may sometimes act through a client application.

Trident support both types of Client Applications. The Key User acts through one of the client applications.

(Related SFRs are the following: FMT_SMR.1/CM)

Authentication and Authorisation

The CM uses a common method for identification and authentication in case of each role:

a unique user identifier + (static password or/and TOTP secret).

Before using a secret key an authorisation or a re-authorisation is required.

The CM blocks the account/key after a predefined number of consecutive failed authentication/ authorisation attempts.

(FIA_UID.1/CM; FIA_UAU.1/CM; FIA_UAU.6/AKeyAuth; FIA_UAU.6/GenKeyAuth; FIA_AFL.1/CM_authentication; FIA_AFL.1/CM_authorisation)

SF_IA_SAM

Roles

The SAM maintains the Privileged User and Signer roles associating users with roles.

The SAM ensures that all user have only one role, consequently a signer can't be a privileged user.

(FMT_SMR.2/SAM)

Authentication

For the Privileged Users, the SAM uses the same identification and authentication method as the CM: a unique user identifier + (static password or/and TOTP).

For the Signer the SAM requires two different authentication factors, a password (as the knowledge-based factor) and a TOTP (as the possession-based factor).

The identification and authentication method is: a unique user identifier + static password + TOTP.

The SAM blocks the account after a predefined number of consecutive failed authentication attempts. When a signer account has been locked the SAM also suspends the usage of all signing keys of the Signer.

The SAM maintains accounts (with different security attributes) belonging to individual users.

(FIA_UID.2/SAM; FIA_UAU.1/SAM; FIA_UAU.5/Signer; FIA_UAU.5/Privileged User; FIA_AFL.1/SAM; FIA_ATD.1; FIA_USB.1)

7.1.2 Security management (SF_Management_CM and SF_Management_SAM)

SF_Management_CM

The Administrator is able to (*FMT_SMF.1/CM*):

- unblock a blocked user account or a blocked key (FMT MTD.1/Unblock),
- specify alternative initial value for the "Key Usage" security attribute, setting its value to "General" or to "Signing" (*FMT_MSA.3/Keys*)
- export and delete the local audit and Errorlog file (FMT MTD.1/AuditLog),
- backup and restore of the CM's TSF state (*FDP_ACC.1/CM_Backup*; *FDP_ACF.1/CM_Backup*).

The Key User is able to modify the following attributes of his/her key (*FMT_MSA.1/AKeys; FMT_MSA.1/GenKeys*):

- Authorisation Data (to be used for authorisation and re-authorisation of a key)
- Uprotected Flag (which indicates whether the his/her stored key is protected only with an infrastructural key, or additionally with his/her Authorisation Data.)
- Operational Flag (which indicates whether the key is in operational state.)

SF_Management_SAM

There are the following SAM management functions (*FMT_SMF.1/SAM*):

• Signer management

(FDP_ACC.1/Signer Creation, FDP_ACF.1/Signer Creation; FMT_MSA.1/Signer 1); FMT_MSA.3/Signer; FDP_ACC.1/Signer Maintenance; FDP_ACF.1/Signer Maintenance; FMT_MSA.1/ Signer 5),6); FMT_MSA.2)

• Privileged User management

(FDP_ACC.1/Privileged User Creation; FDP_ACF.1/Privileged User Creation; FMT_MSA.3/Privileged User; FMT_MSA.1/Privileged User; FMT_MSA.2)

• Configuration management

(FDP_ACC.1/SAM Maintenance; FDP_ACF.1/SAM Maintenance, FMT_MTD.1/SAM)

• Backup and restore functions (FDP_ACC.1/SAM Backup, FDP_ACF.1/SAM Backup)

7.1.3 Key Security (SF_Crypto_CM, SF_Crypto_SAM)

SF_Crypto_CM

This security function is related to the whole lifecycle of the keys:

• Key import

(FDP_IFF.1.2/KeyBasics 3,4,5; FD FTP_TRP.1/Admin; FAU_GEN.1.1/CM i, FCS_COP.1/key_derivation)

• Key generation (The CM generates different types of keys for its supported cryptographic operations.)

(FCS_CKM.1/RSA_d_key_gen; FCS_CKM.1/RSA_dtd_key_gen; FCS_CKM.1/RSA_mp_key_gen; FCS_CKM.1/RSA_nd_key_gen; FCS_CKM.1/EC_d_key_gen, FCS_CKM.1/EC_nd_key_gen,

FCS_CKM.1/AES_key_gen; FCS_CKM.1/3DES_key_gen; FCS_CKM.1/ARIA_key_gen; FCS_CKM.1/SEED_key_gen;

FCS_CKM.1/TOTP_shared secret; FCS_CKM.1/SPHINCS+_key_gen; FCS_CKM.1/TLS_key_gen; FCS_CKM.1/Kyber; FCS_CKM.2

FCS_RNG.1; FMT_MSA.3.1/Keys; FAU_GEN.1.1/CM e),g),t))

/ Key generation is based on random bit generation (FCS_RNG.1). The internal state of the RNG is seeded by an PTRNG. The different TOE models use different PTRNGs. (See 1.2 (TOE reference) and 1.4 (TOE description) for details.) /

- Key distribution (The CM perform Kyber Key-Encapsulation Mechanism.)
- Key restore from backup

(FDP_ACF.1.2/CM_Backup; FAU_GEN.1.1/CM k))

• Binding of a set of attributes to the key

(FMT_MSA.3/Keys; FDP_ACF.1.1/KeyUsage 2; FDP_ACF.1.2/KeyUsage 1; FMT_MSA.1/GenKeys; FMT_MSA.1/AKeys; FAU_GEN.1.1/CM j))

• Storage of the key (The CM protects the integrity of keys and their attributes. The CM protects the confidentiality of secret keys and their sensitive attributes.)

(FDP_SDI.2; FDP_IFF.1.5/KeyBasics 1,6; FAU_GEN.1.1/CM l))

• Key export (The CM provides a function to export non-Assigned secret keys)

(FDP_IFF.1.1/KeyBasics 3,4 FDP_IFF.1.2/KeyBasics 1,4,5; FDP_IFF.1.5/KeyBasics 2,3,4,6; FTP_TRP.1/Admin; FAU_GEN.1.1 i))

• Key usage (The CM supports different approved algorithms for different purposes identified in the Table 1.3.)

(FDP_ACF.1.1/KeyUsage 1,3; FDP_ACF.1.2/KeyUsage 2,3; FIA_UAU.6/AKeyAuth; FIA_UAU.6/GenKeyAuth; FDP_RIP.1; FIA_AFL.1/CM_authorisation; FMT_MTD.1/Unblock; FDP_IFF.1.2/KeyBasics 6; FCS_COP.1/RSA_d_digsig; FCS_COP.1/RSA_nd_digsig; FCS_COP.1/SPHINCS+_nd_digsig;FCS_COP.1/RSA_validate_digsig; FCS_COP.1/SPHINCS+_validate_digsig; FCS_COP.1/nd_ECDSA; FCS_COP.1/nd_Schnorr; FCS_COP.1/d_ECDSA; FCS_COP.1/nd_ECDH; FCS_COP.1/d_ECDH; FCS_COP.1/hash; FCS_COP.1/keyed-hash; FCS_COP.1/AES_enc_dec; FCS_COP.1/3DES_enc_dec; FCS_COP.1/ARIA_enc_dec; FCS_COP.1/SEED_enc_dec; FCS_COP.1/RSA_d_dec; FCS_COP.1/RSA_nd_dec; FCS_COP.1/RSA_nd_enc; FCS_COP.1/key_derivation; FCS_COP.1/TOTP_verification; FCS_COP.1/cmac operation; FAU_GEN.1.1/CM h), q))

- Key backup (The CM provides a function to backup secret keys.) (FDP ACF.1.2/CM Backup 1,3,4; FAU GEN.1.1 k))
- Key destruction (All secret keys and all authorisation data are zeroised (with physically overwriting) at the end of their lifecycle or after they have been deallocated.)

(FCS_CKM.4/CM; FDP_RIP.1.1; FAU_GEN.1.1/CMf))

SF_Crypto_SAM

The SAM does not perform cryptographic operations with Key User's key and does not delete Key User's key. The SAM invokes the CM with appropriate parameters whenever a cryptographic operation, a key generation or a key deletion is required.

FCS_CKM.1/invoke_CM:; FCS_COP.1/invoke_CM:*; FCS_CKM.4/SAM.* At the same time SAM performs non-distributed cryptographic operations with infrastructural keys.

FCS_CKM.1/SAM_*; FCS_COP.1/SAM_*.

7.1.4 Access and information flow control (SF_Control_CM and SF_Control_SAM)

SF_Control_CM

The CM enforces the following Security Function Policies:

• Key Basics (Import of secret keys are not allowed. Export of secret key is allowed only for non-Assigned keys with "Export Flag="yes". Public keys will always be exported with integrity protection of their key value and attributes. Unblocking access to a key will not allow any subject other than those authorised to access the key at the time when it was blocked. No subject will be allowed to access the plaintext value of any secret key directly or to access intermediate values in any operation that uses a secret key.)

(FDP_IFC.1/KeyBasics; FDP_IFF.1/KeyBasics)

• Key Usage (The "Uprotected Flag" and "Operational Flag" key attributes can be changed only by the Key User. The Authorisation Data can be changed only by the Key User. Only subjects with current authorisation for a specific secret key are allowed to carry out operations using the plaintext value of that key. Only cryptographic functions permitted by the secret key's Key Usage attribute shall be carried out using the secret key.)

(FDP_ACC.1/KeyUsage; FDP_ACF.1/KeyUsage)

• Backup (Only Administrator are able to perform the backup or restore function (restore function is under dual control). All backups are signed and encrypted. Consequently, any backup preserves their integrity and confidentiality.) (*FDP_ACC.1/CM_Backup; FDP_ACF.1/CM_Backup*)

SF_Control_SAM

The SAM enforces the following additional SFPs:

- Privileged User Creation (Only a Privileged User is able to create a new Privileged User's account) (*FDP_ACC.1/Privileged User Creation; FDP_ACF.1/Privileged User Creation*)
- Signer Creation (Only a Privileged User can carry out create a new Signers account) (FDP ACC.1/Signer Creation; FDP ACF.1/Signer Creation)
- Signer Maintenance (Only a Privileged User or the owner Signer is able to delete a key identifier and a public key from a Signer'account)

(FDP_ACC.1/Signer Maintenance; FDP_ACF.1/Signer Maintenance)

• Supply DTBS/R (Only an authorised Privileged User is able supply the R.DTBS/R on behalf of the Signer.)

(FDP ACC.1/Supply DTBS/R; FDP ACF.1/Supply DTBS/R)

• Signer Key Pair Generation (Only a Signer can carry out the NewKeyReq SAP command, requesting a new asymmetric key pair generation. Only a Privileged User can carry out the keygen CMAPI command generating a new asymmetric key pair and assigning it to a Signer's account.)

(FDP ACC.1/Signer Key Pair Generation; FDP ACF.1/Signer Key Pair Generation)

• Signer Key Pair Deletion (Only a Signer can carry out the NewKeyDel SAP command, requesting a key pair deletion. (FDP_ACC.1/Signer Key Pair Deletion; FDP_ACF.1/Signer Key Pair Deletion)Signing (Only a Signer can carry out the "ChKeyPWD" SAP command (which establishes or modifies the key Authorisation Data) and the "SAD" SAP command.)

(FDP_ACC.1/Signing; FDP_ACF.1/Signing)

• SAM Maintenance (Only a Privileged User can carry out the SAM Maintenance related commands, transmitting information to the SAM to manage roles and configuration.)

(FDP_ACC.1/SAM Maintenance; FDP_ACF.1/SAM Maintenance)

- Signer (The order of "Signer" related commands is regulated and controlled.) (FDP_IFC.1/Signer; FDP_IFF.1/Signer)
- Privileged User (The order of "Privileged User" related commands is regulated and controlled.) (FDP_IFC.1/Privileged User; FDP_IFF.1/Privileged User)

7.1.5 TSF data protection (SF_FPT_CM and SF_FPT_SAM)

SF_FPT_CM

The CM ensures the security of its TSF data, including the following:

- Self-tests, which demonstrate the correct operation of the TSF (*FPT_TST_EXT.1*)
- Secure failure, the capability to preserve a secure state when the different types of failures

occur (FPT_FLS.1),

• Tamper protection (tamper detecting *-FPT_PHP.1-* and tamper response *-FPT_PHP.3-* capability).

The different TOE models implement tamper response (FPT_PHP.3) differently. (Details can be found in [Trident-ARC].

SF_FPT_SAM

The SAM is implemented as a local application within the same physical boundary as the CM.

Consequently, the CM provides for the SAM the following security services:

- a tamper-resistant environment,
- demonstration of the correct operation of the TSF (with different self-tests),
- preservation a secure state in case of different types of failures.

Related SFR: ---

7.1.6 Audit (SF_Audit_CM and SF_Audit_SAM)

SF_Audit_CM

The CM audits all security related events. (FAU_GEN.1/CM)

Every audit record includes a reliable time stamp (date and time of the event), subject identity (if applicable), identifier of the related CM and a human readable descriptive string about the related event.

For audit events resulting from actions of identified users, the CM associates each auditable event with the identity of the user that caused the event. (*FAU_GEN.2/CM*)

The CM receives a reliable time source from its environment (FPT STM.1/CM)

The CM automatically transfers the blocks of audit records to an external audit server.

If the transfer of an audit block has failed, the CM temporarily accumulates audit blocks locally in an audit directory. Only the Administrator is able to export and delete the local audit file. (*FMT_MTD.1/AuditLog; FMT_SMF.1/CM 3*)

All audit blocks have a serial number and are signed with an infrastructural key, so the CM detects unauthorised modification (including deletion) to the stored audit records in the audit trail.

When local audit storage exhaustion is detected, the CM requires the local audit file to be successfully exported and deleted by the Administrator before allowing any other security related actions. (*FAU_STG.2*)

SF_Audit_SAM

The SAM audits all security related events. (FAU GEN.1/SAM)

Every audit record includes a reliable time stamp (date and time of the event), subject identity (if applicable), identifier of the related SAM and a human readable descriptive string about the related event. The audit records do not include any data which allow to retrieve sensitive data. For audit events resulting from actions of identified users, the SAM associates each auditable event with the identity of the user that caused the event. (*FAU GEN.2/SAM*)

The SAM receives a reliable time source from its environment. (*FPT_STM.1/SAM*)

The SAM invokes the CM to protect its audit records (from unauthorised modification, deletion and audit storage exhaustion).

7.1.7 Communication protection (SF_Comm_CM and SF_Comm_SAM)

SF_Comm_CM

The CM implements and enforces:

- a secure channel based on TLS protocol, for communication with ECAs (*FTP_TRP.1/External, FPT_ITT.1*)
- a secure channel based on TLS protocol, for communication with Administrator, through SSA (*FTP_TRP.1/Local, FPT_ITT.1*)
- a secure channel based on SSH protocol, for communication with Administrators, using the console command interface in the provided limited shell (*FTP_TRP.1/Admin, FPT_ITT.1*),
- a direct channel for communication with Administrators, using the console command interface with a physical keyboard (*FTP_TRP.1/Admin*),
- a secure channel based on TLS protocol, for internal communication among MPCAs (*FTP_TRP.1/External, FPT_ITT.1*),
- a secure channel based on SSH protocol, for communication with Administrators, using the console command interface in the provided limited shell (*FTP TRP.1/Trusted Update*),

SF_Comm_SAM

The SAM implements and enforces:

- a secure channel based on TLS protocol, for communication with Privileged Users, through the SSA (*FTP_TRP.1/SSA, FPT_ITT.1*),
- a secure channel based on SSH protocol, for communication with Privileged Users, using the console command interface in the provided limited shell (*FTP_ITC*),
- a secure channel based on the proprietary SAP protocol (*FTP_TRP.1/SIC, FPT_RPL.1; FDP_UCT.1; FDP_UIT.1*),
- a direct channel for communication with Privileged Users, using the console command interface with a physical keyboard (*FTP_ITC*).

7.1.8 Distributed structure (SF_Distributed_TOE)

In case of distributed configuration, the Trident consists of n (n=2, 3 or 4) separate TOE parts (MPCAs) to operate as a logical whole in order to fulfill the requirements of this Security Target.

This security function based on the distributed structure of the Trident ensures the following:

• Distributed cryptography

(FCS_CKM.1/RSA_d_key_gen; FCS_CKM.1/Invoke_CM:RSA_d_key_gen; FCS_COP.1/RSA_d_digsig; FCS_COP.1/Invoke_CM:_RSA_d_digsig; FCS_COP.1/Invoke_CM:_RSA_d_digsig; FCS_COP.1/RSA_d_dec)

- Secret sharing
 - (FCS_CKM.1/RSA_d_key_gen; FCS_COP.1/RSA_d_digsig; FCS_COP.1/RSA_d_dec)
- Consistency protection (*FPT_SSP.2, FPT_TRC.1, FPT_ITT.1*)
- Degraded fault tolerance (*FRU_FLT.1*)

7.1.9 High Availability structure (SF_HA_TOE)

In case of High Availability configuration, each primary (active) MPCA has a fully redundant secondary (passive) MPCA couple. The secondary MPCA is only brought online when its associated primary node fails.

This security function ensures the following:

• Limited fault tolerance (*FRU_FLT.2*)

7.1.10 Trusted Update (SF_Trusted Update)

The Trident provides an SSH communication path between itself and <u>remote</u> supplier (developer/manufacturer) for <u>trusted software/firmware update.</u>

This security function ensures the following:

- Trusted Update (*FPT_TUD_EXT.1*),
- Trusted path (*FTP_TRP.1/Trusted Update*),
- Management of security functions behaviour (*FMT_MOF.1/ManualUpdate*).

7.2 TOE summary specification rationale

This section shows that the TSF and assurance measures are appropriate to fulfill the TOE security requirements.

Each security functional requirement is implemented by at least one security function (with few exceptions, which are explained).

The mapping of SFRs and SFs is given in the 7.1 Table.

SFR	SF
CM functionality	
FAU_GEN.1/CM	SF_Audit_CM
FAU_GEN.2/CM	SF_Audit_CM
FAU_STG.2	SF_Audit_CM

SFR	SF	
FCS_CKM.1/RSA_d_key_gen	SF_Crypto_CM, SF_Distributed_TOE	
FCS_CKM.1/RSA_dtd_key_gen	SF_Crypto_CM, SF_Distributed_TOE	
FCS_CKM.1/RSA_mp_key_gen	SF_Crypto_CM, SF_Distributed_TOE	
FCS_CKM.1/RSA_nd_key_gen	SF_Crypto_CM	
FCS_CKM.1/EC_d_key_gen	SF_Crypto_CM, SF_Distributed_TOE	
FCS_CKM.1/EC_nd_key_gen	SF_Crypto_CM	
FCS_CKM.1/AES_key_gen	SF_Crypto_CM	
FCS_CKM.1/3DES_key_gen	SF_Crypto_CM	
FCS_CKM.1/ARIA_key_gen	SF_Crypto_CM	
FCS_CKM.1/SEED_key_gen	SF_Crypto_CM	
FCS_CKM.1/TLS_key_gen	SF_Crypto_CM	
FCS_CKM.1/TOTP_shared secret	SF_Crypto_CM	
FCS_CKM.1/SPHINCS+_key_gen	SF_Crypto_CM	
FCS_CKM.1/Kyber	SF_Crypto_CM	
FCS_CKM.2	SF_Crypto_CM	
FCS_CKM.4/CM	SF_Crypto_CM	
FCS_COP.1/RSA_d_digsig	SF_Crypto_CM, SF_Distributed_TOE	
FCS_COP.1/RSA_nd_digsig	SF_Crypto_CM	
FCS_COP.1/SPHINCS+_nd_digsig	SF_Crypto_CM	
FCS_COP.1/RSA_validate_digsig	SF_Crypto_CM	
FCS_COP.1/SPHINCS+_validate_digsig	SF_Crypto_CM	
FCS_COP.1/nd_ECDSA	SF_Crypto_CM	
FCS_COP.1/nd_Schnorr	SF_Crypto_CM	
FCS_COP.1/d_ECDSA	SF_Crypto_CM, SF_Distributed_TOE	
FCS_COP.1/nd_ECDH	SF_Crypto_CM	
FCS_COP.1/d_ECDH	SF_Crypto_CM, SF_Distributed_TOE	
FCS_COP.1/hash	SF_Crypto_CM	
FCS_COP.1/keyed-hash	SF_Crypto_CM	
FCS_COP.1/AES_enc_dec	SF_Crypto_CM	
FCS_COP.1/3DES_enc_dec	SF_Crypto_CM	
FCS_COP.1/ARIA_enc_dec	SF_Crypto_CM	
FCS_COP.1/SEED_enc_dec	SF_Crypto_CM	
FCS_COP.1/RSA_d_dec	SF_Crypto_CMSF_SF_Distributed_TOE	
FCS_COP.1/RSA_nd_dec	SF_Crypto_CM	
FCS_COP.1/RSA_nd_enc	SF_Crypto_CM	
FCS_COP.1/key_derivation	SF_Crypto_CM	
FCS_COP.1/TOTP_verification	SF_Crypto_CM	
FCS_COP.1/cmac operation	SF_Crypto_CM	
FCS_RNG.1	SF_Crypto_CM	

SFR	SF	
FDP_ACC.1/KeyUsage	SF_Control_CM	
FDP_ACC.1/CM_Backup	SF_Management_CM, SF_Control_CM	
FDP_ACF.1/KeyUsage	SF_Crypto_CM, SF_Control_CM,	
FDP_ACF.1/CM_Backup	SF_Management_CM, SF_Crypto_CM, SF_Control_CM	
FDP_IFC.1/KeyBasics	SF_Control_CM	
FDP_IFF.1/KeyBasics	SF_Crypto_CM, SF_Control_CM, SF	
FDP_SDI.2	SF_Crypto_CM	
FDP_RIP.1	SF_Crypto_CM	
FIA_AFL.1/CM_authentication	SF_IA_CM	
FIA_AFL.1/CM_authorisation	SF_IA_CM, SF_Crypto_CM	
FIA_UID.1/CM	SF_IA_CM	
FIA_UAU.1/CM	SF_IA_CM	
FIA_UAU.6/AKeyAuth	SF_IA_CM, SF_Crypto_CM	
FIA_UAU.6/GenKeyAuth	SF_IA_CM, SF_Crypto_CM	
FMT_MSA.1/GenKeys	SF_Management_CM, SF_Crypto_CM	
FMT_MSA.1/AKeys	SF_Management_CM, SF_Crypto_CM	
FMT_MSA.3/Keys	SF_Management_CM, SF_Crypto_CM	
FMT_MTD.1/Unblock	SF_Management_CM, SF_Crypto_CM	
FMT_MTD.1/AuditLog	SF_Management_CM, SF_Audit_CM	
FMT_SMF.1/CM	SF_Management_CM, SF_Audit_CM	
FMT_SMR.1/CM	SF_IA_CM	
FPT_STM.1/CM	SF_Audit_CM	
FPT_FLS.1	SF_FPT_CM	
FPT_PHP.1	SF_FPT_CM	
FPT_PHP.3	SF_FPT_CM	
FPT_TST_EXT.1	SF_FPT_CM	
FTP_TRP.1/Local	SF_Comm_CM	
FTP_TRP.1/Admin	SF_Comm_CM, SF_Crypto_CM	
FTP_TRP.1/External	SF_Comm_CM	
SAM functionality		
FAU_GEN.1/SAM	SF_Audit_SAM	
FAU_GEN.2/SAM	SF_Audit_SAM	

SFR	SF
FCS_CKM.1/invoke_CM:RSA_d_key_gen	SF_Crypto_SAM, SF_Distributed_TOE
FCS_CKM.1/invoke_CM:RSA_dtd_key_gen	SF_Crypto_SAM, SF_Distributed_TOE
FCS_CKM.1/invoke_CM:RSA_mp_key_gen	SF_Crypto_SAM, SF_Distributed_TOE
FCS_CKM.1/invoke_CM:EC_nd_key_gen	SF_Crypto_SAM
FCS_CKM.1/invoke_CM:EC_d_key_gen	SF_Crypto_SAM, SF_Distributed_TOE
FCS_CKM.1/invoke_CM:TOTP_shared_secret	SF_Crypto_SAM
FCS_CKM.1/invoke_CM:SPHINCS+_key_gen	SF_Crypto_SAM
FCS_CKM.4/SAM	SF_Crypto_SAM
FCS_COP.1/invoke_CM:RSA_d_digsig	SF_Crypto_SAM, SF_Distributed_TOE
FCS_COP.1/invoke_CM:RSA_nd_digsig	SF_Crypto_SAM
FCS_COP.1/invoke_CM:SPHINCS+_nd_digsig	SF_Crypto_SAM
FCS_COP.1/SAM_RSA_validate_digsig	SF_Crypto_SAM
FCS_COP.1/invoke_CM:SPHINCS+_validate_digsig	SF_Crypto_SAM
FCS_COP.1/invoke_CM:nd_ECDSA,	SF_Crypto_SAM
FCS_COP.1/invoke_CM:nd_Schnorr	SF_Crypto_SAM
FCS_COP.1/SAM_hash	SF_Crypto_SAM
FCS_COP.1/SAM_key_derivation	SF_Crypto_SAM
FCS_COP.1/SAM_TOTP_verification	SF_Crypto_SAM
FDP_ACC.1/Privileged User Creation	SF_Management_SAM, SF_Control_SAM
FDP_ACC.1/Signer Creation	SF_Management_SAM, SF_Control_SAM
FDP_ACC.1/Signer Key Pair Generation	SF_Control_SAM
FDP_ACC.1/Signer Maintenance	SF_Management_SAM, SF_Control_SAM
FDP_ACC.1/Supply DTBS/R	SF_Control_SAM
FDP_ACC.1/Signing	SF_Control_SAM
FDP_ACC.1/SAM Maintenance	SF_Management_SAM, SF_Control_SAM
FDP_ACC.1/SAM Backup	SF_Management_SAM
FDP_ACF.1/Privileged User Creation	SF_Management_SAM, SF_Control_SAM
FDP_ACF.1/Signer Creation	SF_Management_SAM, SF_Control_SAM
FDP_ACF.1/Signer Key Pair Generation	SF_Control_SAM
FDP_ACF.1/Signer Maintenance	SF_Management_SAM, SF_Control_SAM
FDP_ACF.1/Supply DTBS/R	SF_Control_SAM
FDP_ACF.1/Signing	SF_Control_SAM
FDP_ACF.1/SAM Maintenance	SF_Management_SAM, SF_Control_SAM
FDP_ACF.1/SAM Backup	SF_Management_SAM
FDP_IFC.1/Signer	SF_Control_SAM
FDP_IFC.1/Privileged User	SF_Control_SAM
FDP_IFF.1/Signer	SF_Control_SAM
FDP_IFF.1/Privileged User	SF_Control_SAM

SFR	SF
FDP_ETC.2/Signer	540
FDP_ETC.2/Privileged User	541
FDP_ITC.2/Signer	542
FDP_ITC.2/Privileged User	543
FDP_UCT.1	SF_Comm_SAM
FDP_UIT.1	SF_Comm_SAM
FIA_AFL.1/SAM	SF_IA_SAM
FIA_UID.2/SAM	SF_IA_SAM
FIA_UAU.1/SAM	SF_IA_SAM
FIA_UAU.5/Signer	SF_IA_SAM
FIA_UAU.5/Privileged User	SF_IA_SAM
FIA_ATD.1	SF_IA_SAM
FIA_USB.1	SF_IA_SAM
FMT_MSA.1/Signer	SF_Management_SAM,
FMT_MSA.1/Privileged User	SF_Management_SAM
FMT_MSA.2	SF_Management_SAM
FMT_MSA.3/Signer	SF_Management_SAM
FMT_MSA.3/Privileged User	SF_Management_SAM
FMT_MTD.1/SAM	SF_Management_SAM
FMT_SMF.1/SAM	SF_Management_SAM
FMT_SMR.2/SAM	SF_IA_SAM
FPT_STM.1/SAM	SF_Audit_SAM
FPT_RPL.1	SF_Comm_SAM
FPT_TDC.1	544
FTP_TRP.1/SSA	SF_Comm_SAM
FTP_TRP.1/SIC	SF_Comm_SAM
FTP_ITC.1/CM	SF_Comm_SAM

⁵⁴⁰ Since the drQSCD does not export user data then FDP_ETC.2/Signer is trivially satisfied.

⁵⁴¹ Since the drQSCD does not export user data then FDP_ETC.2/Privileged User is trivially satisfied.

⁵⁴² Since the drQSCD does not import user data then FDP_ITC.2/Signer is trivially satisfied.

⁵⁴³ Since the drQSCD does not import user data then FDP_ITC.2/Privileged User is trivially satisfied.

⁵⁴⁴ Since the drQSCD does not store data outside its physical boundary, then FPT_TDC.1 is trivially satisfied.

SFR	SF
functionality of the distributed structure	
FPT_TRC.1	SF_Distributed_TOE
FPT_SSP.2	SF_Distributed_TOE
FPT_ITT.1	SF_Comm_CM, SF_Comm_SAM, SF_Distributed_TOE
FRU_FLT.1	SF_Distributed_TOE
functionality of the High Availability structure	
FRU_FLT.2	SF_HA_TOE
functionality for the trusted update	
FPT_TUD_EXT.1	SF_Trusted_Update
FTP_TRP.1/Trusted Update	SF_Trusted_Update
FMT_MOF.1/ManualUpdate	SF_Trusted_Update

Table 7.1 Mapping of SFRs and SFs

8 References and Acronyms

8.1 References

[AIS31]	BSI AIS 20 / AIS 31: Functionality classes for random number generators, Version 2.0
[ANSI X9.52]	American National Standard for Financial Services X9.52-1998: "Triple Data Encryption Algorithm Modes of Operation." American Bankers Association, Washington, D.C., July 29, 1998.
[Assurance]	COMMISSION IMPLEMENTING REGULATION (EU) 2015/1502 of 8 September 2015 on setting out minimum technical specifications and procedures for assurance levels for electronic identification means pursuant to Article 8(3) of Regulation (EU) No 910/2014 of the European Parliament and of the Council on electronic identification and trust services for electronic transactions in the internal market
[Balloon]	Balloon Hashing: A Memory-Hard Function Providing Provable Protection Against Sequential Attacks, Dan Boneh1, Henry Corrigan-Gibbs1, and Stuart Schechter, ePrint, 2016.
[CC1]	Common Criteria for Information Technology Security Evaluation, Part 1: Introduction and General Model, Version 3.1, Revision 5, April 2017 CCMB-2017-04-001
[CC2]	Common Criteria for Information Technology Security Evaluation, Part 2: Security Functional Requirements, Version 3.1, Revision 5, April 2017,

	CCMB-2017-04-002
[CC3]	Common Criteria for Information Technology Security Evaluation, Part 3: Security Assurance Requirements, Version 3.1, Revision 5, April 2017, CCMB-2017-04-003
[Trident-ARC]	Security Architecture Description – Trident, the distributed remote Qualified Signature Creation Device, Version 2.2, 16 January 2024
[Trident-TDS]	TOE Design Documentation – Trident, the distributed remote Qualified Signature Creation Device, Version 2.2, 16 January 2024
[Trident-ADMG]	Trident Administrators' Guide – CM and SAM, Version 2.4, 2 October 2023
[Trident-DEVG]	Trident Developers' Guide – CMAPI and SAP, Version 2.4, 12 June 2023
[cPP ND]	collaborative Protection Profile for Network Devices - Version 2.1, 24- September-2018
[EN 419221-5]	Protection Profiles for Trust Service Provider Cryptographic Modules - Part 5: Cryptographic Module for Trust Services, EN 419221-5:2018, May 2018
[EN 419241-1]	Trustworthy Systems Supporting Server Signing - Part 1: General System Security Requirements, EN 419241-1:2018, July 2018
[EN 419241-2]	Trustworthy Systems Supporting Server Signing - Part 2: Protection Profile for QSCD for Server Signing, EN 419241-2:2019, February 2019
[eIDAS]	REGULATION (EU) No 910/2014 OF THE EUROPEAN PARLIAMENT AND OF THE COUNCIL of 23 July 2014 on electronic identification and trust services for electronic transactions in the internal market and repealing Directive 1999/93/EC
[Imp_Regulation]	COMMISSION IMPLEMENTING REGULATION (EU) 2015/1502 of 8 September 2015 on setting out minimum technical specifications and procedures for assurance levels for electronic identification means pursuant to Article 8(3) of Regulation (EU) No 910/2014 of the European Parliament and of the Council on electronic identification and trust services for electronic transactions in the internal market
[EN 319401]	Electronic Signatures and Infrastructures (ESI); General Policy Requirements for Trust Service Providers
[EN 319411-1]	Electronic Signatures and Infrastructures (ESI); Policy and security requirements for Trust Service Providers issuing certificates; Part 1: General requirements
[EN 319411-2]	Electronic Signatures and Infrastructures (ESI); Policy and security requirements for Trust Service Providers issuing certificates; Part 2: Requirements for trust service providers issuing EU qualified certificates
[ISO19790]	ISO/IEC 19790:2012 Information technology - Security techniques - Security requirements for cryptographic modules 2015-10-01
[NIST IR 8413]	NIST IR 8413 Third Round Status Report of the NIST Post-Quantum

	Cryptography Standardization Process, July 2022
[TS 119312]	ETSI TS 119312 Electronic Signatures and Infrastructures (ESI); Cryptographic Suites Version 1.4.2 Feb 2022
[SPHINCS+]	Daniel J. Bernstein, Andreas Hülsing, Stefan Kölbl: The SPHINCS+ Signature Framework, September 23, 2019, https://sphincs.org/data/sphincs+- paper.pdf
[Kyber]	Roberto Avanzi, Joppe Bos, Léo Ducas, Eike Kiltz, Tancrède Lepoint, Vadim Lyubashevsky, John M. Schanck, Peter Schwabe, Gregor Seiler, Damien Stehlé: CRYSTALS-Kyber, Algorithm Specifications And Supporting Documentation (version 3.02), August 4, 2021, https://pq- crystals.org/kyber/data/kyber-specification-round3-20210804.pdf
[PKCS#1]	RSA Laboratories, PKCS #1: RSA Encryption Standard, Version v2.2
[PKCS#5]	RSA Laboratories - PKCS #5: Password-based Cryptographic Standard, Version 2.1
[PKCS#7]	RSA Laboratories - PKCS #7: Cryptographic Message Syntax Standard, Version 1.5
[PKCS#10]	RSA Laboratories - PKCS #10: Certification Request Syntax Standard, Version 1.7
[PKCS#11]	RSA Laboratories, PKCS #11: Cryptographic Token Interface Standard, Version v2.30
[FIPS 140-2]	FIPS PUB 140-2: Security Requirements for Cryptographic Modules, May 25, 2001
[FIPS 140-3]	FIPS PUB 140-3: Security Requirements for Cryptographic Modules, March 22, 2019
[FIPS 180-4]	FIPS PUB 180-4: Secure Hash Standard (SHS), August 2015
[FIPS 186-5]	FIPS PUB 186-5: Digital Signature Standard (DSS), February 2023
[FIPS 197]	FIPS PUB 197: Advanced Encryption Standard (AES), November 26, 2001
[FIPS 198-1]	FIPS PUB 198-1: The Keyed-Hash Message Authentication Code (HMAC), July, 2008
[FIPS 202]	FIPS PUB 202: SHA-3 Standard: Permutation-Based Hash and Extendable- Output Functions, August, 2015
[RFC 2104]	RFC 2104 - HMAC: Keyed-Hashing for Message Authentication
[RFC 2797]	Certificate Management Messages over CMS
[RFC4226]	RFC 4226 - HOTP: An HMAC-Based One-Time Password Algorithm
[RFC 4269]	RFC 4269 - The SEED Encryption Algorithm
[RFC4492]	RFC 4492 - Elliptic Curve Cryptography (ECC) Cipher Suites for Transport Layer Security (TLS)
[RFC4493]	RFC 4493 - The AES-CMAC Algorithm
[RFC 5208]	RFC 5208 - Public-Key Cryptography Standards (PKCS) #8:

	Private-Key Information Syntax Specification Version 1.2
[RFC 5246]	RFC 5246 - The Transport Layer Security (TLS) Protocol, Version 1.2
[RFC 5639]	RFC 5639 - Elliptic Curve Cryptography (ECC) Brainpool Standard Curves and Curve Generation
[RFC 5794]	RFC 5794 - A Description of the ARIA Encryption Algorithm
[RFC 5869]	RFC 5869 - HMAC-based Extract-and-Expand Key Derivation Function (HKDF)
[RFC 6238]	RFC 6238 - TOTP: Time-Based One-Time Password Algorithm
[RFC 7515]	RFC 7515 -JSON Web Signature (JWS)
[RFC 7518]	RFC 7518 -JSON Web Algorithms (JWA)
[RFC 7519]	RFC 7519 -JSON Web Token (JWT)
[Schnorr]	C. P. Schnorr: Efficient identification and signatures for smart cards, CRYPTO 1989: Advances in Cryptology — CRYPTO' 89 Proceedings pp 239-252
[Silverman]	R. D. Silverman: A Cost-Based Security Analysis of Symmetric and Asymmetric Key Lengths, RSA Laboratories Bulletin No. 13, April 2000
[SEC 2]	Standards for Efficient Cryptography - SEC 2: Recommended Elliptic Curve Domain Parameters (January 27, 2010, Version 2.0)
[SOGIS]	SOG-IS, SOG-IS Crypto Evaluation Scheme, Agreed Cryptographic Mechanisms, version 1.3, March 2023
[SP800-38A]	NIST Special Publication 800-38A: Recommendation for Block Edition Cipher Modes of Operation, December 2001
[SP800-38B]	NIST Special Publication 800-38B: Recommendation for Block Cipher Modes of Operation: The CMAC Mode for Authentication, May 2005
[SP800-56A]	NIST Special Publication 800-56A rev3: Recommendation for Pair-Wise Key Establishment Schemes Using Discrete Logarithm Cryptography (Revised), 2018
[SP800-57]	NIST Special Publication 800-57 Part 1 Revision 5: Recommendation for for Key Management: Part 1 – General, 2020
[SP800-90Ar1]	NIST Special Publication 800-90A: Recommendation for Random Number Generation Using Deterministic Random Bit Generators, June 2015
[X9.62]	AMERICAN NATIONAL STANDARD X9.62-1998 - Public Key Cryptography For The Financial Services Industry: The Elliptic Curve Digital Signature Algorithm (ECDSA)

8.2 Acronyms

AC	Access Control
ANSI	American National Standards Institute
API	Application Programming Interface
CA	Certificate Authority
CC	Common Criteria
CFB	Cipher Feedback Mode
CGA	Certificate Generation Application
СМ	Cryptographic Module
CMbr	Cryptographic Module Bridge
CMC	Certificate Management protocol using CMS
CMS	Cryptographic Message Syntax
CSR	Certification Signing Request
DRNG	Deterministic RNG
DTBS	Data To Be Signed
DTBS/R	Data To Be Signed or its unique representation
EAL	Evaluation Assurance Level
ECA	External Client Application
ECC	Elliptic-curve Cryptography
ECDH	Elliptic-curve Diffie–Hellman
ECDSA	Elliptic-curve Digital Signature Algorithm
EN	European Standard
ETSI	European Telecommunications Standards Institute
FIPS	Federal Information Processing Standard
FORS	Forest of Random Subsets
GF	Galois Field
HA	High Availability
HMAC	Hashed-based Message Authentication Code
НОТР	HMAC-Based One-Time Password (Algorithm)
IEC	International Electrotechnical Commission
IFC	Information Flow Control
ISO	International Organization for Standardization
IT	Information Technology
JWA	Json Web Algorithms

JWS	Json Web Signature
JWT	Json Web Token
KEM	Key-Encapsulation Mechanism
KU	Key User
LCA	Local Client Application
MAC	Message Authentication Code
MPC	Multi-Party Computation
MPCA	Multi-Party Cryptographic Appliance
MPCM	Multi-Party Cryptographic Module
MPCMd	Multi-Party Cryptographic Module daemon
OS	Operating System
OSP	Organizational Security Policy
PKCS	Public-Key Cryptography Standards
PP	Protection Profile
PTRNG	Physical true RNG
PRF	Pseudorandom Function
QSCD	Qualified Electronic Signature (or Electronic Seal) creation device
RAD	Reference Authentication Data
RFC	Request for Comments
RNG	Random Number Generator
RSA	Rivest, Shamir and Adleman cryptosystem
SAD	Signature Activation Data
SAM	Signature Activation Module
SAP	Signature Activation Protocol
SAR	Security Assurance Requirement
SCA	Signature Creation Application
SCAL	Sole Control Assurance Level
SCD	Signature Creation Data (private cryptographic key stored in the QSCD)
SF	Security Function
SFP	Security Function Policy
SFR	Security Functional Requirement
SIC	Signer's Interaction Component
SO	Security Objective
SOGIS	Senior Officials Group Information Systems Security

SSA	Server Signing Application
ST	Security Target
SVD	Signature Verification Data (public cryptographic key)
TDM	Tamper Detecting Module
TLS	Transport Layer Security
TOE	Target of Evaluation
ТОТР	Time-Based One-Time Password (Algorithm)
TSC	TSF Scope of Control
TSF	TOE Security Functionality
TSP	TOE Security Policy
TSP	Trust Service Provider
TW4S	Trustworthy System Supporting Server Signing
VAD	Verification Authentication Data
WOTS+	Winternitz One-Time Signature Plus