

# IFX\_CCI\_000068h/80h G12 with optional CryptoSuite

# **Security Target Lite**

### Release

### About this document

#### Scope and purpose

This document is the Security Target for the Infineon IFX\_CCI\_000068h/80h G12 security controllers.

#### Intended audience

Composite product developers, Common Criteria Evaluators and Certifiers.

Table of contents



# Table of contents

Table	e of contents	2
List o	of figures	4
	of tables	
1	Introduction (ASE_INT)	
1.1	ST reference	
1.1	TOE reference	
1.2	TOE overview	
1.3.1		
1.3.2	8	
1.4	TOE description	
1.4.1		
1.4.1.	I	
1.4.1.		
1.4.1.		
1.4.2		
1.4.3	Logical scope	
1.4.3.		
1.4.4	TOE delivery	11
1.4.5	Production sites	12
1.4.6	Configurations	12
1.4.7	Initialisation with embedded software	
2	Conformance (ASE_CCL)	
2.1	Conformance claims	
2.1.1	PP claims	14
2.1.2	Package claims	14
2.2	Conformance rationale	14
3	Security Problem Definition (ASE_SPD)	
3.1	Threats	
3.1.1	Threats from PP0084	
3.1.2	Threats defined in this ST	
3.2	Organizational security policies	15
3.2.1	Organizational security policies from PP0084	15
3.2.2	Organizational security policies defined in this ST	15
3.3	Assumptions	
3.3.1	I L J	
3.3.2	Assumptions defined in this ST	16
4	Security Objectives (ASE_OBJ)	17
4.1	Security objectives for the TOE	
4.1.1	Security objectives for the TOE defined in PP0084	
4.1.2	Security objectives for the TOE defined in this ST	17
4.2	Security objectives for the operational environment (OE)	
4.2.1	OEs defined in [PP0084]	
4.2.2	OEs defined in this ST	
4.3	Security objectives rationale	
5	Extended Components Definition (ASE_ECD)	
5.1	Extended components defined in [PP0084]	
5.2	Extended components defined in this ST	19
6	Security Requirements (ASE_REQ)	20
6.1	Security functional requirements	

### Table of contents



6.1.1	Hardware random number generators	20
6.1.2	Cryptographic services implemented in hardware	
6.1.3	Cryptographic algorithms implemented with MISE	
6.1.4	TSF testing	
6.1.5	Malfunctions	23
6.1.6	Abuse of Functionality	23
6.1.7	Physical Manipulation and Probing	23
6.1.8	Leakage	
6.1.9	Application Firewall	24
6.1.9.1	1 Policy definition	25
6.1.9.2	2 SFRs	
6.1.10	Authentication of the Security IC	
6.1.11	•	
6.1.11		
6.1.12		
6.1.12		
6.1.12	.2 FFC	
6.1.12		
6.1.12	.4 ECC	
6.1.12		
6.1.12	.6 Random	
6.2	Security assurance requirements	
6.2.1	Security Policy Model (SPM) details	
6.3	Security requirements rationale	
6.3.1	Rationale for the Security Functional Requirements	
6.3.1.1	Additional SFRs related to 0.Firewall	
6.3.1.2	2 Additional SFRs related to 0.Ctrl_Auth_Loader	
6.3.1.3	Additional SFRs related to 0.Phys-Manipulation	
6.3.1.4	Additional SFRs related to 0.AES	
6.3.1.5	5 Additional SFRs related to 0.AES-CMAC	
6.3.1.6	6 Additional SFRs related to 0.FFC	45
6.3.1.7	7 Additional SFRs related to O.RSA	
6.3.1.8	3 Additional SFRs related to 0.ECC	45
6.3.1.9	Additional SFRs related to 0.Hash	45
6.3.1.1	10 Additional SFRs related to 0.RND	45
6.3.1.1		
6.3.2	Dependencies of Security Functional Requirements	45
6.3.3	Rationale of the Assurance Requirements	47
7	TOE Summary Specification (ASE_TSS)	
7.1	SF_DPM: Device Phase Management	
7.2	SF_PS: Protection against Snooping	
7.3	SF_PMA: Protection against Modifying Attacks	
7.4	SF_PLA: Protection against Logical Attacks	
7.5	SF_HC: Hardware provided cryptography	
7.6	SF_CS: CryptoSuite Services	
8	Hash values of libraries	
	Cryptographic Table	
	yms	
Refere	ences	56
Revisi	on history	58

List of figures



# List of figures

Figure 1	TOE hardware	7

# List of tables

Table 1	Hardware/Firmware components	9
Table 2	Libraries	
Table 3	User guidance	9
Table 4	Forms of delivery	11
Table 5	TOE configuration options	12
Table 6	Order Options to initialize the TOE with customer software	12
Table 7	Threats from [PP0084]	15
Table 8	Organisational Security Policies from [PP0084]	15
Table 9	Memory region-based access control.	
Table 10	Assumptions from [PP0084]	16
Table 11	Security objectives for the TOE from [PP0084]	
Table 12	Security Objectives for the TOE	.17
Table 13	Security objectives for the operational environment from [PP0084]	18
Table 14	FCS_RNG.1/TRNG	20
Table 15	FCS_COP.1/AES	21
Table 16	FCS_CKM.4	21
Table 17	FCS_COP.1/SHA2	21
Table 18	FCS_COP.1/ASCON	22
Table 19	TSF testing	22
Table 20	FAU_SAS.1	23
Table 21	FDP_SDC.1	24
Table 22	FDP_SDI.2	24
Table 23	FDP_ACC.2/AF	27
Table 24	FDP_ACF.1/AF	27
Table 25	FMT_MSA.3/AF	28
Table 26	FMT_MSA.1/AF/S	28
Table 27	FMT_MSA.1/AF/NS	28
Table 28	FMT_SMF.1/AF	29
Table 29	FMT_SMR.1/AF	29
Table 30	FIA_API.1	29
Table 31	FMT_LIM.1/Loader	30
Table 32	FMT_LIM.2/Loader	30
Table 33	FTP_ITC.1	30
Table 34	FDP_ACC.1/Loader	31
Table 35	FDP_ACF.1/Loader	31
Table 36	FMT_MTD.1/Loader	32
Table 37	FMT_SMR.1/Loader	32
Table 38	FMT_SMF.1/Loader	32
Table 39	FIA_UID.2/Loader	33
Table 40	FCS_COP.1/CS/AES/ <iter></iter>	33
Table 41	Cryptographic table for FCS_COP.1/CS/AES/ <iter></iter>	33
Table 42	FCS_CKM.4/CS/AES	
Table 43	FCS_COP.1/CS/FFC/ <iter></iter>	34
Table 44	Cryptographic table for FCS_COP.1/CS/FFC/ <iter></iter>	34
Table 45	FCS_COP.1/CS/RSA/ <iter></iter>	
Table 46	Cryptographic table for FCS_COP.1/CS/RSA/ <iter></iter>	35



### List of tables

Table 47	FCS_CKM.1/CS/RSA/ <iter></iter>	35
Table 48	FCS_CKM.1/CS/RSA/ <iter> Cryptographic table for FCS_CKM.1/CS/RSA/<iter> FCS_COP.1/CS/ECC/<iter></iter></iter></iter>	35
Table 49	FCS_COP.1/CS/ECC/ <iter></iter>	36
Table 50	Cryptographic table for FCS_COP.1/CS/ECC/ <iter> Certified elliptic curves</iter>	36
Table 51	Certified elliptic curves	37
Table 52	FCS_CKM.1/CS/ECC	37
Table 53	FCS_COP.1/CS/Hash/ <iter></iter>	38
Table 54	Cryptographic table for FCS_COP.1/CS/Hash/ <iter></iter>	38
Table 55	FCS_RNG.1/CS/PTG2 FCS_RNG.1/CS/PTG3 FCS_RNG.1/CS/DRG3 FCS_RNG.1/CS/DRG4 SAR list and refinements	38
Table 56	FCS_RNG.1/CS/PTG3	39
Table 57	FCS_RNG.1/CS/DRG3	40
Table 58	FCS_RNG.1/CS/DRG4	41
Table 59	SAR list and refinements	42
Table 60	SFRS excluded from SPM	43
Table 61	Rationale for SFRs related to O.Firewall	43
Table 62	Rationale for additional SFRs related to 0.Ctrl_Auth_Loader	44
Table 63	Dependencies of SFRs	45
Table 64	TOE Security Features	48
Table 65	SHA256 hash values	52
Table 66	Dependencies of SFRs TOE Security Features SHA256 hash values Cryptographic table	54



# 1 Introduction (ASE\_INT)

### 1.1 ST reference

The ST has the title IFX\_CCI\_000068h/80h G12 Security Target Lite with optional CryptoSuite, Rev. 1.4.4 and is dated 2024-02-26.

### **1.2 TOE reference**

The full TOE name is:

IFX\_CCI\_000068h, IFX\_CCI\_000080h design step G12 with firmware version 80.505.04.1, optional CryptoSuite version 04.05.007, optional HSL version 04.05.0040, optional UMSLC version 02.01.0040, optional NRG<sup>™</sup> version 06.10.0002, optional Ascon-128 MISE version 1.1.2, optional SHA256 MISE version 1.1.1 and user guidance documents

The TOE is identified by the components as described in the physical scope, chapter 1.4.2.

- The Hardware version, design step and Firmware version can be read out form the chip by the Generic Chip Identification Mode (GCIM). The procedure how to read that data is described in the Programmers Reference Manual.
- The correct library versions can be verified by the corresponding hash values as defined in chapter 8.

### 1.3 TOE overview

### **1.3.1** TOE definition and usage

The TOE consists of a smart card IC (Security Controller), firmware and user guidance meeting high requirements in terms of performance and security. The TOE is designed by Infineon Technologies AG and is intended to be used in smart cards for security-relevant applications and as developing platform for smart card operating systems according to the life cycle model from [PP0084]. The TOE is the platform for the Embedded Software but the Embedded Software itself is not part of the TOE. The TOE does not require any non-TOE hardware/software.

### 1.3.2 TOE major security features

- Dual CPU in lockstep mode to detect integrity errors during processing
- Memory integrity protection
- Memory encryption
- Bus masking for security peripherals
- Hardware True RNG
- Symmetric coprocessor for AES encryption and decryption
- Coprocessor to accelerate long integer and modular arithmetic operations for asymmetric cryptography. It relies on the embedded software to implement securely cryptographic algorithms.
- Global alarm system with security life control
- Tearing safe NVM write
- Armv8-M compliant MPU and SAU
- Robust set of sensors and detectors



#### Introduction (ASE\_INT)

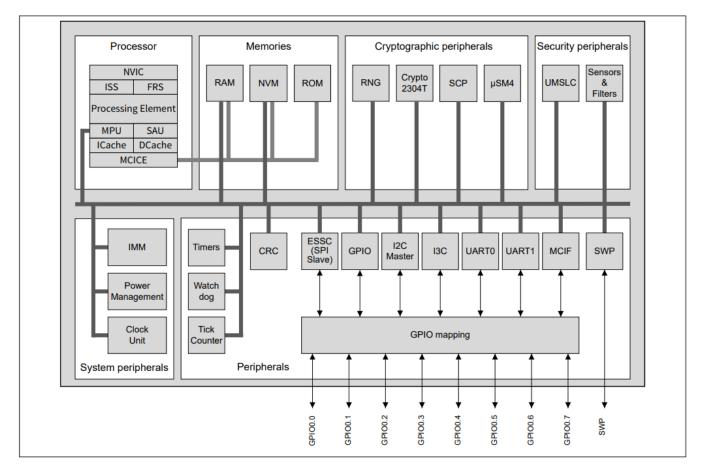
- Redundant alarm propagation and system deactivation principle
- Peripheral access control
- Leakage control of data dependent code execution
- Device phase management
- The optional CryptoSuite provides hardened cryptographic functions for AES, RSA, ECC, finite field DH, Hash functions and deterministic random number generators.
- The MISE provides masked and side-channel hardened arithmetical and logical CPU instructions.
- Instruction Stream Signature (ISS) coprocessor. The ISS can optionally be used to protect the CPU instruction flow. The hardware-based integrity protection concept of the TOE already provides a very effective program flow protection, such that the ISS is actually not needed. The ISS can nevertheless be used for compatibility reasons or as a very conservative additional countermeasure.
- 1.4 TOE description

### 1.4.1 TOE components

### 1.4.1.1 TOE hardware

Figure 1 shows schematically the TOE hardware.

#### Figure 1 TOE hardware



The TOE hardware consists of the following blocks:

- Processor
  - CPU according to Armv8-M mainline architecture.

İnfineon

#### Introduction (ASE\_INT)

- Armv8-M compatible NVIC controller
- Armv8-M compatible Memory Protection Unit (MPU) with 8 regions
- Armv8-M compatible Security Attribution Unit (SAU) with 8 regions
- Instruction Stream Signature (ISS) coprocessor
- Fast Random Source (FRS) nonce generator coprocessor
- EDC protected caches for memory access and instruction fetch
- MCICE provides encryption and EDC protection for RAM, ROM and NVM
- Memories
  - encrypted and EDC protected ROM
  - encrypted and EDC protected RAM
  - encrypted and EDC protected NVM
- Peripherals
  - Timers
  - Watchdog
  - Tick counter
  - CRC accelerator
- System peripherals
  - Clock unit
  - Interface Management Module (IMM)
  - Power Management
  - System Peripheral Access Unit (SPAU) to manage access to peripherals.
- Cryptographic peripherals
  - RNG according to class PTG.2 of [AIS 31]
  - Crypto2304T coprocessor for long modular integer arithmetic
  - SCP for secure AES computation
  - $\mu$ SM4 accelerator for SM4 cryptographic algorithm.
- Security peripherals
  - UMSLC
  - Sensors
- I/O Interfaces
  - UART for ISO 7816-3
  - I3C slave which can also be used as I2C slave
  - I2C master
  - SPI slave
  - SWP slave
  - Miller interface
  - GPIO ports

The TOE has a global alarm system that puts the TOE into a secure state after tamper detection.

### 1.4.1.2 Firmware

The TOE Firmware consists of the Boot software, which provides secure start-up and contains the Flash Loader code.





Introduction (ASE\_INT)

### 1.4.1.3 Libraries

The TOE can be ordered with the following libraries to support the security coding of embedded software:

- UMSLC library to test the chips sensors
- HSL library to provide tearing safe write for the NVM

The TOE can optionally be ordered with the following certified libraries to support the security coding of embedded software:

- CryptoSuite library to provide certified cryptographic functions
- Ascon-128 MISE and SHA256 MISE libraries and application notes

In addition, the TOE can be ordered with the NRG<sup>™</sup> SW library. This is a proprietary cryptographic protocol for transport and ticketing applications. Please note that NRG<sup>™</sup> is not part of the TSF.

### 1.4.2 Physical scope

### 1.4.2.1 Hardware/Firmware

#### Table 1Hardware/Firmware components

Component	Version
Hardware	IFX_CCI_000068h IFX_CCI_000080h
Design step	G12
Firmware	80.505.04.1
Flash Loader	10.01.0001

### 1.4.2.2 Libraries

The following libraries can be optionally ordered.

#### Table 2 Libraries

Component	Version	Date
HSL	04.05.0040	2022-10-06
UMSLC	02.01.0040	2022-09-06
NRG™	06.10.0002	2022-11-21
CryptoSuite	4.05.007	2023-11-08
Ascon-128 MISE	1.1.2	2023-08-18
SHA256 MISE	1.1.1	2023-08-18

Note: The user guidance for the UMSLC, NRG<sup>™</sup> and HSL libraries is located in the Programmers Reference Manual. The CryptoSuite library comes with dedicated user guidance.

### 1.4.2.3 User guidance documents

#### Table 3User guidance

Component	Version	Date
TEGRION™ SLC21 (32-bit Security Controller – V24)	5.0	2023-12-11
Hardware Reference Manual		

Introduction (ASE\_INT)



Component	Version	Date
TEGRION™ SLx2 security controller family Programmer's Reference Manual SLx2_DFP	1.3.0	2023-10-19
SLC21 32-bit Security Controller - V24	1.00-3001	2023-07-26
Security Guidelines		
SLC21 (32-bit Security Controller – V24)	10.01	2023-06-28
Production and personalization manual		
Flash Loader V10		
Crypto2304T V4, User Manual	2.0	2023-07-14
TEGRION™ SLC21 (32-bit Security Controller – V24) Errata sheet	3.0	2024-01-09
CS-SLC21V24 CryptoSuite	4.05.007	2023-11-08
32-bit Security Controller		
User interface manual		
Ascon-128 MISE Application Note	1.1.3	2023-09-13
SHA256 MISE Application Note	1.1.2	2023-09-13

### 1.4.3 Logical scope

The logical scope of the TOE consists of the logical security features provided by the TOE. These features are listed in chapter 1.3.2. This chapter explains the features in more detail.

### 1.4.3.1 TSF

The following features of the TOE are part of the TSF:

- The Processor has a duplicated CPU running in lockstep mode to detect integrity errors. The CPU registers and the cache RAM are protected by 32-bit ECC codes used as an EDC.
- ROM, RAM and NVM content is cryptographically encrypted according to [AIS 46]
- ROM, RAM and NVM content is integrity protected by an EDC with at least 28 bits.
- A hardware true RNG according to class PTG.2 of [AIS 31].
- A symmetric coprocessor for performing masked AES ECB encryption.
- The data buses connecting the CPU and the cryptographic peripherals are encrypted using a bus encryption with dynamic keys which are changed in each transfer.
- Peripheral access control can be used to provide individual access control of all peripherals for the different security states of the processor (i.e. secure/non-secure, privilege/non-privilege).
- The chip has the following sensors
  - voltage low and high
  - temperature low and high
  - low frequency
  - light fault attack detectors

If the values are out of range a security alarm is issued.

- Security Life control is used to check proper working of sensors and alarm system by runtime triggered tests.
- In case the core or a peripheral detects a security violation it performs three countermeasures
  - goes into local alarm state
  - propagates the alarm to the other peripherals and core which then go also into alarm state
  - triggers a security reset.



#### Introduction (ASE\_INT)

- The HSL detects if NVM has not been correctly written due to a tearing event. The next time an HSL function is called, the embedded software is informed by the HSL that a tearing event has occurred. The HSL provides functions to correct the corrupted data by either roll-back or roll-forward.
- The Armv8-M Memory Protection Unit (MPU) and Security Attribution Unit (SAU) with 8 regions each are provided which can be used as a logical firewall for the embedded software.
- If the chip is switched to User mode it cannot be switched back to Test mode. If the Flash Loader is permanently disabled, it cannot be reactivated again.
- The Masked Instruction Set Extension (MISE) coprocessor provides an Armv8-M Custom Data path Extension (CDE) with side-channel improved (masked) variants of common 32-bit instructions. The most important instructions are MAND, MBIC, MEOR, MORN, MORR, MADD and MSUB (with and without carries).

Application notes will be provided which show the implementation of SHA2-256 and the Ascon authenticated encryption with MISE instructions.

- The optional CryptoSuite supporting
  - RSA key generation, encryption and signature up to 4224 bits
  - ECDSA and ECDH up to 521 bits
  - Brainpool curves, NIST curves, W-25519, Koblitz secp256k1, BN P256, ANSII FRP256V1
  - AES 128, 192,256 in different chaining modes and CMAC
  - SHA-1 and SHA-2 Hash
  - RNG functions supporting PTG.2, PTG.3, DRG.3, DRG.4 according to [AIS 20] and [AIS 31]
- The processor system comes with several supporting features to assist side-channel protected software implementations. One common software countermeasure is masking. However, the user needs to take special care when processing masked data together with its masks to avoid that they (or parts of them) are unintentionally combined in hardware resulting in a degradation of the desired side-channel security level. Therefore, the processor system has several measures in place to support the software in keeping the masked data and masks separated.
- Fast Random Source (FRS) nonce generator coprocessor. This RNG was not evaluated according to [AIS 31] and its output shall therefore not be used for applications requiring a certified RNG. It is used internally to support security features of the security architecture.
- Program flow integrity protection: The Instruction Stream Signature (ISS) coprocessor can optionally be used by the IC embedded software to detect illegal program flows and trigger an alarm.
- A coprocessor for accelerating long arithmetic operations to support RSA and ECC cryptography. This coprocessor has no dedicated security countermeasures. The embedded software must implement security countermeasures. Appropriate countermeasures are provided by the optional CryptoSuite library.

The TOE has memory-mapped registers as interfaces to the peripherals.

The interfaces to the libraries are C language APIs.

### 1.4.4 TOE delivery

The TOE delivery formats and delivery lifecycle according to [PP0084] application note 1 are shown in the following table.

Component	Format	Life cycle	Delivery method
Hardware	bare die (sawn wafer)	3	Postal transfer in cages
	PG-X2QFN-20	4	Postal transfer in cages
	CSP	4	Postal transfer in cages

Table 4 Forms of delivery



#### Introduction (ASE\_INT)

Component	Format	Life cycle	Delivery method
Firmware	binary image	3 or 41	In ROM/NVM of hardware
Libraries	object files	n/A	secure download via iShare
Documents	personalized PDF	n/A	secure download via iShare
	ASCII readme text <sup>2</sup>		

*Note:* The Ascon-128 MISE and SHA256 MISE libraries will also be provided as source code.

### 1.4.5 Production sites

The TOE may be handled at different production sites but the silicon is produced at TSMC fab 15 in Taiwan only. The production site can be determined by reading out the GCIM.

### 1.4.6 Configurations

This TOE is represented by various configurations called products. The module design, layout and footprint, of all products are identical. The degree of freedom for configuring the TOE is predefined by Infineon Technologies AG. Table 5 shows TOE hardware/firmware configurations. The chip must be ordered with the desired NVM value. The value cannot be changed afterwards. Bill per Use is not supported.

#### Table 5TOE configuration options

Component	Values	Identification
NVM	800, 1024, 1800 kb	IFX mailbox

### 1.4.7 Initialisation with embedded software

This TOE is equipped with Flash Loader software (FL) to download user software, i.e. an operating system and applications. Various options can be chosen by the user to store software onto the NVM.

Option	TOE status
The user or/and a subcontractor downloads the software into the NVM. Infineon Technologies does not receive any user software.	The Flash Loader can be activated or reactivated by the user or subcontractor to download software into NVM. In case the Flash Loader is active, it may be either in life cycle stage "Pinletter" or "Activated". When "Activated" a mutual authentication needs to be performed. In "Pinletter" a valid Pinletter provided by Infineon Technologies AG needs to be presented to enter "Activated" stage.
The user provides software to download into NVM to Infineon Technologies AG. The software is loaded into NVM during chip production.	There is no Flash Loader present.
The user provides software to download into NVM to Infineon Technologies AG. The software is loaded into NVM during chip production.	The Flash Loader is blocked by Infineon but can be activated or reactivated by the user or subcontractor to download software into NVM. The user is required to provide a reactivation procedure as part of the software to Infineon Technologies AG.

Table 6Order Options to initialize the TOE with customer software

<sup>&</sup>lt;sup>1</sup> depends on hardware delivery format

 <sup>&</sup>lt;sup>2</sup> Documentation of MISE libraries will be delivered as ASCII readme files. All other documentation will be delivered in PDF form.
 Release 12 Rev. 1.4



### Introduction (ASE\_INT)

Option	TOE status
The user provides software to	The Flash Loader is active. The user can either download
download into NVM to Infineon	software or activate the software already present in NVM.
Technologies AG. The software is loaded	
into NVM during chip production.	

infineon

Conformance (ASE\_CCL)

# 2 Conformance (ASE\_CCL)

### 2.1 Conformance claims

This ST and TOE claim conformance to

- [CC2] extended
- [CC3] conformant

### 2.1.1 PP claims

This ST is strictly conformant to [PP0084]. The assurance level is EAL6 with the augmentation ALC\_FLR.1.

The Security IC Platform Protection Profile with Augmentation Packages is registered and certified by the Bundesamt für Sicherheit in der Informationstechnik (BSI) under the reference [PP0084].

### 2.1.2 Package claims

This ST claims conformance to the following additional packages taken from [PP0084]:

- Package Authentication of the Security IC, section 7.2, conformant.
- Package Loader, Package 1: Loader dedicated for usage in secured environment only, section 7.3.1, conformant.
- Package Loader, Package 2: Loader dedicated for usage by authorized users only, section 7.3.2, augmented.
- Package AES; section 7.4.2, augmented.

The assurance level for the TOE is EAL6 augmented with the component ALC\_FLR.1. Therefore, this ST is package-augmented to the packages in [PP0084].

### 2.2 Conformance rationale

The TOE is a typical security IC as defined in [PP0084].

The security problem definition of [PP0084] is enhanced by adding the Organisational Security Policy P.Firewall due to addition of the Armv8-M Memory Protection Unit and Security Extension. The security target remains conformant to [CC1] due to claim 289 as the possibility to introduce additional restrictions is given. The security target fulfils the strict conformance claim of [PP0084] due to application note 5.



# 3 Security Problem Definition (ASE\_SPD)

### 3.1 Threats

### 3.1.1 Threats from PP0084

The following threats are defined and described in [PP0084] sections 3.2 and 7.2.1.

#### Threats from [PP0084] Table 7 Threat Description **T.Phys-Manipulation Physical Manipulation T.Phys-Probing Physical Probing** Malfunction due to Environmental Stress **T.Malfunction T.Leak-Inherent** Inherent Information Leakage **T.Leak-Forced** Forced Information Leakage **T.Abuse-Func** Abuse of Functionality T.RND **Deficiency of Random Numbers** T.Masquerade\_TOE Masquerade the TOE

### 3.1.2 Threats defined in this ST

There are no additional threats defined in this ST.

### 3.2 Organizational security policies

### 3.2.1 Organizational security policies from PP0084

The organizational policies from [PP0084] sections 3.3, 7.3.1, 7.3.2 and 7.4 are applicable.

#### Table 8Organisational Security Policies from [PP0084]

OSP	Description
P.Process-TOE	Protection during TOE Development and Production
P.Crypto-Service	Cryptographic services of the TOE
P.Lim_Block_Loader	Limiting and Blocking the Loader Functionality
P.Ctrl_Loader	Controlled usage to Loader Functionality

### 3.2.2 Organizational security policies defined in this ST

This ST defines an additional organisational security policy specific to the MPU Extension and Security Extension.

Table 9	Memory region-based access control
---------	------------------------------------

OSP	Definition
P.Firewall	The TOE must enable the IC dedicated software and the end-user
	embedded software to manage and control access to regions in memory.



### 3.3 Assumptions

## 3.3.1 Assumptions defined in [PP0084]

The TOE assumptions about the operational environment are defined and described in [PP0084] section 3.4.

#### Table 10Assumptions from [PP0084]

Assumption	Description
A.Process-Sec-IC	Protection during Packaging, Finishing and Personalization
A.Resp-Appl	Treatment of User Data

### 3.3.2 Assumptions defined in this ST

There are no additional assumptions defined in this ST.



# 4 Security Objectives (ASE\_OBJ)

4.1 Security objectives for the TOE

# 4.1.1 Security objectives for the TOE defined in PP0084

### Table 11Security objectives for the TOE from [PP0084]

Objective	Description
<b>O.Phys-Manipulation</b>	Protection against Physical Manipulation
O.Phys-Probing	Protection against Physical Probing
0.Malfunction	Protection against Malfunctions
O.Leak-Inherent	Protection against Inherent Information Leakage
O.Leak-Forced	Protection against Forced Information Leakage
O.Abuse-Func	Protection against Abuse of Functionality
0.Identification	TOE Identification
O.RND	Random Numbers
O.Cap_Avail_Loader	Capability and availability of the Loader
O.Ctrl_Auth_Loader	Access control and authenticity for the Loader
<b>O.Authentication</b>	Authentication to external entities
O.AES	Cryptographic service AES

## 4.1.2 Security objectives for the TOE defined in this ST

Table 12	Security Objectives for the TOE
----------	---------------------------------

Objective	Definition
0.Firewall	Firewall based Access Control
	The TOE must provide the IC dedicated software and the end-user embedded software with the capability to define restricted memory access and code execution to memory addresses. The TOE must enforce the access of software to these memory regions depending on access attributes.
O.FFC	Finite Field cryptographic services
	The TOE shall provide the following specific security functionality to the
	Smartcard Embedded Software: Finite Field cryptographic services
O.RSA	RSA cryptographic services
	The TOE shall provide the following specific security functionality to the Smartcard Embedded Software: Rivest-Shamir-Adleman Cryptography (RSA)
O.ECC	Elliptic Curve cryptographic services
	The TOE shall provide the following specific security functionality to the
	Smartcard Embedded Software: Elliptic Curve Cryptography (ECC)
O.AES-CMAC	AES Cryptographic services
	The TOE provides secure cryptographic services for AES CMAC
	generation.
O.Hash	Cryptographic service hash
	The TOE provides secure cryptographic services for SHA-1 and SHA-2
	generation.



#### Security Objectives (ASE\_OBJ)

Objective	Definition
O.MISE	Cryptographic services implemented with MISE
	The TOE provides secure cryptographic services implemented with the
	MISE instructions.

### 4.2 Security objectives for the operational environment (OE)

### 4.2.1 OEs defined in [PP0084]

#### Table 13 Security objectives for the operational environment from [PP0084]

Objective	Description
OE.Resp-Appl	Treatment of user data of the Composite TOE
OE.Process-Sec-IC	Protection during composite product manufacturing
OE.Lim_Block_Loader	Limitation of capability and blocking the Loader
OE.Loader_Usage	Secure communication and usage of the Loader
OE.TOE_Auth	External entities authenticating of the TOE

*Note: OE.TOE\_Auth is available if the Flash Loader is available.* 

### 4.2.2 OEs defined in this ST

There are no additional OEs defined in this ST.

### 4.3 Security objectives rationale

The security objectives rationale of the TOE is defined and described in [PP0084] section 4.4, 7.3.1, 7.3.2 and section 7.4.2.

The objectives O.Firewall added in this ST cover the organisational security policy P.Firewall that states that IC dedicated software and end-user embedded software must be able to manage and control access to regions in memory.

The objectives O.FFC, O.RSA, O.ECC, O.AES-CMAC, O.Hash and O.MISE cover the policy P.Crypto-Service. This policy intends to allow adding various cryptographic services to the TSF.



Extended Components Definition (ASE\_ECD)

# 5 Extended Components Definition (ASE\_ECD)

### 5.1 Extended components defined in [PP0084]

The [PP0084] defines the following extended components used in this ST:

- FMT\_LIM.1
- FMT\_LIM.2
- FAU\_SAS.1
- FDP\_SDC.1
- FCS\_RNG.1
- FIA\_API.1

### 5.2 Extended components defined in this ST

There are no extended components defined in this ST.



# 6 Security Requirements (ASE\_REQ)

### 6.1 Security functional requirements

For the CC operations the following convention is used:

- CC operations which have been already completed in [PP0084] or [AIS 31] are typeset without underline.
- CC (nested) iteration operations are started by a slash "/" symbol, followed by an iteration identifier text. Iterations may be recursively nested.
- CC operations which are completed in this ST are <u>underlined</u> and the assigned footnote shows the original template text. Iteration operations are typed in normal font (i.e. without underline).

### 6.1.1 Hardware random number generators

Random numbers generation according to **Class PTG.2** of [AIS 31].

FCS_RNG.1/TRNG	Random Number Generation
Hierarchical to	No other components.
Dependencies	No dependencies.
FCS_RNG.1.1/TRNG	The TSF shall provide a physical random number generator that implements: (PTG.2.1) A total failure test detects a total failure of entropy source immediately when the RNG has started. When a total failure is detected, no random numbers will be output. (PTG.2.2) If a total failure of the entropy source occurs while the RNG is being operated, the RNG <u>prevents the output of any internal</u> random number that depends on some raw random numbers that
	have been generated after the total failure of the entropy source <sup>1</sup> . (PTG.2.3) The online test shall detect non-tolerable statistical defects of the raw random number sequence (i) immediately when the RNG has started, and (ii) while the RNG is being operated. The TSF must not output any random numbers before the power-up online test has finished successfully or when a defect has been detected.
	(PTG.2.4) The online test procedure shall be effective to detect non- tolerable weaknesses of the random numbers soon. (PTG.2.5) The online test procedure checks the quality of the raw random number sequence. It is triggered <u>continuously</u> <sup>2</sup> . The online test is suitable for detecting non-tolerable statistical defects of the statistical properties of the raw random numbers within an acceptable period of time.
FCS_RNG.1.2/TRNG	The TSF shall provide <u>32-bit numbers</u> <sup>3</sup> that meet (PTG.2.6) Test procedure A <u>(None)</u> <sup>4</sup> does not distinguish the internal random numbers from output sequences of an ideal RNG.

Table 14 FCS\_RNG.1/TRNG

<sup>&</sup>lt;sup>1</sup> [selection: prevents the output of any internal random number that depends on some raw random numbers that have been generated after the total failure of the entropy source, generates the internal random numbers with a post-processing algorithm of class DRG.2 as long as its internal state entropy guarantees the claimed output entropy]

<sup>&</sup>lt;sup>2</sup> [selection: externally, at regular intervals, continuously, applied upon specified internal events].

<sup>&</sup>lt;sup>3</sup> [selection: bits, octets of bits, numbers [assignment: format of the numbers]]

<sup>&</sup>lt;sup>4</sup> [assignment: additional standard test suites]

Release



FCS_RNG.1/TRNG	Random Number Generation
	(PTG.2.7) The average Shannon entropy per internal random bit exceeds 0.997.

### 6.1.2 Cryptographic services implemented in hardware

This chapter defines cryptographic algorithms which are directly supported by the hardware.

Table 15 FCS_COP.1/AES	
FCS_COP.1/AES	Cryptographic operation
Hierarchical to	No other components.
Dependencies	[FDP_ITC.1 or FDP_ITC.2 or FCS_CKM.1]
	FCS_CKM.4
FCS_COP.1.1/AES	The TSF shall perform decryption and encryption in accordance with a specified cryptographic algorithm AES in <u>ECB mode<sup>1</sup></u> and cryptographic key sizes <u>128 bit</u> , <u>192 bit</u> , <u>256 bit</u> <sup>2</sup> that meet the following: [FIPS 197], [SP 800-38A].

*Note:* The input to the AES algorithm must be provided in two XOR shares. By fixing one share to zero a standard ECB mode results.

#### Table 16 FCS\_CKM.4

FCS_CKM.4	Cryptographic key destruction
Hierarchical to	No other components.
Dependencies	[FDP_ITC.1 or FDP_ITC.2 or FCS_CKM.1]
FCS_CKM.4.1	The TSF shall destroy cryptographic keys in accordance with a specified cryptographic key destruction method <u>overwriting or zeroing<sup>3</sup></u> that meets the following: <u>None</u> <sup>4</sup> .

### 6.1.3 Cryptographic algorithms implemented with MISE

This chapter defines the SFRs related to the optional libraries Ascon-128 MISE and SHA256 MISE . The library code is also provided as source code. The SFRs from this chapter are only applicable if those libraries are delivered.

Table 17 FCS\_COP.1/SHA2

FCS_COP.1/SHA2	Cryptographic operation
Hierarchical to	No other components.
Dependencies	[FDP_ITC.1 or FDP_ITC.2 or FCS_CKM.1] FCS_CKM.4

<sup>1</sup> [selection: 128 bit, 192 bit, 256 bit]

<sup>2</sup> [selection: 128 bit, 192 bit, 256 bit]

<sup>4</sup> [assignment: list of standards]

<sup>&</sup>lt;sup>3</sup> [assignment: cryptographic key destruction method]

# public IFX\_CCI\_000068h/80h G12

Security Target Lite



#### Security Requirements (ASE\_REQ)

FCS_COP.1/SHA2	Cryptographic operation
FCS_COP.1.1/SHA2	The TSF shall perform <u>Hash digest<sup>1</sup></u> in accordance with a specified cryptographic algorithm <u>SHA-256<sup>2</sup></u> and cryptographic key sizes <u>none<sup>3</sup></u> that meet the following: [FIPS 180-4] <sup>4</sup> .

#### Table 18 FCS\_COP.1/ASCON

FCS_COP.1/ASCON	Cryptographic operation
Hierarchical to	No other components.
Dependencies	[FDP_ITC.1 or FDP_ITC.2 or FCS_CKM.1] FCS_CKM.4
FCS_COP.1.1/ASCON	The TSF shall perform <u>Authenticated encryption<sup>5</sup></u> in accordance with a specified cryptographic algorithm <u>Ascon-128</u> <sup>6</sup> and cryptographic key sizes <u>128 bit<sup>7</sup></u> that meet the following: <u>[ASCON]</u> <sup>8</sup> .

### 6.1.4 TSF testing

An attacker may try to circumvent the alarm system and secure wiring by physical manipulation (e.g. by cutting alarm lines). To counter those threats, the chip provides the User Mode Life Cycle (UMSLC) tests to check the integrity of those security features. Those test functions are provided as a software library and can be triggered on demand of the Embedded Software of the Composite TOE.

#### Table 19TSF testing

TSF testing
No other components.
No dependencies.
The TSF shall run a suite of self-tests <u>at the request of the authorized</u> <u>user</u> <sup>9</sup> to demonstrate the correct operation of <u>alarm test and</u> <u>security optimized wiring tests</u> <sup>10</sup> .
The TSF shall provide authorized users with the capability to verify the integrity of <u>the boot code<sup>11</sup></u> .
The TSF shall provide authorized users with the capability to verify the integrity of <u>alarm behavior and security optimized wiring<sup>12</sup></u> .

<sup>&</sup>lt;sup>1</sup> [assignment: list of cryptographic operations]

<sup>&</sup>lt;sup>2</sup> [assignment: cryptographic algorithms]

<sup>&</sup>lt;sup>3</sup> [assignment: cryptographic key sizes]

<sup>&</sup>lt;sup>4</sup> [assignment: list of standards]

<sup>&</sup>lt;sup>5</sup> [assignment: list of cryptographic operations]

<sup>&</sup>lt;sup>6</sup> [assignment: cryptographic algorithms]

<sup>&</sup>lt;sup>7</sup> [assignment: cryptographic key sizes]

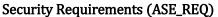
<sup>&</sup>lt;sup>8</sup> [assignment: list of standards]

<sup>&</sup>lt;sup>9</sup> [selection: during initial start-up, periodically during normal operation, at the request of the authorized user, at the conditions [assignment: conditions under which self-test should occur]]

<sup>&</sup>lt;sup>10</sup> [selection: [assignment: parts of TSF], the TSF]

<sup>&</sup>lt;sup>11</sup> [selection: [assignment: parts of TSF data], TSF data]

<sup>&</sup>lt;sup>12</sup> [selection: [assignment: parts of TSF], TSF]





*Note:* If the integrity of the boot code is violated, a security reset is triggered. The authorized user (i.e. the embedded software) can check if a security reset has been performed by reading the reset status register.

### 6.1.5 Malfunctions

This chapter relates to the section "Malfunctions" in [PP0084] ch. 6.1.

The SFRs FRU\_FLT.2 and FPT\_FLS.1 are specified in [PP0084].

#### Secure state of the TOE

Application note 14 of FPT\_FLS.1 requires to define the secure state of the TOE.

Definition: A secure state of the TOE is either a correct operation or one of the following exceptional states

- security reset
- global deactivation of the TOE (a.k.a. alarm state)
- fault handler

### 6.1.6 Abuse of Functionality

This chapter relates to the section "Abuse of Functionality" in [PP0084] ch. 6.1.

The SFRs FMT\_LIM.1 and FMT\_LIM.2 are specified in [PP0084].

FAU_SAS.1	Audit Storage
Hierarchical to	No other components.
Dependencies	No dependencies.
FAU_SAS.1.1	The TSF shall provide <u>the test process before TOE delivery</u> <sup>1</sup> with the capability to store <u>the initialization data and/or pre-personalization</u> <u>data and/or supplements of the security IC embedded software</u> <sup>2</sup> in the <u>access protected and not changeable areas of the non-volatile</u> <u>memory</u> <sup>3</sup> .

### 6.1.7 Physical Manipulation and Probing

This chapter relates to the section "Physical Manipulation and Probing" in [PP0084] ch. 6.1.

The SFR FPT\_PHP.3 is specified in [PP0084].

#### Automatic response of the TOE

Application note 19 of FPT\_PHP.3 requires to define the automatic response of the TOE. Definition: An **automatic response of the TOE** means entering a secure state of the TOE.

<sup>&</sup>lt;sup>1</sup> [assignment: list of subjects]

<sup>&</sup>lt;sup>2</sup> [assignment: list of audit information]

<sup>&</sup>lt;sup>3</sup> [assignment: type of persistent memory]



# Note on FPT\_PHP.3 from [PP0084]

The methods as follows claim resistance towards leakage only in the context of the PACE protocols as defined in [ICAO]. Please note that obligations from the user guidelines with respect to these methods must be respected by the IC embedded software. The composite evaluator must assess the implementation of the PACE protocols.

For details, please see the confidential Security Target [ST].

#### Table 21 FDP\_SDC.1

FDP_SDC.1	Stored data confidentiality
Hierarchical to	No other components.
Dependencies	No dependencies
FDP_SDC.1.1	The TSF shall ensure the confidentiality of the information of the user data while it is stored in the <u>RAM, ROM, and NVM</u> <sup>1</sup> .

#### Table 22 FDP\_SDI.2

FDP_SDI.2	Stored data integrity monitoring and action
Hierarchical to	FDP_SDI.1
Dependencies	No dependencies.
FDP_SDI.2.1	The TSF shall monitor user data stored in containers controlled by the TSF for <u>EDC integrity errors<sup>2</sup></u> on all objects, based on the following attributes: <u>the corresponding EDC value with a length of at least 28 bits in the RAM, ROM, and NVM<sup>3</sup></u> .
FDP_SDI.2.2	Upon detection of a data integrity error, the TSF shall <u>enter a secure</u> <u>state</u> <sup>4</sup> .

### 6.1.8 Leakage

This chapter relates to the section "Leakage" in [PP0084] ch. 6.1.

The SFRs FDP\_ITT.1, FPT\_ITT.1 and FDP\_IFC.1 are specified in [PP0084].

### 6.1.9 Application Firewall

The Application Firewall allows the embedded software to execute in four security levels and to assign access conditions to the address space related to the security levels. The security levels are:

- secure privilege
- secure non-privilege
- non-secure privilege
- non-secure non-privilege

The policy allows the embedded software to enforce the following trust relationship

<sup>&</sup>lt;sup>1</sup> [assignment: memory area]

<sup>&</sup>lt;sup>2</sup> [assignment: integrity errors]

<sup>&</sup>lt;sup>3</sup> [assignment: user data attributes]

<sup>&</sup>lt;sup>4</sup> [assignment: action to be taken]



#### Security Requirements (ASE\_REQ)

- secure doesn't trust non-secure independent of the privilege level
- secure privilege doesn't trust secure non-privilege
- non-secure privilege doesn't trust non-secure non-privilege

### 6.1.9.1 Policy definition

#### Subjects:

• Processor

#### **Objects:**

• Memory addresses

#### **Operations:**

- FETCH(x): any instruction fetch from address x
- READ(x): any read access from address x
- WRITE(x): any write access to address x
- SG: secure gateway instruction
- BNS: any of the branch to non-secure code instructions
- FNC\_RETURN: return from secure mode to non-secure mode
- HANDLER\_S: call of any secure handler code. Of specific importance for this policy are the following handlers:
  - MEMFAULT\_S: memory fault handler in secure mode
  - SECFAULT: security fault handler
- HANDLER\_NS: call of any non-secure handler code. Of specific importance for this policy is the following handler:
  - MEMFAULT\_NS: memory fault handler in non-secure mode
- EXC\_RETURN: return from handler code

#### Security attributes for processor:

- sec: Boolean attribute designating secure/non-secure with values
  - true: processor is in secure mode.
  - false: processor is non-secure mode.
- handlermode: Boolean attribute designating handler / thread mode:
  - true: processor is in handler mode
  - false: processor is in thread mode
- nPriv\_S: Boolean attribute designating privilege mode when sec = true with values.
  - true: processor runs in non-privilege mode.
  - false: processor runs in privilege mode.
- nPriv\_NS: Boolean attribute designating privilege mode when sec = false with values.
  - true: processor runs in non-privilege mode.
  - false: processor runs in privilege mode.

Release



#### Security attributes for addresses:

- PO(x): Boolean attribute assigned to address x.
  - true: Only privilege mode has access.
  - false: Privilege and non-privilege mode have access.
- acc(x): {N, R, RW} attribute assigned to address x.
  - N: no access allowed.
  - R: write access is declined
  - RW: read and write access is not declined.
- sec(x): {S, NS, NSC} attribute assigned to address x.
  - S: secure address.
  - NS: non-secure address.
  - NSC: secure address which is callable from non-secure address.
- XN(x): Boolean variable assigned to address x.
  - true: instruction fetch is declined.
  - false: instruction fetch is not declined.

#### **Definitions:**

• privileged := handlermode or (not nPriv\_S and sec) or (not nPriv\_NS and not sec)

#### **Rules:**

- FETCH(x) is declined if (sec = false and sec(x) = S) or (sec = false and sec(x) = NSC and FETCH(x) ≠ SG)
- 2. READ(x) is declined if sec = false and sec(x)  $\neq$  NS
- 3. WRITE(x) is declined if sec = false and sec(x)  $\neq$  NS
- FETCH(x) is declined if
  (privileged = false and PO(x) = true)
  or (XN(x) = true)
  or (acc(x) = N)
- 5. READ(x) is declined if (privileged = false and PO(x) = true) or (acc(x) =N)
- 6. WRITE(x) is declined if
   (privileged = false and PO(x) = true)
   or (acc(x) ≠ RW)
- 7. If one of rules 1, 2, 3 apply then the SECFAULT handler will be called.
- 8. If one of rules 4, 5 or 6 apply but none of rules 1, 2, 3 and sec=true then MEMFAULT\_S handler will be called.



#### Security Requirements (ASE\_REQ)

- 9. If one of rules 4, 5 or 6 apply but none of rules 1, 2, 3 and sec=false then MEMFAULT\_NS handler will be called.
- 10. Modification of sec to value true is only allowed for SG, FNC\_RETURN, EXC\_RETURN or HANDLER\_S.
- 11. Modification of sec to value false is only allowed for BNS and EXC\_RETURN.
- 12. Modification of nPriv\_S to value false is only allowed when handlermode = true and sec = true.
- 13. Modification of nPriv\_S to value true is only allowed when sec = true.
- 14. Modification of nPriv\_NS to value false is only allowed when handlermode = true or (sec = true and nPriv\_S = false).
- 15. Modification of handlermode to value true is only allowed for HANDLER\_S or HANDLER\_NS.
- 16. Modification of handlermode to value false is only allowed for EXC\_RETURN.
- 17. Modification of nPriv\_NS to value true is only allowed when privileged = true

#### Roles for management:

The parameter x designates any address.

- secure AF management: privileged = true and sec = true
- non-secure AF management: privileged = true

### 6.1.9.2 SFRs

FDP_ACC.2/AF	Complete access control
Hierarchical to	FDP_ACC.1
Dependencies	FDP_ACF.1
FDP_ACC.2.1/AF	The TSF shall enforce the <u>Application Firewall access control policy</u> <sup>1</sup> on <u>subjects, objects and operations defined in 6.1.9.1</u> <sup>2</sup> and all operations among subjects and objects covered by the SFP.
FDP_ACC.2.2/AF	The TSF shall ensure that all operations between any subject controlled by the TSF and any object controlled by the TSF are covered by an access control SFP.

#### Table 24FDP\_ACF.1/AF

FDP_ACF.1/AF	Security attribute based access control
Hierarchical to	No other components.
Dependencies	FDP_ACC.1
	FMT_MSA.3
FDP_ACF.1.1/AF	The TSF shall enforce the <u>Application Firewall access control policy</u> <sup>3</sup> to objects based on the following: <u>The subjects, objects, operations</u> and associated security attributes defined in 6.1.9.1 <sup>4</sup> .

<sup>&</sup>lt;sup>1</sup> [assignment: access control SFP]

<sup>&</sup>lt;sup>2</sup> [assignment: list of subjects and objects, and operations among subjects and objects covered by the SFP]

<sup>&</sup>lt;sup>3</sup> [assignment: access control SFP]

<sup>&</sup>lt;sup>4</sup> [assignment: list of subjects and objects controlled under the indicated SFP, and for each, the SFP-relevant security attributes, or named groups of SFP-relevant security attributes]



FDP_ACF.1/AF	Security attribute based access control
FDP_ACF.1.2/AF	The TSF shall enforce the following rules to determine if an operation among controlled subjects and controlled objects is allowed: <u>Rules defined in 6.1.9.1</u> <sup>1</sup> .
FDP_ACF.1.3/AF	The TSF shall explicitly authorise access of subjects to objects based on the following additional rules: <u>None<sup>2</sup></u> .
FDP_ACF.1.4/AF	The TSF shall explicitly deny access of subjects to objects based on the following additional rules: <u>None<sup>3</sup></u> .

#### Table 25FMT\_MSA.3/AF

FMT_MSA.3/AF	Static attribute initialisation
Hierarchical to	No other components.
Dependencies	FMT_MSA.1
	FMT_SMR.1
FMT_MSA.3.1/AF	The TSF shall enforce the <u>Application Firewall access control policy</u> <sup>4</sup> to provide <u>restrictive</u> <sup>5</sup> default values for security attributes that are used to enforce the SFP.
FMT_MSA.3.2/AF	The TSF shall allow the <u>none<sup>6</sup></u> to specify alternative initial values to override the default values when an object or information is created.

*Note: Restrictive means that the security attributes for all addresses are* sec(x) = S

#### Table 26FMT\_MSA.1/AF/S

FMT_MSA.1/AF/S	Management of security attributes	
Hierarchical to	No other components.	
Dependencies	[FDP_ACC.1 or FDP_IFC.1]	
	FMT_SMR.1	
	FMT_SMF.1	
FMT_MSA.1.1/AF/S	The TSF shall enforce the <u>Application Firewall access control policy</u> <sup>7</sup> to restrict the ability to <u>modify</u> <sup>8</sup> the security attributes <u>PO(x), acc(x),</u> <u>sec(x), XN(x)</u> <sup>9</sup> to <u>secure AF management in case sec(x) = S</u> <sup>10</sup> .	

#### Table 27 FMT\_MSA.1/AF/NS

FMT_MSA.1/AF/NS	Management of security attributes
Hierarchical to	No other components.

<sup>&</sup>lt;sup>1</sup> [assignment: rules governing access among controlled subjects and controlled objects using controlled operations on controlled objects]

<sup>&</sup>lt;sup>2</sup> [assignment: rules, based on security attributes, that explicitly authorize access of subjects to objects].

<sup>&</sup>lt;sup>3</sup> [assignment: rules, based on security attributes, that explicitly deny access of subjects to objects].

<sup>&</sup>lt;sup>4</sup> [assignment: access control SFP, information flow control SFP]

<sup>&</sup>lt;sup>5</sup> [selection, choose one of: restrictive, permissive, [assignment: other property]]

<sup>&</sup>lt;sup>6</sup> [assignment: the authorized identified roles]

<sup>&</sup>lt;sup>7</sup> [assignment: access control SFP(s), information flow control SFP(s)]

<sup>&</sup>lt;sup>8</sup> [selection: change\_default, query, modify, delete, [assignment: other operations]]

<sup>&</sup>lt;sup>9</sup> [assignment: list of security attributes]

<sup>&</sup>lt;sup>10</sup> [assignment: the authorized identified roles]



FMT_MSA.1/AF/NS	Management of security attributes
Dependencies	[FDP_ACC.1 or FDP_IFC.1]
	FMT_SMR.1
	FMT_SMF.1
FMT_MSA.1.1/AF/NS	The TSF shall enforce the <u>Application Firewall access control policy</u> <sup>1</sup>
	to restrict the ability to $\underline{\text{modify}}^2$ the security attributes $\underline{PO}(x)$ , $\underline{\operatorname{acc}(x)}$ ,
	$XN(x)^3$ to secure or non-secure AF management in case sec(x) =
	<u>NS</u> <sup>4</sup> .

#### Table 28 FMT\_SMF.1/AF

FMT_SMF.1/AF	Specification of management functions
Hierarchical to	No other components.
Dependencies	No dependencies.
FMT_SMF.1.1/AF	The TSF shall be capable of performing the following management functions: <u>Modification of the security attributes PO(x), acc(x)</u> , <u>sec(x), XN(x)</u> <sup>5</sup> .

#### Table 29FMT\_SMR.1/AF

FMT_SMR.1/AF	Security Roles
Hierarchical to	No other components.
Dependencies	FIA_UID.1
FMT_SMR.1.1/AF	The TSF shall maintain the roles <u>secure AF management and non-</u> <u>secure AF management</u> <sup>6</sup> .
FMT_SMR.1.2/AF	The TSF shall be able to associate users with roles.

### 6.1.10 Authentication of the Security IC

The TOE shall implement the Package "Authentication of the Security IC" from [PP0084], ch. 7.2.

FIA_API.1	Authentication Proof of Identity
Hierarchical to	No other components.
Dependencies	No dependencies.
FIA_API.1.1	The TSF shall provide a <u>authentication mechanism according to</u> [ISO9798_2] section 7.3.3, Mechanism MUT.CR-Three-pass
	authentication <sup>7</sup> to prove the identity of the TOE to an external
	entity.

<sup>&</sup>lt;sup>1</sup> [assignment: access control SFP(s), information flow control SFP(s)]

<sup>&</sup>lt;sup>2</sup> [selection: change\_default, query, modify, delete, [assignment: other operations]]

<sup>&</sup>lt;sup>3</sup> [assignment: list of security attributes]

<sup>&</sup>lt;sup>4</sup> [assignment: the authorized identified roles]

<sup>&</sup>lt;sup>5</sup> [assignment: list of management functions to be provided by the TSF]

<sup>&</sup>lt;sup>6</sup> [assignment: the authorised identified roles]

<sup>&</sup>lt;sup>7</sup> [assignment: authentication mechanism]

infineon

Security Requirements (ASE\_REQ)

*Note: FIA\_API is only available, if the Flash Loader is active.* 

#### 6.1.11 Flash loader

The TOE provides a Flash Loader to download user data into the NVM, either during production of the TOE or at customer site. This TOE shall support both Loader packages from [PP0084] section 7.3.

- Package 1: Loader dedicated for usage in secured environment only
- Package 2: Loader dedicated for usage by authorized users only

The SFRs FDP\_UCT.1 and FDP\_UIT.1 are specified in [PP0084].

/	
FMT_LIM.1/Loader	Limited Capabilities - Loader
Hierarchical to	No other components.
Dependencies	FMT_LIM.2
FMT_LIM.1.1/Loader	The TSF shall be designed and implemented in a manner that limits its capabilities so that in conjunction with "Limited availability (FMT_LIM.2)" the following policy is enforced: Deploying Loader functionality after <u>permanent deactivation</u> <sup>1</sup> does not allow stored
	user data to be disclosed or manipulated by unauthorized user.

#### Table 31 FMT\_LIM.1/Loader

Table 32	FMT_LIM.2/Loader
----------	------------------

FMT_LIM.2/Loader	Limited availability - Loader
Hierarchical to	No other components.
Dependencies	FMT_LIM.1
FMT_LIM.2.1/Loader	The TSF shall be designed in a manner that limits its availability so that in conjunction with "Limited capabilities (FMT_LIM.1)" the following policy is enforced: The TSF prevents deploying the Loader functionality after <u>permanent deactivation</u> <sup>2</sup> .

*Note:* The User Guidance for this TOE requires the Flash Loader to be permanently deactivated prior delivery to the end user (Phase 7).

#### Table 33 FTP\_ITC.1

FTP_ITC.1	Inter-TSF trusted channel			
Hierarchical to	No other components.			
Dependencies	No dependencies.			
FTP_ITC.1.1	<ul> <li>The TSF shall provide a communication channel between itself and <u>Administrator User or Download Operator User and Image Provider</u><sup>3</sup></li> <li>that is logically distinct from other communication channels and provides assured identification of its end points and protection of the channel data from modification or disclosure.</li> </ul>			
FTP_ITC.1.2	The TSF shall permit another trusted IT product to initiate communication via the trusted channel.			

<sup>&</sup>lt;sup>1</sup> [assignment: action]

<sup>&</sup>lt;sup>2</sup> [assignment: action]

<sup>&</sup>lt;sup>3</sup> [assignment: users authorized for using the Loader]



FTP_ITC.1	Inter-TSF trusted channel
FTP_ITC.1.3	The TSF shall initiate communication via the trusted channel for deploying Loader <u>for downloading User Data and modification of</u>
	authentication keys <sup>1</sup> .

*Note:* The download operation is authenticated by the Administrator User or the Download Operator User but the download image may be encrypted and authenticated by a different role. This role is called the "Image Provider". Thus, the download operation provides in effect a trusted channel

between the Image Provider and the Flash Loader.

FDP_ACC.1/Loader	Subset access control - Loader		
Hierarchical to	No other components.		
Dependencies	FDP_ACF.1		
FDP_ACC.1.1/Loader	<ul> <li>The TSF shall enforce the Loader SFP on</li> <li>(1) the subjects <u>Administrator User</u>, <u>Download Operator User and</u> <u>Image Provider<sup>2</sup></u>,</li> <li>(2) the objects user data in <u>NVM</u><sup>3</sup>,</li> <li>(3) the operation deployment of Loader.</li> </ul>		

#### Table 34FDP\_ACC.1/Loader

#### Table 35FDP\_ACF.1/Loader

FDP_ACF.1/Loader	Security attribute based access control - Loader				
Hierarchical to	No other components.				
Dependencies	FMT_MSA.3				
FDP_ACF.1.1/Loader	The TSF shall enforce the Loader SFP to objects based on the following:				
	(1) the subjects <u>Administrator User</u> , <u>Download Operator User and</u>				
	<u>Image Provider</u> <sup>4</sup> with security attributes <u>None<sup>5</sup></u> .				
	(2) the objects user data in <u>NVM</u> <sup>6</sup> with security attributes <u>None</u> <sup>7</sup> .				
FDP_ACF.1.2/Loader	The TSF shall enforce the following rules to determine if an operation				
-	among controlled subjects and controlled objects is allowed:				
	The authenticated Administrator User or authenticated Download				
	<u>Operator User can replace the user data by new user data when the</u>				
	<u>new user data is authorized by the Image Provider<sup>8</sup>.</u>				
FDP_ACF.1.3/Loader	The TSF shall explicitly authorise access of subjects to objects based				
_ ,	on the following additional rules: <u>None</u> 9.				
FDP_ACF.1.4/Loader	The TSF shall explicitly deny access of subjects to objects based on				
_ /	the following additional rules: <u>None<sup>10</sup>.</u>				

<sup>1</sup> [assignment: rules]

Release

<sup>&</sup>lt;sup>2</sup> [assignment: authorized roles for using Loader]

<sup>&</sup>lt;sup>3</sup> [assignment: memory areas]

<sup>&</sup>lt;sup>4</sup> [assignment: authorized roles for using Loader]

<sup>&</sup>lt;sup>5</sup> [assignment: SFP relevant security attributes, or named groups of SFP relevant security attributes]

<sup>&</sup>lt;sup>6</sup> [assignment: memory areas]

<sup>&</sup>lt;sup>7</sup> [assignment: SFP-relevant security attributes, or named groups of SFP-relevant security attributes]

<sup>&</sup>lt;sup>8</sup> [assignment: rules governing access among controlled subjects and controlled objects using controlled operations on controlled objects]

<sup>&</sup>lt;sup>9</sup> [assignment: rules, based on security attributes, that explicitly authorise access of subjects to objects].

<sup>&</sup>lt;sup>10</sup> [assignment: rules, based on security attributes, that explicitly deny access of subjects to objects]



*Note:* The Image provider authenticates with the flash loader implicitly by providing a correctly signed and encrypted download image. An Image provider authentication must always be preceded by an Administrator User or Download Operator User authentication.

### 6.1.11.1 SFRs added in this ST

The following SFRs have been added to the SFRs from Flash Loader package 2 of [PP0084] in order to describe the management of the various Flash Loader authentication keys.

FMT_MTD.1/Loader	Management of TSF data	
Hierarchical to	No other components.	
Dependencies	FMT_SMR.1	
-	FMT_SMF.1	
FMT_MTD.1.1/Loader	The TSF shall restrict the ability to <u>modify</u> , <u>delete<sup>1</sup></u> the <u>Authentication</u>	
-	keys for Administrator User, Download Operator User and Image	
	<u>Provider<sup>2</sup> to Administrator User, Download Operator User<sup>3</sup>.</u>	

#### Table 36FMT\_MTD.1/Loader

*Note:* The Administrator User can manage the keys for Administration User, Download Operator User and Image Provider. The Download Operator User can delete the key for Image Provider and Download Operator

and modify keys for the Download Operator User only. The image provider cannot modify any keys or perform authentication with the Flash Loader. It can only build encrypted and authenticated loadable images.

#### Table 37 FMT\_SMR.1/Loader

FMT_SMR.1/Loader	Security roles	
Hierarchical to	No other components.	
Dependencies	FIA_UID.1	
FMT_SMR.1.1/Loader	The TSF shall maintain the roles <u>Administrator User, Download</u> <u>Operator User, Image Provider</u> <sup>4</sup> .	
FMT_SMR.1.2/Loader	The TSF shall be able to associate users with roles.	

*Note:* Image provider is the role who maintains the key which is used to encrypt and integrity protect the download image.

#### Table 38 FMT\_SMF.1/Loader

FMT_SMF.1/Loader	Specification of Management Functions	
Hierarchical to	No other components.	
Dependencies	No dependencies.	
FMT_SMF.1.1/Loader	The TSF shall be capable of performing the following management functions: <u>Change Key, Invalidate Key</u> <sup>5</sup> .	

<sup>&</sup>lt;sup>1</sup> [selection: change\_default, query,modify, delete, clear, [assignment: other operations]]

<sup>&</sup>lt;sup>2</sup> [assignment: list of TSF data]

<sup>&</sup>lt;sup>3</sup> [assignment: the authorised identified roles]

<sup>&</sup>lt;sup>4</sup> [assignment: the authorised identified roles]

<sup>&</sup>lt;sup>5</sup> [assignment: list of management functions to be provided by the TSF]



#### Security Requirements (ASE\_REQ)

*Note: "Change Key" of this SFR means the "modify" operations from SFR FMT\_MTD.1/Loader, "Invalidate Key" of this SFR means the "delete" operation from SFR FMT\_MTD.1/Loader.* 

#### Table 39 FIA\_UID.2/Loader

FIA_UID.2/Loader	User identification before any action		
Hierarchical to	FIA_UID.1		
Dependencies	No dependencies.		
FIA_UID.2.1/Loader	The TSF shall require each user to be successfully identified before allowing any other TSF-mediated actions on behalf of that user.		

### 6.1.12 CryptoSuite

This chapter defines the SFRs related to the optional CryptoSuite. Please note that the SFRs from this chapter are only applicable if the optional CryptoSuite is delivered.

#### 6.1.12.1 AES

This section describes AES ciphers provided by the CryptoSuite.

FCS_COP.1/CS/AES/ <iter></iter>	Cryptographic operation
Dependencies	[FDP_ITC.1 or FDP_ITC.2 or FCS_CKM.1]
	FCS_CKM.4
FCS_COP.1.1/CS/AES/ <iter></iter>	The TSF shall perform [assignment: list of cryptographic operations] in accordance with a specified cryptographic algorithm [assignment: cryptographic algorithms] and cryptographic key sizes [assignment: cryptographic key sizes] that meet the following: [assignment: list of standards].

#### Table 40 FCS\_COP.1/CS/AES/<iter>

The operations performed in this SFR are defined in the following table. Please note that **<iter>** is a placeholder for different SFR iterations defined in the first column.

#### Table 41Cryptographic table for FCS\_COP.1/CS/AES/<iter>

<iter></iter>	[assignment: list of cryptographic operations]	[assignment: cryptographic algorithms]	[assignment: cryptographic key sizes]	[assignment: list of standards]
ENC	encryption and decryption	AES in ECB, CBC, CTR, CFB mode	128,192,256 bits	[FIPS 197] [SP 800-38A]
MAC	MAC generation	AES CMAC mode	128,192,256 bits	[FIPS 197] [SP 800-38B]

#### Table 42FCS\_CKM.4/CS/AES

FCS_CKM.4/CS/AES	Cryptographic key destruction
Hierarchical to	No other components.
Dependencies	[FDP_ITC.1 or FDP_ITC.2 or FCS_CKM.1]



FCS_CKM.4/CS/AES	Cryptographic key destruction
	The TSF shall destroy cryptographic keys in accordance with a specified cryptographic key destruction method <u>overwriting or</u>
	<u>zeroing<sup>1</sup></u> that meets the following: <u>None<sup>2</sup></u> .

### 6.1.12.2 FFC

This section describes Finite Field algorithms provided by the CryptoSuite.

FCS_COP.1/CS/FFC/ <iter></iter>	Cryptographic operation
Hierarchical to	No other components.
Dependencies	[FDP_ITC.1 or FDP_ITC.2 or FCS_CKM.1]
	FCS_CKM.4
FCS_COP.1.1/CS/FFC/ <iter></iter>	The TSF shall perform [assignment: list of cryptographic operations] in accordance with a specified cryptographic algorithm [assignment: cryptographic algorithms] and cryptographic key sizes [assignment: cryptographic key sizes] that meet the following: [assignment: list of standards].

#### Table 43 FCS\_COP.1/CS/FFC/<iter>

The operations performed in this SFR are defined in the following table. Please note that **<iter>** is a placeholder for different SFR iterations defined in the first column.

#### Table 44Cryptographic table for FCS\_COP.1/CS/FFC/<iter>

<iter></iter>	[assignment: list of cryptographic operations]	[assignment: cryptographic algorithms]	[assignment: cryptographic key sizes]	[assignment: list of standards]
DH	key agreement	Finite field Diffie- Hellman	1024-2048 bits	[PKCS#3], ch 7.2

### 6.1.12.3 RSA

This section describes RSA related algorithms provided by the CryptoSuite.

FCS_COP.1/CS/RSA/ <iter></iter>	Cryptographic operation
Hierarchical to	No other components.
Dependencies	[FDP_ITC.1 or FDP_ITC.2 or FCS_CKM.1]
	FCS_CKM.4
FCS_COP.1.1/CS/RSA/ <iter></iter>	The TSF shall perform [assignment: list of cryptographic operations] in accordance with a specified cryptographic algorithm [assignment: cryptographic algorithms] and cryptographic key sizes [assignment: cryptographic key sizes] that meet the following: [assignment: list of standards].

Table 45 FCS\_COP.1/CS/RSA/<iter>

<sup>&</sup>lt;sup>1</sup> [assignment: cryptographic key destruction method]

<sup>&</sup>lt;sup>2</sup> [assignment: list of standards]



#### Security Requirements (ASE\_REQ)

The operations performed in this SFR are defined in the following table. Please note that **<iter>** is a placeholder for different SFR iterations defined in the first column.

<iter></iter>	[assignment: list of cryptographic operations]	[assignment: cryptographic algorithms]	[assignment: cryptographic key sizes]	[assignment: list of standards]
ENC	encryption	RSAEP	1024-4224 bits	[PKCS#1], ch. 5.1.1
DEC	decryption	RSADP	1024-2112 bits	[PKCS#1], ch. 5.1.2, 2a
DEC_CRT	decryption	RSADP(CRT)	1024-4224 bits	[PKCS#1], ch. 5.1.2, 2b
SIG	signature generation	RSASP1	1024-2112 bits	[PKCS#1], ch. 5.2.1, 2a
SIG_CRT	signature generation	RSASP1(CRT)	1024-4224 bits	[PKCS#1], ch. 5.2.1, 2b
VER	signature verification	RSAVP1	1024-4224 bits	[PKCS#1], ch. 5.2.2

#### Table 46 Cryptographic table for FCS\_COP.1/CS/RSA/<iter>

Table 47	FCS_C	CKM.1/	CS/	/RSA	/ <iter></iter>
----------	-------	--------	-----	------	-----------------

FCS_CKM.1/CS/RSA/ <iter></iter>	Cryptographic key generation
Hierarchical to	No other components.
Dependencies	[FCS_CKM.2 or FCS_COP.1]
	FCS_CKM.4
FCS_CKM.1.1/CS/RSA/ <iter></iter>	The TSF shall generate cryptographic keys in accordance with a specified cryptographic key generation algorithm [assignment: cryptographic key generation algorithm] and specified cryptographic key sizes [assignment: cryptographic key sizes] that meet the following: [assignment: list of standards].

The operations performed in this SFR are defined in the following table. Please note that **<iter>** is a placeholder for different SFR iterations defined in the first column.

prographie abie for f do_ditiviti) de		
[assignment: cryptographic key generation algorithm]	[assignment: cryptographic key sizes]	[assignment: list of standards]
generate probably random primes p and q	512-2064 bits	[FIPS 186-4], B.3.3 w/o Step 1
generate RSA (N, d) parameters from p, q	1024-2112 bits	[FIPS 186-4], B.3.1 [PKCS#1], 3.1, 3.2(1)
generate RSA CRT parameters from p, q	1024-4224 bits	[FIPS 186-4], B.3.1 [PKCS#1], 3.1, 3.2(2)
Miller-Rabin primality test	512-2064 bits	[FIPS 186-4], ch. C.3.1
	[assignment: cryptographic key generation algorithm] generate probably random primes p and q generate RSA (N, d) parameters from p, q generate RSA CRT parameters from p, q	generation algorithm]cryptographic key sizes]generate probably random primes p and q512-2064 bitsgenerate RSA (N, d) parameters from p, q1024-2112 bitsgenerate RSA CRT parameters from p, q1024-4224 bits

 Table 48
 Cryptographic table for FCS\_CKM.1/CS/RSA/<iter>



<iter></iter>	[assignment: cryptographic key generation algorithm]	[assignment: cryptographic key sizes]	[assignment: list of standards]
EMR	Enhanced Miller–Rabin primality test	512-2064 bits	[FIPS 186-4], ch. C.3.2

- *Note:* The key size in PRIMES, MR and EMR are related to each individual prime of the resulting RSA key. This means, the resulting RSA key n = pq can have key size between 1024 and 4128 bits.
- *Note: PRIMES is only conformant to [FIPS 186-4], B.3.3 for prime Bitlength* >= 1024; *in case prime Bitlength* < 1024 *identical algorithm is used, but considered proprietary)*
- *Note: EXP generates N and d by two different API calls. The primes p, q must be calculated with the PRIMES algorithm.*
- *Note: CRT does not explicitly generate d as described in [FIPS 186-4], B.3.1, but instead generates the CRT representation of d as described in [PKCS#1], 3.2(2). The primes p, q must be calculated with the PRIMES algorithm.*
- *Note:* The listed algorithms are cryptographic primitives which can be used by the composite TOE to generate RSA keys. The embedded application must implement the complete RSA key generation.

### 6.1.12.4 ECC

This section describes ECC related algorithms provided by the CryptoSuite.

FCS_COP.1/CS/ECC/ <iter></iter>	Cryptographic operation
Hierarchical to	No other components.
Dependencies	[FDP_ITC.1 or FDP_ITC.2 or FCS_CKM.1]
	FCS_CKM.4
FCS_COP.1.1/CS/ECC/ <iter></iter>	The TSF shall perform [assignment: list of cryptographic operations] in accordance with a specified cryptographic algorithm [assignment: cryptographic algorithms] and cryptographic key sizes [assignment: cryptographic key sizes] that meet the following: [assignment: list of standards].

Table 49 FCS_COP.1/CS/ECC/ <ite< th=""></ite<>
--

The operations performed in this SFR are defined in the following table. Please note that **<iter>** is a placeholder for different SFR iterations defined in the first column.

|--|

<iter></iter>	[assignment: list of cryptographic operations]		[assignment: cryptographic key sizes]	[assignment: list of standards]
ECDSA_SIG	EC signature generation	ECDSA	160-521 bits	[FIPS 186-4], ch. 6.4
ECDSA_VER	EC signature	ECDSA	160-521 bits	[FIPS 186-4], ch. 6.4



### Security Requirements (ASE\_REQ)

<iter></iter>	[assignment: list of cryptographic operations]		[assignment: cryptographic key sizes]	[assignment: list of standards]
	verification			
ECDH	key agreement	ECDH	160-521 bits	[SP 800-56A], ch. 5.7.1.2 without cofactor multiplication
PACE_IM	PACE integrated mapping	PACE integrated mapping	160-521 bits	[ICAO], Appendix B.2

*Note:* The ECDSA\_SIG and ECDSA\_VER operations will not perform a hash calculation of the input message.

*Note:* The ECDH operation does not perform cofactor multiplication. In case of curves with cofactor > 1, the embedded software must provide appropriate means to prevent the small subgroup attacks.

The following table lists the certified elliptic curves. Please note that the CryptoSuite supports any curve in short Weierstrass form up to 521 bits.

#### Table 51Certified elliptic curves

Curve	Reference
NIST curves over prime fields	[FIPS 186-4]
Brainpool curves	[RFC 5639]
Koblitz secp256k1	[SEC2]
ANSII FRP256V1	[ANSSI]
BN P256	[ISO15946], clause 7.3
W-25519	[SP 800-186]

#### Table 52 FCS\_CKM.1/CS/ECC

FCS_CKM.1/CS/ECC	Cryptographic key generation
Hierarchical to	No other components.
Dependencies	FCS_CKM.2 or FCS_COP.1]
-	FCS_CKM.4
FCS_CKM.1.1/CS/ECC	The TSF shall generate cryptographic keys in accordance with a specified cryptographic key generation algorithm <u>EC key</u>
	<u>generation</u> and specified cryptographic key sizes of <u>160-521 bits</u> <sup>2</sup>
	that meet the following: [FIPS 186-4], ch. B.4.1 <sup>3</sup> .

*Note:* The ECDH operation returns the y-coordinate in addition to the x-coordinate.

<sup>&</sup>lt;sup>1</sup> [assignment: cryptographic key generation algorithm]

<sup>&</sup>lt;sup>2</sup> [assignment: cryptographic key sizes]

<sup>&</sup>lt;sup>3</sup> [assignment: list of standards]



# 6.1.12.5 Hash

This section describes hash related algorithms provided by the CryptoSuite.

Table 53	FCS_COP.1/CS/Hash/ <iter></iter>
I able 55	$\Gamma \cup \Box \cup \Box \cup \Gamma \cup I \cap \Box \cap \Box \cup I \cap \Box \cap \Box \cap \Box \cap \Box \cup I \cap \Box \cap \Box \cup \Box \cup \Box \cap \Box \cup \Box \cap \Box \cap \Box \cap \Box \cap \Box$

FCS_COP.1/CS/Hash/ <iter></iter>	Cryptographic operation
Hierarchical to	No other components.
Dependencies	[FDP_ITC.1 or FDP_ITC.2 or FCS_CKM.1]
	FCS_CKM.4
FCS_COP.1.1/CS/Hash/ <iter></iter>	The TSF shall perform [assignment: list of cryptographic operations] in accordance with a specified cryptographic algorithm [assignment: cryptographic algorithms] and cryptographic key sizes [assignment: cryptographic key sizes] that meet the following: [assignment: list of standards].

The operations performed in this SFR are defined in the following table. Please note that **<iter>** is a placeholder for different SFR iterations defined in the first column.

<iter></iter>	[assignment: list of cryptographic operations]	[assignment: cryptographic algorithms]	[assignment: cryptographic key sizes]	[assignment: list of standards]
SHA1	Hash digest	SHA-1	none	[FIPS 180-4]
SHA2	Hash digest	SHA-224, SHA- 256, SHA-384, SHA-512, SHA- 512/224, SHA- 512/256	none	[FIPS 180-4]

 Table 54
 Cryptographic table for FCS\_COP.1/CS/Hash/<iter>

### 6.1.12.6 Random

This section describes random number generation provided by the CryptoSuite.

FCS_RNG.1/CS/PTG2	Random Number Generation
Hierarchical to	No other components.
Dependencies	No dependencies.
FCS_RNG.1.1/CS/PTG2	The TSF shall provide a physical random number generator that implements: (PTG.2.1) A total failure test detects a total failure of entropy source immediately when the RNG has started. When a total failure is detected, no random numbers will be output. (PTG.2.2) If a total failure of the entropy source occurs while the RNG is being operated, the RNG <u>prevents the output of any internal</u>

Table 55FCS\_RNG.1/CS/PTG2

Security Target Lite

# Security Requirements (ASE\_REQ)



FCS_RNG.1/CS/PTG2	Random Number Generation	
	random number that depends on some raw random numbers that have been generated after the total failure of the entropy source <sup>1</sup> . (PTG.2.3) The online test shall detect non-tolerable statistical defects of the raw random number sequence (i) immediately when the RNG has started, and (ii) while the RNG is being operated. The TSF must not output any random numbers before the power-up online test has finished successfully or when a defect has been detected.	
	(PTG.2.4) The online test procedure shall be effective to detect non- tolerable weaknesses of the random numbers soon.	
	(PTG.2.5) The online test procedure checks the quality of the raw random number sequence. It is triggered <u>continuously</u> <sup>2</sup> . The online test is suitable for detecting non-tolerable statistical defects of the statistical properties of the raw random numbers within an acceptable period of time.	
FCS_RNG.1.2/CS/PTG2	The TSF shall provide <u>32-bit numbers<sup>3</sup></u> that meet	
	(PTG.2.6) Test procedure A <u>(None)<sup>4</sup></u> does not distinguish the internal random numbers from output sequences of an ideal RNG. (PTG.2.7) The average Shannon entropy per internal random bit exceeds 0.997.	

*Note:* The PTG.2 API provided by the CryptoSuite is only a wrapper to the hardware-provided PTG.2 defined in section 6.1.1.

FCS_RNG.1/CS/PTG3	Random number generation	
Hierarchical to	No other components.	
Dependencies	No dependencies.	
FCS_RNG.1.1/CS/PTG3	The TSF shall provide a hybrid physical random number generator that implements:	
	(PTG.3.1) A total failure test detects a total failure of entropy source immediately when the RNG has started. When a total failure is detected, no random numbers will be output.	
	(PTG.3.2) If a total failure of the entropy source occurs while the RNG is being operated, the RNG <u>prevents the output of any internal random</u> <u>number that depends on some raw random numbers that have been</u> <u>generated after the total failure of the entropy source<sup>5</sup></u> .	
	(PTG.3.3) The online test shall detect non-tolerable statistical defects of the raw random number sequence (i) immediately when the RNG has	

### Table 56FCS\_RNG.1/CS/PTG3

<sup>4</sup> [assignment: additional standard test suites]

<sup>&</sup>lt;sup>1</sup> [selection: prevents the output of any internal random number that depends on some raw random numbers that have been generated after the total failure of the entropy source, generates the internal random numbers with a post-processing algorithm of class DRG.2 as long as its internal state entropy guarantees the claimed output entropy]

<sup>&</sup>lt;sup>2</sup> [selection: externally, at regular intervals, continuously, applied upon specified internal events]

<sup>&</sup>lt;sup>3</sup> [selection: bits, octets of bits, numbers [assignment: format of the numbers]]

<sup>&</sup>lt;sup>5</sup> [selection: prevents the output of any internal random number that depends on some raw random numbers that have been generated after the total failure of the entropy source, generates the internal random numbers with a post-processing algorithm of class DRG.2 as long as its internal state entropy guarantees the claimed output entropy]

Security Target Lite

### Security Requirements (ASE\_REQ)

infineon
----------

FCS_RNG.1/CS/PTG3	Random number generation	
	started, and (ii) while the RNG is being operated. The TSF must not output any random numbers before the power-up online test and the seeding of the DRG.3 post-processing algorithm have been finished successfully or when a defect has been detected.	
	(PTG.3.4) The online test procedure shall be effective to detect non- tolerable weaknesses of the random numbers soon.	
	<ul> <li>(PTG.3.5) The online test procedure checks the raw random number sequence. It is triggered <u>continuously1</u>. The online test is suitable for detecting non-tolerable statistical defects of the statistical properties of the raw random numbers within an acceptable period of time.</li> <li>(PTG.3.6) The algorithmic post-processing algorithm belongs to Class DRG.3 with cryptographic state transition function and cryptographic output function, and the output data rate of the post-processing algorithm shall not exceed its input data rate.</li> </ul>	
FCS_RNG.1.2/CS/PTG3	The TSF shall provide <u>numbers in 32-bit packets<sup>2</sup></u> that meet: (PTG.3.7) Statistical test suites cannot practically distinguish the internal random numbers from output sequences of an ideal RNG. The internal random numbers must pass test procedure A <u>(none)<sup>3</sup></u> . (PTG.3.8) The internal random numbers shall <u>use PTRNG of class PTG.2</u> <u>as random source for the post processing<sup>4</sup></u> .	

### Table 57FCS\_RNG.1/CS/DRG3

FCS_RNG.1/CS/DRG3	Random number generation	
Hierarchical to	No other components.	
Dependencies	No dependencies.	
FCS_RNG.1.1/CS/DRG3	The TSF shall provide a deterministic random number generator that implements: (DRG.3.1) If initialized with a random seed <u>using a PTRNG of class</u> <u>PTG.2 as random source<sup>5</sup></u> , the internal state of the RNG shall <u>have at</u> <u>least 100 bit of entropy<sup>6</sup></u> . (DRG.3.2) The RNG provides forward secrecy. (DRG.3.3) The RNG provides backward secrecy even if the current	
FCS_RNG.1.2/CS/DRG3	internal state is known. The TSF shall provide numbers that meet:	
rc3_khd.1.2/03/DKd3	(DRG.3.4) The RNG, initialized with a random seed, <u>where the seed has</u> at least 100 bit of entropy and is derived by a PTG.2 certified PTRNG <sup>7</sup>	

<sup>&</sup>lt;sup>1</sup> [selection: externally, at regular intervals, continuously, upon specified internal events]

<sup>&</sup>lt;sup>2</sup> [selection: bits, octets of bits, numbers [assignment: format of the numbers]]

<sup>&</sup>lt;sup>3</sup> [assignment: additional test suites]

<sup>&</sup>lt;sup>4</sup> [selection: use PTRNG of class PTG.2 as random source for the post-processing, have [assignment: work factor], require [assignment: guess work]]

<sup>&</sup>lt;sup>5</sup> [selection: using a PTRNG of class PTG.2 as random source, using a PTRNG of class PTG.3 as random source, using an NPTRNG of class NTG.1 [assignment: other requirements for seeding]]

<sup>&</sup>lt;sup>6</sup> [selection: have [assignment: amount of entropy], have [assignment: work factor], require [assignment: guess work]]

<sup>&</sup>lt;sup>7</sup> [assignment: requirements for seeding]



#### Security Requirements (ASE\_REQ)

FCS_RNG.1/CS/DRG3	Random number generation	
	generates output for which $2^{481}$ strings of bit length 128 are mutually different with probability that is greater than $1 - 2^{(-24)^2}$	
	(DRG.3.5) Statistical test suites cannot practically distinguish the random numbers from the output sequences of an ideal RNG. The random numbers must pass test procedure A <u>and the U.S. National</u> <u>Institute of Standards and Technology (NIST) test suite for RNGs used</u> <u>for cryptographic purposes [SP 800-22]<sup>3</sup></u> .	

#### Table 58FCS\_RNG.1/CS/DRG4

FCS_RNG.1/CS/DRG4	Random number generation	
Hierarchical to	No other components.	
Dependencies	No dependencies.	
FCS_RNG.1.1/CS/DRG4	<ul> <li>The TSF shall provide a hybrid deterministic random number generator that implements:</li> <li>(DRG.4.1) The internal state of the RNG shall <u>use PTRNG of class PTG.2</u> as random source<sup>4</sup>.</li> <li>(DRG.4.2) The RNG provides forward secrecy.</li> <li>(DRG.4.3) The RNG provides backward secrecy even if the current internal state is known.</li> <li>(DRG.4.4) The RNG provides enhanced forward secrecy <u>on demand<sup>5</sup></u>.</li> <li>(DRG.4.5) The internal state of the RNG is seeded by an <u>PTRNG of class PTG.2<sup>6</sup></u>.</li> </ul>	
FCS_RNG.1.2/CS/DRG4	The TSF shall provide numbers that meet: (DRG.4.6) The RNG generates output for which $2^{487}$ strings of bit length 128 are mutually different with probability <u>that is greater than</u> $1 - 2^{(-24)8}$ . (DRG.4.7) Statistical test suites cannot practically distinguish the random numbers from the output sequences of an ideal RNG. The random numbers must pass test procedure A <u>and the U.S. National</u> <u>Institute of Standards and Technology (NIST) test suite for RNGs used</u> <u>for cryptographic purposes [SP 800-22]<sup>9</sup></u> .	

### 6.2 Security assurance requirements

In the following Table 59, the security assurance requirements and compliance rationale for augmented refinements are given.

Release

<sup>&</sup>lt;sup>1</sup> [assignment: number of strings]

<sup>&</sup>lt;sup>2</sup> [assignment: probability]

<sup>&</sup>lt;sup>3</sup> [assignment: probability]

<sup>&</sup>lt;sup>4</sup> [selection: use PTRNG of class PTG.2 as random source, have [assignment: work factor], require [assignment: guess work]]

<sup>&</sup>lt;sup>5</sup> [selection: on demand, on condition [assignment: condition], after [assignment: time]]

<sup>&</sup>lt;sup>6</sup> [selection: internal entropy source, PTRNG of class PTG.2, PTRNG of class PTG.3, [other selection]]

<sup>&</sup>lt;sup>7</sup> [selection: internal entropy source, PTRNG of class PTG.2, PTRNG of class PTG.3, [other selection]]

<sup>&</sup>lt;sup>8</sup> [assignment: probability]

<sup>&</sup>lt;sup>9</sup> [assignment: additional test suites]

Security Target Lite

# Security Requirements (ASE\_REQ)



Table 59SAR list and refinements

SAR	Refinement		
ADV_ARC.1	Refined in [PP0084]		
ADV_FSP.5	The refinement of ADV_FSP.4 from [PP0084] can also be applied to the assurance level EAL 6 comprising ADV_FSP.5. The assurance component ADV_FSP.4 is extended to ADV_FSP.5 with aspects regarding the level of description. ADV_FSP.5 requires a semi-formal description in addition. The refinement is still valid.		
ADV_IMP.2	The refinement of ADV_IMP.1 in [PP0084] requires the evaluator to check for completeness. In case of ADV_IMP.2 the entire implementation representation has to be provided anyhow. A check for completeness is also applicable in case the entire implementation representation is provided.		
ADV_INT.3	No refinement		
ADV_TDS.5	No refinement		
ADV_SPM.1	No refinement		
AGD_OPE.1	Refined in [PP0084]		
AGD_PRE.1	Refined in [PP0084]		
ALC_CMC.5	The refinement of ALC_CMC.4 from [PP0084] details how configuration management has to be also applied to production. This is also applicable for ALC_CMC.5. ALC_CMC.5 is not specifically focused on production.		
ALC_CMS.5	The refinement of ALC_CMS.4 from [PP0084] can also be applied to the assurance level EAL 6 comprising ALC_CMS.5. The assurance package ALC_CMS.4 is extended to ALC_CMS.5 with aspects regarding the configuration control system for the TOE. The refinement is still valid.		
ALC_DEL.1	Refined in [PP0084]		
ALC_DVS.2	Refined in [PP0084]		
ALC_FLR.1	No refinement		
ALC_LCD.1	No refinement		
ALC_TAT.3	No refinement		
ASE_CCL.1	No refinement		
ASE_ECD.1	No refinement		
ASE_INT.1	No refinement		
ASE_OBJ.2	No refinement		
ASE_REQ.2	No refinement		
ASE_SPD.1	No refinement		
ASE_TSS.1	No refinement		
ATE_COV.3	The refinement of ATE_COV.2 in [PP0084] clarifies how to deal with testing of security mechanisms for physical protection. It further requests the TOE to be tested under different operating conditions. These refinements are also applicable for ATE_COV.3, which requires complete TSFI coverage.		
ATE_DPT.3	No refinement		
ATE_FUN.2	No refinement		
ATE_IND.2	No refinement		
AVA_VAN.5	Refined in [PP0084]		



# 6.2.1 Security Policy Model (SPM) details

[CC3] requires in ADV\_SPM.1.1D to define the not modelled SFRs.

The rational for the excluded SFRs are as follows:

- SFRs for cryptographic services are not modelled by convention
- SFRs for physical functions cannot be logically modelled
- SFRs for internal functions have no visible logical interface

The developer shall provide a formal security policy model for the <u>SFRs of this ST with the exception of the</u> <u>SFRs from the following table</u><sup>1</sup>.

SFR	Reason for exclusion		
FCS_RNG.1/*	cryptographic services		
FCS_COP.1/*	cryptographic services		
FCS_CKM.1/*	cryptographic services		
FCS_CKM.4/*	cryptographic services		
FPT_TST.1	physical function		
FRU_FLT.2	physical function		
FPT_FLS.1	physical function		
FPT_PHP.3	physical function		
FDP_SDC.1	physical function		
FDP_ITT.1	internal function		
FPT_ITT.1	Internal function		
FDP_IFC.1	Internal function		

#### Table 60SFRs excluded from SPM

Note: A star "\*" means all iterations of that SFR

# 6.3 Security requirements rationale

# 6.3.1 Rationale for the Security Functional Requirements

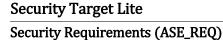
The security requirements rationale identifies the modifications and additions made to the rationale presented in [PP0084].

# 6.3.1.1 Additional SFRs related to O.Firewall

Table 61Rationale for SFRs related to O.Firewall

SFR	Rationale
FDP_ACC.2/AF	The SFR with the respective SFP require the implementation of an area- based memory access control.
FDP_ACF.1/AF	The SFR allows the TSF to enforce access to objects within the respective SFP based on security attributes and defines these attributes

<sup>&</sup>lt;sup>1</sup> [assignment: list of policies that are formally modelled] Release





SFR	Rationale
	and defines the rules based on these attributes that enable explicit decisions.
FMT_MSA.3/AF	The SFR requires that the TOE provides default values for the security attributes used in the SFP. Because the TOE is a hardware platform, these default values are generated by the reset procedure.
FMT_MSA.1/AF/S	The SFR requires that authorized users can manage TSF attributes. It ensures that the access control attributes associated to secure addresses can be managed only by code running in secure and privilege mode.
FMT_MSA.1/AF/NS	The SFR requires that authorized users can manage TSF attributes. It ensures that the access control attributes associated to non-secure addresses can be managed by code running in secure or non-secure privilege mode.
FMT_SMF.1/AF	The SFR is used for the specification of the management functions to be provided by the TOE. Being a hardware platform, the TOE allows the management of the security attributes by making the hardware registers accessible to software to enable modification.
FMT_SMR.1/AF	This SFR defines the roles used for management of the security attributes. The roles are defined by the security attribute of the fetch address of the CPU instruction.

# 6.3.1.2 Additional SFRs related to O.Ctrl\_Auth\_Loader

Table 62 Rationale for additional SFRs related to O.Ctrl_Auth_Loa
---

SFR	Rationale
FMT_MTD.1/Loader	This SFR requires that the TOE provides management functions for modification and deletion of authentication keys.
FMT_SMR.1/Loader	This SFR requires that the roles to management keys are defined
FMT_SMF.1/Loader	This SFR requires that the key management functions are defined
FIA_UID.2/Loader	This SFR requires that management functions can only be executed by authorized roles.

# 6.3.1.3 Additional SFRs related to O.Phys-Manipulation

The FPT\_TST.1 component allows that particular parts of the security mechanisms and functions provided by the TOE can be tested after TOE delivery. This feature is important to detect direct physical manipulations by a FIB device in order to disable the alarm system of the chip.

# 6.3.1.4 Additional SFRs related to O.AES

The optional CryptoSuite provides the AES chaining modes ECB, CTR, CBC and CFB. The associated SFRs are FCS\_COP.1/CS/AES/ENC and FCS\_CKM.4/CS/AES from chapter 6.1.12.1.

# 6.3.1.5 Additional SFRs related to O.AES-CMAC

The optional CryptoSuite provides the AES CMAC. The associated SFR are FCS\_COP.1/CS/AES/MAC from chapter 6.1.12.1 and FCS\_CKM.4/CS/AES from chapter 6.1.12.1.

Security Requirements (ASE\_REQ)



# 6.3.1.6 Additional SFRs related to 0.FFC

The optional CryptoSuite provides Finite Field cryptographic services. The associated SFRs are defined in chapter 6.1.12.2.

# 6.3.1.7 Additional SFRs related to O.RSA

The optional CryptoSuite provides RSA functions. The associated SFRs are defined in chapter 6.1.12.3.

# 6.3.1.8 Additional SFRs related to O.ECC

The optional CryptoSuite provides ECC functions. The associated SFRs are defined in chapter 6.1.12.4.

# 6.3.1.9 Additional SFRs related to O.Hash

The optional CryptoSuite provides Hash functions. The associated SFRs are defined in chapter 6.1.12.5.

# 6.3.1.10 Additional SFRs related to O.RND

The optional CryptoSuite provides random functions. The associated SFRs are defined in chapter 6.1.12.6.

# 6.3.1.11 Additional SFRs related to O.MISE

Appnotes show how to efficiently implement cryptographic functions with the MISE instructions. The associated SFRs are defined in chapter 6.1.3.

# 6.3.2 Dependencies of Security Functional Requirements

The dependencies of the SFRs which are defined in [PP0084] are resolved in [PP0084], ch. 6.3.2. The following table lists the dependencies of the additional SFRs which are defined in this ST.

SFR	Dependencies	Rationale
FDP_ACC.2/AF	FDP_ACF.1	Fulfilled by FDP_ACF.1/AF
FDP_ACF.1/AF	FDP_ACC.1	Fulfilled by FDP_ACC.2/AF, which is hierarchically higher
FMT_MSA.3/AF	FMT_MSA.1	Fulfilled by FMT_MSA.1/AF/S and FMT_MSA.1/AF/NS
	FMT_SMR.1	Fulfilled by FMT_SMF.1/AF
FMT_MSA.1/AF/S FMT_MSA.1/AF/NS	FDP_ACC.1 or FDP_IFC.1	Fulfilled by FDP_ACC.2/AF, which is hierarchically higher
	FMT_SMR.1	Fulfilled by FMT_SMF.1/AF
	FMT_SMF.1	Fulfilled by FMT_SMF.1/AF
	FMT_SMR.1	Fulfilled by FMT_SMF.1/AF
	FMT_SMF.1	Fulfilled by FMT_SMF.1/AF
FMT_SMR.1/AF	FIA_UID.1	The dependency is satisfied, because the role is identified by the execution context of the processor.
FMT_SMF.1/AF	None	No dependency
FDP_ACC.1/Loader	FDP_ACF.1	Fulfilled by FDP_ACF.1/Loader
FDP_ACF.1/Loader	FMT_MSA.3	Not applicable, because there are no security attributes defined
FMT_MTD.1/Loader	FMT_SMR.1	Fulfilled by FMT_SMR.1/Loader
	FMT_SMF.1	Fulfilled by FMT_SMF.1/Loader
FMT_SMR.1/Loader	FIA_UID.1	Fulfilled by FIA_UID.2/Loader

Table 63Dependencies of SFRs

Security Requirements (ASE\_REQ)



SFR	Dependencies	Rationale
FMT_SMF.1/Loader	None	No dependency
FIA_UID.2/Loader	None	No dependency
FPT_TST.1	None	No dependency
FCS_COP.1/AES	FCS_CKM.4	Fulfilled by FCS_CKM.4
	[FDP_ITC.1 or FDP_ITC.2 or FCS_CKM.1]	The TOE does not provide services to generate symmetric keys. This will be done by the embedded software for the composite TOE.
FCS_CKM.4	[FDP_ITC.1 or FDP_ITC.2 or FCS_CKM.1]	The TOE does not provide services to generate or import symmetric keys. This will be done by the embedded software for the composite TOE.
FCS_COP.1/SHA2	FCS_CKM.4	n/A, as a hash function does not use keys.
	[FDP_ITC.1 or FDP_ITC.2 or FCS_CKM.1]	n/A, as a hash function does not use keys.
FCS_COP.1/ASCON	FCS_CKM.4	The TOE does not provide services to destroy symmetric ASCON keys. This will be done by the embedded software for the composite TOE.
	[FDP_ITC.1 or FDP_ITC.2 or FCS_CKM.1]	The TOE does not provide services to generate symmetric keys. This will be done by the embedded software for the composite TOE.
FCS_COP.1/CS/AES/ <iter></iter>	FCS_CKM.4	Fulfilled by FCS_CKM.4/CS/AES
	[FDP_ITC.1 or FDP_ITC.2 or FCS_CKM.1]	The TOE does not provide services to generate or import symmetric keys. This will be done by the embedded software for the composite TOE.
FCS_CKM.4/CS/AES	[FDP_ITC.1 or FDP_ITC.2 or FCS_CKM.1]	The TOE does not provide services to generate or import symmetric keys. This will be done by the embedded software for the composite TOE.
FCS_COP.1/CS/FFC/ <iter></iter>	FCS_CKM.4	The TOE does not provide services to destroy FFC keys. This will be done by the embedded software for the composite TOE.
	[FDP_ITC.1 or FDP_ITC.2 or FCS_CKM.1]	The TOE does not provide services to generate or import FFC keys. This will be done by the embedded software for the composite TOE.
FCS_COP.1/CS/RSA/ <iter></iter>	FCS_CKM.4	The TOE does not provide services to destroy RSA keys. This will be done by the embedded software for the composite TOE.
	[FDP_ITC.1 or FDP_ITC.2 or FCS_CKM.1]	Fulfilled by FCS_CKM.1/CS/RSA/ <iter></iter>
FCS_CKM.1/CS/RSA/ <iter></iter>	FCS_CKM.2 or FCS_COP.1]	Fulfilled by FCS_COP.1/CS/RSA/ <iter></iter>
	FCS_CKM.4	The TOE does not provide services to destroy RSA keys. This will be done by the embedded software for the composite TOE.
FCS_COP.1/CS/ECC/ <iter></iter>	FCS_CKM.4	The TOE does not provide services to destroy ECC keys. This will be done by the embedded software for the composite TOE.





SFR	Dependencies	Rationale
	[FDP_ITC.1 or FDP_ITC.2 or FCS_CKM.1]	Fulfilled by FCS_CKM.1/CS/ECC/ <iter></iter>
FCS_CKM.1/CS/ECC/ <iter></iter>	FCS_CKM.2 or FCS_COP.1]	Fulfilled by FCS_COP.1/CS/ECC/ <iter></iter>
	FCS_CKM.4	The TOE does not provide services to destroy ECC keys. This will be done by the embedded software for the composite TOE
FCS_COP.1/CS/Hash/ <iter></iter>	FCS_CKM.4	n/A, as a hash function does not use keys.
	[FDP_ITC.1 or FDP_ITC.2 or FCS_CKM.1]	n/A, as a hash function does not use keys.
FCS_RNG.1/CS/PTG2	None	No dependency
FCS_RNG.1/CS/PTG3	None	No dependency
FCS_RNG.1/CS/DRG3	None	No dependency
FCS_RNG.1/CS/DRG4	None	No dependency

# 6.3.3 Rationale of the Assurance Requirements

The TOE is a typical security IC as defined in [PP0084]. The rationale for EAL level and augmentation is as follows.

An assurance level EAL6 with the augmentations ALC\_FLR.1 is required for this type of TOE since it is intended to defend against highly sophisticated attacks without a protective environment. This evaluation assurance package was selected to permit a developer to gain maximum assurance from positive security engineering based on good commercial practices. In order to provide a meaningful level of assurance that the TOE provides an adequate level of defence against such attacks, the evaluators should have access to all information regarding the TOE including the TSF internals, the low level design and source code including the testing of the modular design. Additionally the mandatory technical document [JIL] shall be taken as a basis for the vulnerability analysis of the TOE.

TOE Summary Specification (ASE\_TSS)



# 7 TOE Summary Specification (ASE\_TSS)

The product overview is given in section 1.3.1. The Security Features are described below and the relation to the security functional requirements is shown. The TOE is equipped with the following security features to meet the security functional requirements:

Table 04 TOE Security reatures		
Security Feature	ature Description	
SF_DPM	Device Phase Management	
SF_PS	Protection against Snooping	
SF_PMA	Protection against Modification Attacks	
SF_PLA	Protection against Logical Attacks	
SF_HC	Hardware provided Cryptography	
SF_CS	CryptoSuite Services	

### Table 64 TOE Security Features

# 7.1 SF\_DPM: Device Phase Management

The life cycle of the TOE is split up into several phases (see [PP0084], ch. 1.2.3). Chip development and production (phase 2, 3, 4) and final use (phases 4-7) is a rough split-up from the TOE point of view. These phases are implemented in the TOE as test mode (phase 3) and user mode (phases 4-7). In addition a chip identification mode exists which is active in all phases. The chip identification data (O.Identification) is stored in a non-modifiable configuration page area of the non-volatile memory. Further TOE configuration data is stored in the same area. In addition, user initialization data can be stored in the NVM during the production phase as well. During this first data programming, the TOE is still in the secured environment and in test mode.

The covered security functional requirement is FAU\_SAS.1 "Audit storage".

During start-up of the TOE the decision for one of the various operation modes is taken dependent on phase identifiers. The decision of accessing a certain mode is defined as phase entry protection. The phases follow also a defined and protected sequence. The sequence of the phases is protected by means of authentication.

The covered security functional requirements are FMT\_LIM.1 and FMT\_LIM.2.

During the production phase (phase 3 and 4) or after the delivery to the customer (phase 5 or phase 6), the TOE provides the possibility to download a user specific encryption key and user code and data into the empty (erased) NVM area as specified by the associated control information of the Flash Loader software. Alternatively in case the user has ordered TOE derivatives without Flash Loader, software download by the user (phase 5 or phase 6) is disabled and all user data of the embedded software is stored on the TOE at Infineon premises. In case the user has ordered the TOE derivatives with Flash Loader enabled, the Flash Loader may either be received in a way, which requires an authentic Pinletter and authentication afterwards, or it may be received in a state, which immediately requires successful mutual authentication. The Pinletter process can exchange the default authentication key. Successful authentication is required before being able to use the download functionality of the Flash Loader. Once authenticated, the functionality to exchange the Flash Loader keys depending on the user's identity is enabled. One of the keys, which can be exchanged is the Image Provider key. This key is used to decrypt and verify the integrity protected and encrypted download image. The authenticated user may also invalidate authentication keys depending on the user's identity. After finishing the download operation, the Flash Loader has to be permanently deactivated prior delivery to the end user, so that no further load operation with the Flash Loader is possible. The Flash Loader uses AES CCM mode [SP 800-38C] for encryption and integrity protection of payload and for authentication. For key usage diversification, the Flash Loader uses key derivation according to [SP 800-108].



### TOE Summary Specification (ASE\_TSS)

The covered security functional requirements are FMT\_LIM.1/Loader, FMT\_LIM.2/Loader, FTP\_ITC.1, FDP\_UCT.1, FDP\_UIT.1, FDP\_ACC.1/Loader, FDP\_ACF.1/Loader, FMT\_MTD.1/Loader, FMT\_SMR.1/Loader, FMT\_SMF.1/Loader, FIA\_UID.2/Loader and FIA\_API.1.

Note that the SFRs FTP\_ITC.1, FDP\_UCT.1, FDP\_UIT.1, FDP\_ACC.1/Loader, FDP\_ACF.1/Loader, FMT\_MTD.1/Loader, FMT\_SMR.1/Loader, FMT\_SMF.1/Loader, FIA\_UID.2/Loader and FIA\_API.1 are only part of the TOE if the flash loader is active.

Each operation phase is protected by means of authentication and encryption.

The covered security functional requirements are FDP\_ITT.1 and FPT\_ITT.1.

# 7.2 SF\_PS: Protection against Snooping

All contents of the memories RAM, ROM and NVM of the TOE are encrypted on chip to protect them against data analysis. The encryption of the memory content is done by the MCICE using a proprietary cryptographic algorithm. A complex key management and address scrambling provides protection against cryptographic analysis attacks. All security relevant transfers via the peripheral bus are dynamically masked and thus protected against readout and analysis. Leakage of data dependent code execution can be reduced by employing specific hardware features.

In addition, the Masked Instruction Set Extension (MISE) coprocessor provides an Armv8-M Custom Data path Extension (CDE) with side-channel improved (masked) variants of common 32-bit instructions. This will provide additional means for the embedded software to minimize side channel leakage.

The covered security functional requirements are FDP\_SDC.1, FDP\_IFC.1, FPT\_PHP.3, FPT\_ITT.1, FPT\_FLS.1 and FDP\_ITT.1.

Most components of the design are synthesized to disguise allocation of elements to certain modules of the IC. Physical regularity of the logic functions is thereby removed. The covered security functional requirement is FPT\_PHP.3.

A further protective design method used is security optimized wiring. Certain security-critical wires have been identified and protected by special routing measures against probing. Additionally specific signal lines, required to operate the device, are embedded into shield lines of the chip to prevent successful probing. The covered security functional requirements are FPT\_PHP.3, FPT\_ITT.1, FDP\_ITT.1 and FDP\_IFC.1.

A low system frequency sensor FSE is implemented to prevent the TOE from single stepping. The sensor is tested by the User Mode Security Life Control UMSLC. The UMSLC library provides some wrapper functionality around the UMSLC hardware part containing measures against fault attacks. The covered security functional requirements are FPT\_PHP.3 and FPT\_FLS.1.

# 7.3 SF\_PMA: Protection against Modifying Attacks

The TOE has implemented a dual CPU running in lockstep mode and registers protected with 32 bit EDC. This mechanism reliably detects attacks on the code flow and data processed by the CPU. In the case of a detected attack, the TOE enters the secure state.

The TOE is equipped with a 28 bit EDC in RAM, a 28 bit EDC in NVM and a 32 bit EDC in ROM, which is realized in the MCICE peripheral. The EDC detects detect single- and multi-bit errors. In the case of an EDC error, the TOE enters the secure state.

The covered security functional requirements are FRU\_FLT.2, FPT\_PHP.3 and FDP\_SDI.2.

A life test on internal security features is provided – it is called User Mode Security Life Control (UMSLC), which checks alarm lines for correct operation. This test can be triggered by user software during normal operation or via the UMSLC lib. If physical manipulation or a physical probing attack is detected, the TOE enters the secure state (as defined in chapter 6.1.5). To further decrease the risk of manipulation and tampering of the detection system a redundant alarm propagation and system deactivation is provided.



**TOE Summary Specification (ASE\_TSS)** 

The covered security functional requirements are FPT\_FLS.1, FPT\_PHP.3 and FPT\_TST.1

The Instruction Stream Signature Checking (ISS) calculates a hash over all executed instructions and automatically checks the correctness of this hash value. If the code execution follows an illegal path an alarm is triggered. This feature can optionally be used for program flow integrity protection but it is not needed as the dual CPU and memory EDC mechanisms are far better suited to detect such attacks.

The Online Configuration Check (OCC) function controls the modification of relevant system settings. It is also useful as a measure against fault attacks and accidental changes. The content of the protected registers is permanently hashed and checked against a reference value. A violation generates an alarm event and leads to the secure state.

The TOE supports dynamical locking of dedicated peripherals. This way data flow between CPU and peripherals can be controlled. Manipulations utilizing access to specific peripherals can be prevented with this locking mechanism.

As physical effects or manipulative attacks may also target the program flow of the user software, a watchdog timer and a check point register are implemented. These features allow the user to check the correct processing time and the integrity of the program flow of the user software.

The covered security functional requirements are FPT\_FLS.1, FDP\_IFC.1, FPT\_ITT.1, FDP\_ITT.1 and FPT\_PHP.3.

The HSL provides tearing safe write operations which can be utilized by the embedded software.

The covered security functional requirement is FPT\_PHP.3.

The correct function of the TOE is only given in the specified range of environmental operating parameters. To prevent an attack exploiting that circumstance the TOE is equipped with a temperature sensor, glitch sensor and voltage sensor as well as backside light detection. The TOE falls into the defined secure state in case of a specified range violation. The defined secure state causes the chip internal reset process.

The covered security functional requirements are FRU\_FLT.2 "Limited fault tolerance" and FPT\_FLS.1 "Failure with preservation of secure state".

#### 7.4 SF\_PLA: Protection against Logical Attacks

The TOE implements the Armv8-M Memory Protection Unit (MPU) with 8 regions and the Security Attribution Unit (SAU) with 8 regions according to [Armv8-M], ch. B10.

The SAU contains an Implementation Defined Attribution Unit (IDAU). The IDAU exempts the address ranges 4000 0000H - 5FFF FFFFH and A000 0000H - FFFF FFFFH from Security attribution.

During each start-up of the TOE the address ranges and MPU access rights are initialized by the Boot Software (BOS) with predefined values. The BOS maps a small region containing the start-up code for access of privilege software.

The SAU is disabled and all addresses are marked secure and non-secure not callable.

The covered security functional requirements are FDP ACC.2/AF, FDP ACF.1/AF, FMT MSA.1/AF/S, FMT\_MSA.1/AF/NS, FMT\_MSA.3/AF, FMT\_SMF.1/AF and FMT\_SMR.1/AF.

#### 7.5 SF\_HC: Hardware provided cryptography

The TOE is equipped with a random number generator as defined in the SFRs FCS RNG.1/TRNG in chapter 6.1.1.

The covered security functional requirement is FCS\_RNG.1/TRNG.

The TOE supports the encryption and decryption in accordance with the Advanced Encryption Standard (AES) and cryptographic key sizes of 128 bits or 192 bits or 256 bits that meet the standards as defined in chapter 6.1.2. Release



**TOE Summary Specification (ASE\_TSS)** 

The covered security functional requirement are FCS\_COP.1/AES and FCS\_CKM.4.

An SHA-256 algorithm and the Ascon [ASCON] lightweight cipher are implemented as app notes using MISE instructions in leakage sensitive parts of the code.

The covered security functional requirement are FCS\_COP.1/SHA2 and FCS\_COP.1/ASCON.

# 7.6 SF\_CS: CryptoSuite Services

The optional CryptoSuite utilizes the symmetric coprocessor and the asymmetric coprocessor of the hardware to implement standard cryptographic algorithms.

In the following text, the cryptographic functions of the optional CryptoSuite are listed. Only functions which provide security feature and therefore map to SFRs are listed in the following tables.

For details, please see the confidential Security Target [ST].

infineon

Hash values of libraries

# 8 Hash values of libraries

This chapter list the SHA256 hashes of the libraries from section 1.4.2.2.

#### Table 65SHA256 hash values

Lib	SHA256		
NRG™	3aec48b0449bc49e1f4e9c72390730108711ed450498bf9dffbbed1d342e06d0		
UMSLC	74091c50254bc348a48a2e261a125735dca41f2419cd9541c3e6fbfdff63b529		
HSL	5357585cff662d4dd45766bd682303ee31f66ebc41998a489b0124cef9b87e55		
CryptoSuite	CS-SLC21V24-sym-cipher-aes.lib:		
	SHA256=813987d5f09fdbb69fcbd1d4de2402c73eb43de0fe01ae8cca835d6fb75b483b		
	CS-SLC21V24-asym.lib:		
	SHA256=eb84da1d7e1e4d2baec138aff98b4082d433d9ebe7d9795b3096ea4978d18c36		
	CS-SLC21V24-asym-base.lib:		
	SHA256=d1c3f04086ff648bb9732b856005c0d44d71edc4d0075f1385f7e562dbb7973b		
	CS-SLC21V24-sym-cipher.lib:		
	SHA256=5fae87f9f20db28c9c62338768e175287911e4bc0fa49cd95fc9ee0d2a843085		
	CS-SLC21V24-sym-mac-cmac.lib:		
	SHA256=648445dbec46dcd9a64bf5c7daa0217d10d8ab8c08194b85289decdffa91ce87		
	CS-SLC21V24-sym-mac-cmac-aes.lib:		
	SHA256=0fa6c776353420e2311121eeddb90af88fa8884783bbdaf2c43ff8d1cbf40d6d		
	CS-SLC21V24-core.lib:		
	SHA256=76cb9dba00b405ecd4507cb7c379b2f2d86b3912574dfe2e11ab097f56a05525		
	CS-SLC21V24-rng-drbg.lib:		
	SHA256=1aa7a28e60c03354a1b32bfaa2e774e7ec36c9e7e638c2557070fb598f3223ce		
	CS-SLC21V24-asym-ecc.lib:		
	SHA256=df46ed2edfc613ae0ce600e52c7e4d58e06f9a5c6abe1515671f593061540d23		
	CS-SLC21V24-sym-hash.lib:		
	SHA256=4cc4dac52904aba7ce2a723ce595532abe084412a2b9f7f4df934d8d7a243f71		
	CS-SLC21V24-rng-hwrng.lib:		
	SHA256=2ee3319a7f62833aad52404c4afde35c7a7cd93007fa689ece47123e1f0db3a9		
	CS-SLC21V24-sym-mac.lib:		
	SHA256=36669b3b5d87ca895872d87fc75312222da301129db07c03a69ba8a11390255		
	CS-SLC21V24-rng.lib:		
	SHA256=3958f7a16a8ec33f3cb9ccc7d1ff6b8962eb955734494cb0784e3444d26ba36a		
	CS-SLC21V24-asym-rsa.lib:		
	SHA256=c5204e7e27a34dcac3a07e9fe76b9add15a7ebc6e43c6d699b73174164ad85da		
	CS-SLC21V24-sym-hash-sha.lib:		
	SHA256=8acdfe83c781d59a6e9ba845371a0a43bf9194631a5df254786e3627069230d1		
	CS-SLC21V24-sym.lib:		
	SHA256=1ff842fa8cbb28065a34a18cce0e1a416631ae318ad623f1cbfa667b55b88bab		
	CS-SLC21V24-asym-tlbx.lib:		
	SHA256=08ab038293fafc1a32db0a38a539090f93fac09607d4189c3abe274b5a364b6b		
SHA256 MISE	bf2bf8e7aec2d36217e2c7a1887dbdfceb0410f3ab219ebd1558f1e5c2029f66		

Security Target Lite

# Hash values of libraries

Lib	SHA256
Ascon-128 MISE	f2903982709f2eb0025336c5d7c3938a2f58b03e3d26dc2b2a8302558c446667



\_\_\_\_

Cryptographic Table



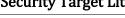
# 9 Cryptographic Table

### Table 66Cryptographic table

Purpose	Cryptographic operation	Key size in bits	Standards	
Confidentiality	AES in ECB mode provided by	128, 192,	[FIPS 197]	
	hardware	256	[SP 800-38A]	
Confidentiality	AES encryption and decryption in	128, 192,	[FIPS 197]	
	ECB, CBC, CTR, CFB mode	256	[SP 800-38A]	
Integrity	AES CMAC mode	128, 192, 256	[FIPS 197] [SP 800-38B]	
Confidentiality	RSAEP RSA encryption	1024-4224	[PKCS#1], ch. 5.1.1	
Confidentiality	RSADP RSA decryption with exponential representation	1024-2112	[PKCS#1], ch. 5.1.2, 2a	
Confidentiality	RSADP RSA decryption with CRT representation	1024-4224	[PKCS#1], ch. 5.1.2, 2b	
Integrity	RSA signature generation RSASP1	1024-4224	[PKCS#1], ch. 5.2.1, 2b	
Integrity	RSA signature verification RSAVP1	1024-4224	[PKCS#1], ch. 5.2.2	
Key generation	generate probably random primes p and q for RSA keys	512-20641	[FIPS 186-4], B.3.3 w/o step 1 <sup>2</sup>	
Key generation	generate RSA (N, d) parameters from p, q	1024-2112	[FIPS 186-4], B.3.1 [PKCS#1], 3.1, 3.2(1)	
Key generation	generate RSA CRT parameters from p, q	1024-4224	[FIPS 186-4], B.3.1 [PKCS#1], 3.1, 3.2(2)	
Primality test	Miller-Rabin primality test	512-2064 <sup>1</sup>	[FIPS 186-4], C.3.1	
		[FIPS 186-4], C.3.2		
Integrity	ECDSA signature generation	160-521	[FIPS 186-4], ch. 6.4	
Integrity	ECDSA signature verifications	160-521	[FIPS 186-4], ch. 6.4	
Key agreement	ECDH key agreement	160-521	[SP 800-56A], ch. 5.7.1.2	
Authenticated encryption	AES CCM	128	[SP 800-38C]	
Key agreement	Finite Field Diffie-Hellman	1024-2048	[PKCS#3], ch. 7.2	
Key derivation	KDF in counter mode with AES CMAC as PRF	128	[SP 800-108], ch. 5.1 [SP 800-38B], ch. 6.2	
Hash	SHA-1 Hash digest	N/A	[FIPS 180-4]	
Hash	SHA-2 Hash digest 224, 256, 384, 512, 512/224, 512/256 bits	N/A	[FIPS 180-4]	
Authenticated encryption	Ascon authenticated encryption	128	[ASCON]	
Random	Physical RNG PTG.2	N/A	[AIS 31]	

<sup>&</sup>lt;sup>1</sup> Size for each prime used in the RSA key. This means, the resulting RSA key can have size 1024 - 4128 bits.

<sup>&</sup>lt;sup>2</sup> Prime generation is only conformant to [FIPS 186-4], B.3.3 for prime Bitlength >= 1024; in case prime Bitlength < 1024 identical algorithm is used, but considered proprietary





# Cryptographic Table

Purpose	Cryptographic operation	Key size in bits	Standards
Random	Hybrid Physical RNG PTG.3	N/A	[AIS 31] [SP 800-90A]
Random	Deterministic RNG DRG.3	N/A	[AIS 20], [SP 800-90A]
Random	Hybrid Deterministic RNG DRG.4	N/A	[AIS 31] [SP 800-90A]

## Acronyms



# Acronyms

Acronym	Description	
AES	Advanced Encryption Standard	
CSP	Chip Scale Package	
ECC	Elliptic Curve Cryptography or Error Correction Code	
EDC	Error Detection Code	
FFC	Finite Field Cryptography	
ISS	Instruction Stream Signature	
MISE	Masked Instruction Set Extension	
MCICE	Memory Cache Confidentiality Integrity Engine	
MPU	Memory Protection Unit	
NVIC	Nested Vectored Interrupt Controller	
NVM	Non-Volatile Memory	
OCC	Online Configuration Check	
RAM	Random Access Memory	
RNG	Random Number Generator	
ROM	Read Only Memory	
RSA	Rivest Shamir Adleman	
SAU	Security Attribution Unit	
SE	Security Extension	
SPI	Serial Peripheral Interface	
SPM	Security Policy Model	
SWP	Single Wire Protocol	
TOE	Target Of Evaluation	
UMSLC	User Mode Security Life Control	

# References

[AIS 20]	Anwendungshinweise und Interpretationen zum Schema AIS 20, Version 3, 15.05.2013
	Bundesamt für Sicherheit in der Informationstechnik
[AIS 31]	Anwendungshinweise und Interpretationen zum Schema AIS 31, Version 3, 15.05.2013
	Bundesamt für Sicherheit in der Informationstechnik
[AIS 46]	Anwendungshinweise und Interpretationen zum Schema
	AIS 46, Version 3, 2013-12-04
	Bundesamt für Sicherheit in der Informationstechnik
[ANSSI]	ANSSI: "Avis relatif aux paramètres de courbes elliptiques définis par l'Etat français" in: Journal Officiel de la République Française (JORF)
[Armv8-M]	Arm® v8-M Architecture Reference Manual, ARM part number: AR100-DA-78000-r0p1-10eac0

Security Target Lite



## Acronyms

[ASCON]	Ascon v1.2 Submission to NIST, 2021-05-31	
[CC1]	Common Criteria for Information Technology Security Evaluation Part12: Security Functional Requirements; Version 3.1 Revision 5 April 2017, CCMB-2017-04-001	
[CC2]	Common Criteria for Information Technology Security Evaluation Part 2: Security Functional Requirements; Version 3.1 Revision 5 April 2017, CCMB-2017-04-002	
[CC3]	Common Criteria for Information Technology Security Evaluation Part 3: Security Assurance Requirements; Version 3.1 Revision 5 April 2017, CCMB-2017-04-003	
[FIPS 180-4]	NIST: FIPS publication 180-4: Secure Hash Standard (SHS), August 2015	
[FIPS 186-4]	NIST: FIPS publication 186-4: Digital Signature Standard (DSS), July 2013	
[FIPS 197]	Federal Information Processing Standards Publication, U.S. Department of Commerce, National Institute of Standards and Technology, Information Technology Laboratory (ITL), Advanced Encryption Standard (AES), FIPS PUB 197, as of 05/09/23	
[ICAO]	ICAO Doc 9303, Machine Readable Travel Document, 8 <sup>th</sup> edition, 2021, Part 11: Security Mechanisms for MRTDs	
[ISO15946]	ISO/IEC 15946-5:2022	
[ISO9798_2]	ISO/IEC 9798-2: 2008 - Information Technology - Security techniques - Entity authentication - Part 2: Mechanisms using authenticated encryption. Fourth edition 2019-06	
[JIL]	Joint Interpretation Library, Application of Attack Potential to Smartcards, Version 3.2 November 2022	
[PKCS#1]	PKCS #1: RSA Cryptography Standard, v2.2, October 27, 2012, RSA Laboratories	
[PKCS#3]	Diffie-Hellman Key-Agreement Standard An RSA Laboratories Technical Note Version 1.4 Revised November 1, 1993	
[PP0084]	Security IC Platform Protection Profile with Augmentation Packages Version 1.0, 13.01.2014, BSI-CC-PP-0084-2014	
[RFC 5639]	IETF: RFC 5639, Elliptic Curve Cryptography (ECC) Brainpool Standard Curves and Curve Generation, March 2010, http://www.ietf.org/rfc/rfc5639.txt	
[RFC 7748]	Internet Research Task Force (IRTF), Request for Comments: 7748, January 2016	
[SEC2]	SEC 2: Recommended Elliptic Curve Domain Parameters Certicom Research, January 27, 2010, Version 2.0	
[SP 800-108]	National Institute of Standards and Technology (NIST), Recommendation for Key Derivation Using Pseudorandom Functions, NIST SP 800-108r1, August 2022	
[SP 800-186]	NIST SP 800-186	
	Recommendations for Discrete Logarithm-based Cryptography: Elliptic Curve Domain Parameters, February 2023	
[SP 800-22]	National Institute of Standards and Technology(NIST), Technology Administration, US Department of Commerce, Special Publication 800-22, A Statistical Test Suite for Random and Pseudorandom Number Generators for Cryptographic Applications, in the revision 1a as of April 2010	

Security Target Lite



## Acronyms

[SP 800-38A]	National Institute of Standards and Technology (NIST), Technology Administration, U.S.
	Department of Data Encryption Standard, NIST Special Publication 800-38A, Edition 2001
[SP 800-38B]	National Institute of Standards and Technology (NIST), Special Publication 800-38B, May 2005
[SP 800-38C]	NIST SP 800-38C: Recommendation for Block Cipher Modes of Operation: The CCM Mode for Authentication and Confidentiality, 2004-05 (up-dated: 2007-07-20)
[SP 800-56A]	National Institute of Standards and Technology (NIST), Special Publication 800-56A, Revision 3, April 2018
[SP 800-90A]	NIST Special Publication 800-90A Revision 1 Recommendation for Random Number Generation Using Deterministic Random Bit Generators, June 2015
[ST]	IFX_CCI_000068h/80h G12 with optional CryptoSuite Security Target, rev 1.4.4, 2024-02-26

# **Revision history**

Rev.	Date	Description
1.4.4	2024-02-26	Released version

#### Trademarks

All referenced product or service names and trademarks are the property of their respective owners.

Edition 2024-02-26 Published by Infineon Technologies AG 81726 Munich, Germany

© 2024 Infineon Technologies AG. All Rights Reserved.

Do you have a question about this document? Email: dsscustomerservice@infineon.com

#### IMPORTANT NOTICE

The information given in this document shall in no event be regarded as a guarantee of conditions or characteristics ("Beschaffenheitsgarantie").

With respect to any examples, hints or any typical values stated herein and/or any information regarding the application of the product, Infineon Technologies hereby disclaims any and all warranties and liabilities of any kind, including without limitation warranties of non-infringement of intellectual property rights of any third party.

In addition, any information given in this document is subject to customer's compliance with its obligations stated in this document and any applicable legal requirements, norms and standards concerning customer's products and any use of the product of Infineon Technologies in customer's applications.

The data contained in this document is exclusively intended for technically trained staff. It is the responsibility of customer's technical departments to evaluate the suitability of the product for the intended application and the completeness of the product information given in this document with respect to such application. For further information on the product, technology delivery terms and conditions and prices please contact your nearest Infineon Technologies office (www.infineon.com).

#### WARNINGS

Due to technical requirements products may contain dangerous substances. For information or the types in question please contact your neares! Infineon Technologies office.

Except as otherwise explicitly approved by Infineon Technologies in a written document signed by authorized representatives of Infineor Technologies, Infineon Technologies' products may not be used in any applications where a failure of the product or any consequences of the use thereoic can reasonably be expected to result in persona injury.